SEMIS TRAINING

FINANCIAL PLANNING & WORKING CAPITAL MANAGEMENT

Dan Chirchir, CFA, CPA(K)

FINANCIAL PLANNING

2

OUTLINE >INTRODUCTION >FINANCIAL PLANNING PROCESS >FINANCIAL FORECASTING >COMPONENTS OF FINANCIAL PLANNING >STEPS IN FINANCIAL PLANNING

Financial Planning

Introduction

- Financial planning indicates a firms growth, performance of investments and requirements of funds during a given period of time, usually three to five years.
- It involves the preparation of projected or proforma financial statements, that is statement of financial position, statement of comprehensive income and cash flow statement.
- Financial planning and profit planning help a firm's financial manager to regulate flows of funds which is his primary concern.

Financial Planning Cont'

- Financial planning involves the questions of a firm's long-term growth and profitability and investment and financing decisions
- It focuses on aggressive capital expenditure programmes and debt equity mix rather than the individual projects and sources of finance. Financial planning also involves an interface between the corporate policy and financial planning and the trade off between financial policy variables.

Financial planning process.

The financial planning process involves the following facets;

- Evaluating the current condition of the firm.
- Analyzing the growth prospects and options
- Appraising the investment options to achieve the stated growth objective.
- Projecting the future growth and profitability.
- Estimating funds requirements and considering alternative financial options.
- Comparing and choosing from alternative growth plans and financing options.
- Inancing options.
 Measuring actual performance with the planned performance.

Financial forecasting

• Financing forecasting is an integral part of financial planning .

6

- It uses past data to estimate the future financial requirements.
- A financial planning model establishes the relationship between financial variables and targets, and facilitates the financial forecasting and planning process.
- A model makes it easy for the financial mangers to prepare financial forecasts. It makes financial forecasting automatic and saves the financial managers time and efforts performing a tedious activity.
- Financial planning models help in examining the consequences of alternative financial strategies.

Components of a financial planning model

Inputs

The model built with the firm's current financial statements and the future growth prospects. The firm's growth prospects depend on the market growth rate, firm's market share and intensity of competition.

Model

The model defines the relationship between financial variables and develops appropriate equations e.g. Relating net working capital and fixed assets investment to sales.

Output

Applying the model equations to the inputs to generate output in the form of projected or proforma financial statements. The output shows the investment and funds requirement given the sales growth objective and relationship between the financial variables.

Steps in financial planning

- Financial forecasting is the basis for financial planning. Forecasts are merely estimates based on the past data. Historical performance may not occur in the future. Planning means what the company would like to happen in future ,and includes necessary action plans to realizing the predetermined intentions.
- The following steps are involved in financial planning;
 Seed Enterprises Management Institute

Steps in financial planning Cont'

Past performance

Analysis of the firms past performance to ascertain the relationships between financial variables, and the firms financial strengths and weaknesses.

Operating characteristics

Analysis of the firms operating characteristicsproduct, market, competition, production, and marketing policies, control systems, operating risk etc to decide about its growth objective.

Corporate strategy and investment needs

Determining the firms investment needs and choices, given its growth objective and overall strategy.

Steps in financial planning Cont'

Cash flow from operations

 Forecasting the firms revenues and expenses and need for funds based on its investment and dividend policies.
 Financing alternatives

Analyzing financial alternatives within its financial policy and deciding the appropriate means of raising funds.

Consequences of financial plans

Analyzing the consequences of its financial plans for the long-term health and survival to the firm.

Consistency

Evaluating the consistency of financial policies with each other and with the corporate strategy.

Working Capital Management

OUTLINE >INTRODUCTION >CORE PRINCIPLES IN A NUTSHELL >BASIC CASH FLOW MANAGEMENT >CASH MANAGEMENT >INVENTORY MANAGEMENT >DEBTORS MANAGEMENT

12

Introduction

- Working capital, also known as "WC", is a financial metric which represents <u>operating liquidity</u> available to a business. Along with fixed assets such as plant and equipment, working capital is considered a part of operating capital.
- It is calculated as <u>current assets</u> minus <u>current liabilities</u>. If current assets are less than current liabilities, an entity has a working capital deficiency, also called a working capital deficit.
- Working Capital = Current Assets Current Liabilities

13)

- A company can be endowed with <u>assets</u> and <u>profitability</u> but short of <u>liquidity</u> if its assets cannot readily be converted into cash. Positive working capital is required to ensure that a firm is able to continue its operations and that it has sufficient funds to satisfy both maturing short-term debt and upcoming operational expenses.
- The management of working capital involves managing inventories, accounts receivable and payable and cash.
- Decisions relating to working capital and short term financing are referred to as working capital management. These involve managing the relationship between a firm's <u>short-term assets</u> and its <u>short-term liabilities</u>.
- The goal of working capital management is to ensure that the firm is able to continue its <u>operations</u> and that it has sufficient cash flow to satisfy both maturing short-term debt and upcoming operational expenses.

- By definition, working capital management entails short term decisions - generally, relating to the next one year period which is "reversible". These decisions are therefore not taken on the same basis as Capital Investment Decisions (NPV or related) rather they will be based on cash flows and / or profitability.
- One measure of cash flow is provided by the <u>cash conversion</u> <u>cycle</u> - the net number of days from the outlay of cash for <u>raw</u> <u>material</u> to receiving payment from the customer. As a management tool, this metric makes explicit the interrelatedness of decisions relating to inventories, accounts receivable and payable, and cash.
- Because this number effectively corresponds to the time that the firm's cash is tied up in operations and unavailable for other activities, management generally aims at a low net count.

- In this context, the most useful measure of profitability are:
- <u>Return on capital</u> (ROC). The result is shown as a percentage, determined by dividing relevant income for the 12 months by <u>capital employed</u>;
- Return on equity (ROE) shows this result for the firm's shareholders. Firm value is enhanced when, and if, the return on capital, which results from working capital management, exceeds the <u>cost of capital</u>, which results from capital investment decisions as above.
- ROC & ROE measures are therefore useful as a management tool, in that they link short-term policy with long-term decision making.

16

- Guided by the above criteria, management will use a combination of policies and techniques for the management of working capital.
- These policies aim at managing the <u>current assets</u> (generally <u>cash</u> and <u>cash equivalents</u>, <u>inventories</u> and <u>debtors</u>) and the short term financing, such that cash flows and returns are acceptable.

Seed Enterprises Management Institute University of Nairobi

Core Principles In a nutshell.....

Cash Management

 Identify the cash balance which allows for the business to meet day to day expenses, but reduces cash holding costs.

SERVIS UON Seed Enterprises Management Institute University of Nairobi

Core Principles In a nutshell.....

18

Inventory Management

- Identify the level of inventory which allows for uninterrupted production but reduces the investment in raw materials - and minimizes reordering costs - and hence increases cash flow;
- Supply chain management;
- ► Just In Time (JIT);
- Economic order quantity (EQQ); ises Management Institute
- Economic production quantity University of Nairobi

Core Principles In a nutshell....

Debtors Management

• Identify the appropriate <u>credit policy</u>, i.e. credit terms which will attract customers, such that any impact on cash flows and the cash conversion cycle will be offset by increased revenue and hence Return on Capital (or vice versa).

> Seed Enterprises Management Institute University of Nairobi

Core Principles In a nutshell....

Short term Financing

- Identify the appropriate source of financing, given the cash conversion cycle:
- The inventory is ideally financed by credit granted by the supplier;
- However, it may be necessary to utilize a bank loan (or overdraft), or to "convert debtors to cash" through "factoring".
 Seed Enterprises Management Institute

Basic Cash Flow Management Cont'

- Managing cash must take an equal stature with Net Income if not higher. In financial management, "cash is king" is a renown motto.
- So your first step in managing cash is to elevate the importance of cash.
- The basic process for managing cash is straightforward. Try to maintain an adequate level of cash to meet current obligations and invest idle cash into earning assets. Earning assets must have high liquidity; i.e. you must be able to convert investments back into cash quickly. Additionally, you want to protect your cash balance by paying obligations only as they come due.
- Managing cash also involves aggressive conversion of current assets into cash.

Basic Cash Flow Management Cont'

- Inventory levels must be converted into accounts receivables and accounts receivables must be converted into cash.
- Ratios should be used to monitor the conversion of cash, such as number of days in inventory and number of days in receivables.
- Cash balances are the end result from a combination of cycles: inventory, purchasing, receivables, payables, etc. The key is to properly manage these cycles for conversion into cash.

Basic Cash Flow Management Cont'

- Once conversion cycles are identified, cash forecasts can be prepared for managing cash. Weekly cash reports are used to monitor balances.
- Since everything ultimately passes through your cash account, a strong internal control system is required.
- This involves the separation of duties in handling cash, reconciling cash accounts, adequate support for cash disbursements, and other control procedures.
- The overall objective is to protect cash just like any other asset through a system of internal controls.

CASH MANAGEMENT

Motives for holding Cash

Transaction motive

- To meet day-to-day commitments the firm needs cash to make payments for purchases ,wages and salaries ,other operating expenses, taxes ,dividends etc.
- The need to hold cash would not arise if there were perfect synchronization between cash receipts and cash payments i.e. enough cash is received when the payment has to be made. But cash receipts and cash payments are not perfectly synchronized.
- Therefore transaction motive mainly refers to holding cash to meet anticipated payments whose timing is not perfectly matched with cash receipts.

Motives for holding Cash Cont'

26

Precautionary motive

- > Holding a balance of cash as future cash flows may be uncertain for any reason.
- It provides a cushion or buffer to withstand some unexpected emergency.
- The precautionary amount depends upon the predictability of cash flows. If cash flows can be predicted with accuracy, less cash will be maintained for an emergency.

Motives for holding Cash Cont

Speculative motive

- > Holding cash in order to be in a position to exploit profitable opportunities as and when they arise.
- For instance for investing in profit-making opportunities as and when they arise. The firm will hold cash, when it is expected that interest rates will rise and security prices will fall.

Seed Enterprises Management Institute University of Nairobi

Optimal Cash Balance

Another aspect of cash management is knowing the optimal cash balance.

28

- There are a number of methods that try to determine the magical cash balance, which should be targeted so that <u>costs</u> are minimized and yet adequate liquidity exists to ensure bills are paid on time (hopefully with something left over for emergency purposes).
- One of the first steps in managing the cash balance is measuring liquidity. There are numerous ways to measure this, including:
- Cash to total assets ratio;
- Current ratio (current assets divided by current liabilities);
- > Quick ratio (current assets less inventory, divided by current liabilities), and;
- The net liquid balance (cash plus marketable securities less shortterm notes payable, divided by total assets).

Optimal Cash Balance Cont.'

- The higher the number generated by the liquidity measure, the greater the liquidity and vice versa.
- There is a trade off, however, between liquidity and profitability that discourages firms from having excessive liquidity.

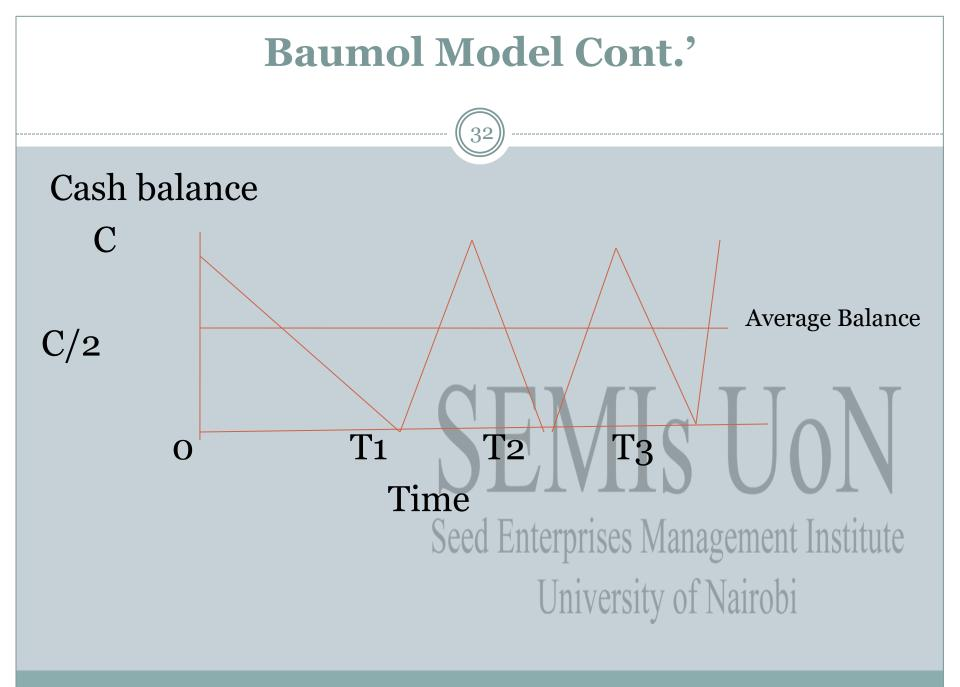
SEMISUON Seed Enterprises Management Institute University of Nairobi

Cash Management Models

- To help manage cash on a day-to-day basis in actual dollars and cents, there are a number of cash management models.
- These include the:
 Baumol Model,
 Miller-Orr Model, and
 Stone Model.
 Stone Model.
 Stone Model.
 Seed Enterprises Management Institute University of Nairobi

Baumol Model.

- The baumols model of cash management provides a formal approach for determining a firm's optimum cash balance under certainty. The firm attempts to minimize the sum of the cost of holding cash (inventory of cash) and the cost of converting marketable securities to cash.
- The model makes the following assumptions.
- > The firm is able to forecast its cash needs with certainty.
- The firm's cash payments occur uniformly over a period of time.
- The opportunity cost of holding cash is known and it does not change over time.
- The firm will incur the same transaction cost whenever it translates securities to cash.



Baumols model Cont.'

33

- Assuming that the firm sells securities and starts with cash balance of shs. C as the firm spends cash, its cash balance decreases steadily and reaches zero. The firm replenishes its cash balance to shs. C by selling marketable securities.
- This pattern continues over time. Since the cash balance decreases steadily, the average cash balance will be; C/2.

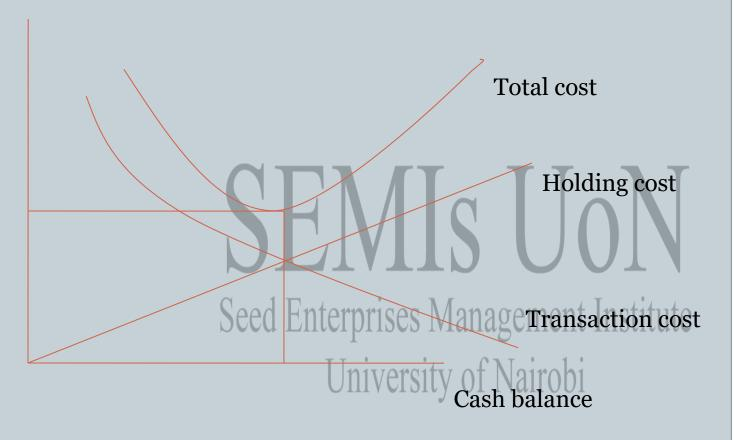
Seed Enterprises Management Institute University of Nairobi

Baumols model Cont.'

34

• Optimal Cash Balance

Cost



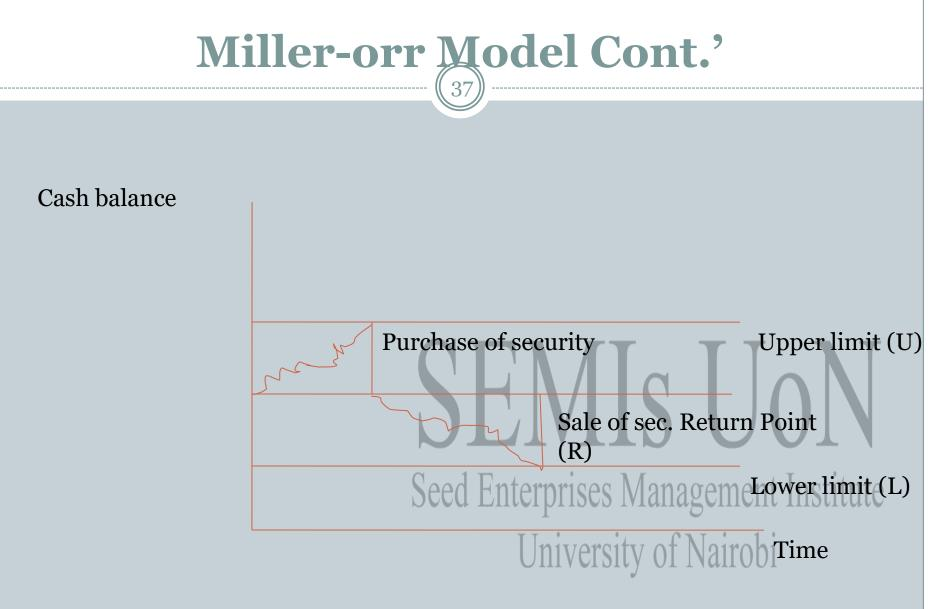
Baumols model Cont.'

- The firm incurs a holding cost for keeping the cash balance. It is an opportunity cost; that is the return foregone on the marketable securities Transaction cost is incurred whenever the firm converts its marketable securities to cash. Total cost comprise holding and transaction costs.
- Holding costs increase as demand for cash, C, increases. However, the transaction cost reduces because with increasing cash the number of transactions will decline.
- Therefore the optimal cash balance is obtained when the total cost is minimum.
- One shortcoming of this model is that it accommodates only a net cash outflow situation as opposed to both inflows and outflows. Also, the cash outflow is at a constant rate, with no variation.

ed Enterprises Management Institu

Miller-orr Model.

- The Miller-Orr Model rectifies some of the deficiencies of the Baumol Model by accommodating a fluctuating cash flow stream that can be either inflow or outflow. The Miller-Orr Model has an upper limit *U* and lower limit *L*
- When there is too much cash and U is reached, cash is taken out (to buy short-term securities to earn interest) such that the cash balance goes to a return (R) point. Otherwise, if there is too little cash and L is reached, cash is deposited (from the short-term investments) to replenish the balance to R.



Miller-Orr model

Miller-orr Model Cont.'

• *L* is determined by other means, for example, compensating balance requirement, minimum balance to avoid bank service charges on checking account, or zero.

The Miller-Orr Model - Target Cash Balance (Z)

$$Z = \sqrt[3]{\frac{3 \times TC \times V}{4 \times r}} + L$$

where: TC = transaction cost of buying or selling securities

- V = variance of daily cash flows
 - = daily return on short-term investments

L = minimum cash requirement

The Miller-Orr Model - Target Cash Balance (Z)

• Example: Suppose that short-term securities yield 5% per year and it costs the organization \$50 each time it buys or sells securities (TC). The daily variance of cash flows is \$1000 (V) and your bank requires \$1,000 minimum checking account balance (L).*

 $Z = \sqrt[3]{\frac{3 \times 50 \times 1000}{4 \times .05/360}} + \$1,000$ = \$3,000 + \$1,000 = \$4,000

The Miller-Orr Model - Upper Limit • The upper limit for the cash account (H) is determined by the equation: H = 3Z - 2Lwhere: Z = Target cash balanceL = Lower limit• In the previous example: H = 3 (\$4,000) - 2(\$1,000) = \$10,000Seed Enterprises Management Institute University of Nairobi

Stone Model

- The Stone Model is somewhat similar to the Miller-Orr Model insofar as it uses control limits. It incorporates, however, a look-ahead forecast of cash flows when an upper or lower limit is hit to take into account the possibility that the surplus or deficit of cash may naturally correct itself.
- If the upper control limit is reached, but is to be followed by cash outflow days that would bring the cash balance down to an acceptable level, then nothing is done.
- If instead the surplus cash would substantially remain that way, then cash is withdrawn to get the cash balance to a predetermined return point.
- Of course, if cash were in short supply and the lower control limit was reached, the opposite would apply. In this way the Stone Model takes into consideration the cash flow forecast.

Conclusion on the cash models

- The goals of these models are to ensure adequate amounts of cash on hand for bill payments, to minimize transaction costs in acquiring cash when deficiencies exist, and to dispose of cash when a surplus arises.
- These models assume some cash flow pattern as a given, leaving the task of cash collection, concentration, and disbursement to other methods. Seed Enterprises Management Institute University of Nairobi

Investing of surplus cash

Short-term investment decisions

- Consider:
- ≻ Return
- ≻ Liquidity
- > Default risk

Short term investment opportunities may include the following

- Treasury bills
- Commercial papers
- Certificates of deposits
- Inter-corporate deposits
- Money market mutual funds

INVENTORY MANAGEMENT

46,

Introduction

Nature of inventories

- Inventories are stock of the product a company is manufacturing for sale and components that make up the product.
- The various forms in which inventories exist in a manufacturing company are

Introduction Cont.'

- Production supply (raw materials) the initial inputs into the production process that are converted into finished product through the manufacturing process.
- Work- in-process process (semi-finished goods) items beyond the raw material stage but not yet at the completed product stage. They represent products that need more work before they become finished products for sale.
- Finished goods completed goods which are ready for sale.

University of Nairobi

Motives for holding inventories

There are three general motives for holding inventories

Transaction motive

Emphasizes the need to maintain inventories to facilitate smooth production and sales operations.

Precautionary motive

Necessitates holding of inventories to guard against the risk of unpredictable changes in demand and supply forces and other factors.

Speculative motive

Influences the decision to increase or reduce inventory levels to take advantage of price fluctuations.

Objectives of inventory management

In the context of inventory management ,the firm is faced with meeting two conflicting needs :

- > To maintain a large size of inventories of raw material and work in progress for efficient and smooth production and of finished goods for uninterrupted sales operations.
- To maintain a minimum investment in inventories to maximize profitability.

Note

Both excessive and inadequate inventories are not desirable. The objective of inventory management should be to determine and maintain optimum level of inventory investment.

Major dangers of over investment

- Unnecessary tie-up of the firm's funds and loss of profit. The excessive level of inventories consumes funds of the firm, which cannot be used for any other purpose, and, thus it involves an opportunity cost.
- Excessive carrying costs. The carrying costs, such as the costs of storage, handling, insurance, recording and inspection also increase in proportion to the volume of inventory.
- Risk of liquidity. Problems of liquidity may arise due to the fact that it may not be possible to dispose excess inventory in time and at full value.

Downside of under-investment in inventories

- Production hold-ups-Inadequate raw materials and work in progress inventories will result in frequent production interruptions.
- Failure to meet delivery commitments. If finished goods inventories are not sufficient to meet the demand for customers regularly, they may shift to competitors, which will amount to permanent loss to the firm.

University of Nairobi

Basic principles of inventory Mgt.

53

- A firm should, therefore, attempt to maintain an optimum level of inventory. For effective management of inventory, a firm should;
- Plan its production and estimate its raw materials requirement accordingly
- Not only consider production plans, but also other factors such as usage, supply delays etc in deciding upon the level of raw material inventory.
- Start control of inventories with the purchase of raw materials since after commitment to purchase has been made or raw material has been actually purchased, there can be very little control.

Basic principles of inventory Mgt.

- Decide about the level of finished goods inventory ,keeping in mind customers demand ,periods of peak demand ,costs of lost sales ,competitors polices etc
- Minimize cost of holding inventories, subject to production and sales plans
- Identify the most critical items of inventories and devote maximum attention in their control
- Achieve inventory control through concerted efforts by involving purchase, production marketing and finance executives.
- Develop a proper reporting system for inventory control. Slow moving inventories must be highlighted and immediate action initiated to redeem the situation.

University of Nairobi

Controlling Inventory

Inventory size

- Control of inventories starts with the purchase of raw materials and the quantity of raw material to be ordered and the timing of the purchase are critical for this.
- Ordering cots-include cots of requisition, placing of order, freight charges, receiving, inspecting and storing of goods, accounting administrative costs etc
- Most of these costs increase with the number of orders.
- Carrying costs or holding costs-are incurred to maintain inventories. They
 include costs of storing, handling insurance, deterioration in storage,
 administration etc
- Carrying costs vary with levels of inventory.
- A firm should order only a quantity of materials which minimizes the total of ordering and carrying costs.

University of Nairobi

Illustration.

ABC Company projects annual requirement of one item of material at 60,000 units. The purchase price per unit is kshs.55. Ordering cost per order is kshs.100 and carrying cost per unit is kshs.0.48.

Required

• How many units should the company order?

Solution

57

• Let us calculate total ordering and carrying costs for different numbers of orders, say, 1, 4, 5, 6, 12, 15, and 20

| No. of orders | 1 | 4 | 5 | 6 | 12 | 15 | 20 |
|-----------------------|--------|--------|--------|--------|-------|-------|-------|
| Order Size | 60,000 | 15,000 | 12,000 | 10,000 | 5,000 | 4,000 | 3,000 |
| Avg. Inventory | 30,000 | 7,500 | 6,000 | 5,000 | 2,500 | 2,000 | 1,500 |
| Carrying Costs | 14,400 | 3,600 | 2,880 | 2,400 | 1,200 | 960 | 720 |
| Ordering costs | 100 | 400 | 500 | 600 | 1,200 | 1,500 | 2,000 |
| Total Costs | 14,500 | 4,000 | 3,380 | 3,000 | 2,400 | 2,460 | 2,720 |

University of Nairobi

Solution, Cont.'

• The total costs are minimum when the company places orders in the lots of 5,000 each i.e 12 orders in a year.

58

 Average inventory is calculated as half of the inventory acquired in the beginning on the assumption that inventories will be evenly used up during the period.

Economic Order Quantity (EOQ)

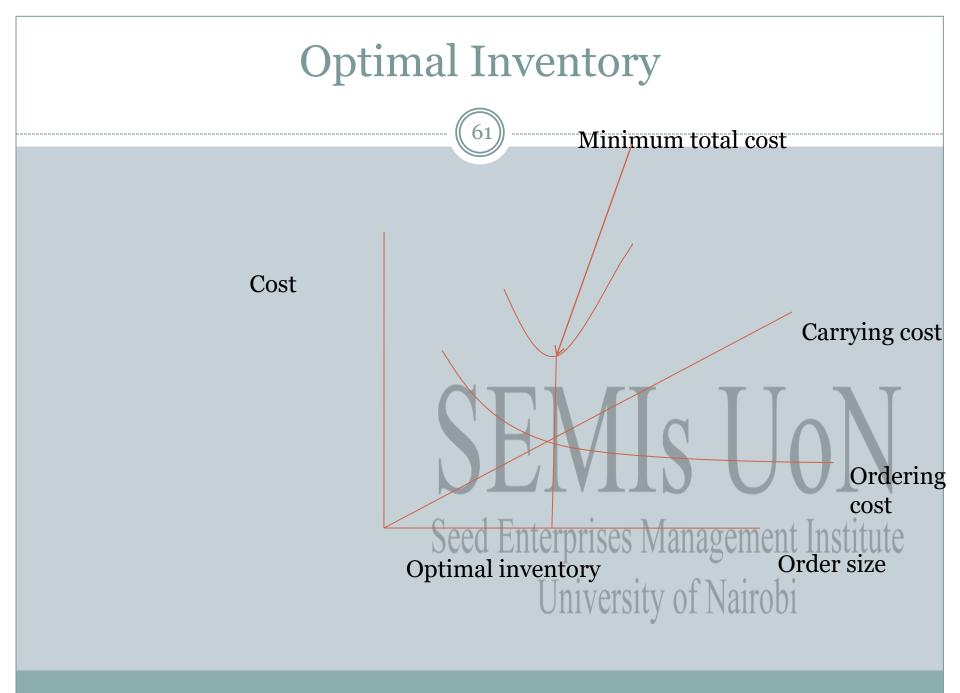
- EOQ: It is the order size at which total carrying and ordering costs are minimum.
- The economic order quantity can readily be calculated by using the following formula:
- EOQ= √ <u>2*A*O</u> SENSE UNIT
 Where;
 O-is the ordering cost
 A-total annual requirements and C-is the carrying cost.

EOQ: Illustration

• Suppose the estimated production requirement is 1200 units, ordering cost per order is kshs.37.5 and carrying cost per unit is shs.1.

• The economic order quantity will be:

EOQ= $\sqrt{2X1200X37.5}$ IS UON =300 units rprises Management Institute University of Nairobi



The Cost of Financing Inventories

62

- Inventory financing can be used where inventories are highly marketable and no threat of obsolescence exists. The inventory serves as collateral within the financing arrangement. Financing can occur up to 70% of inventory values provided that inventory prices are relatively stable. The costs of financing inventory can be very high; such as 6% over the prime lending rate.
- Three types of financing arrangements for inventory are available. They are floating liens, warehouse receipts, and trust receipts. Floating liens place a lien on the overall inventory stock. Warehouse receipts give the lender an interest in your inventory.
- And trust receipts represent a loan which is released as you sell your inventory.

Illustration

63

- You would like to finance kshs. 100,000 of your inventory. You need the funds for 3 months. You will use a warehouse receipt arrangement. This arrangement requires that you setup a separate area for the lender's inventory. You estimate an additional kshs. 2,000 in costs for storing and maintaining the inventory. The lender will advance you 80% at 16%.
- The cost of financing inventory is kshs. 5,200 as calculated below:
- > 0.16 x 0.80 x shs 100,000 x 3/12 = shs 3,200 + shs 2,000 or Sh. 5,200.

RECEIVABLES MANAGEMENT



Introduction

- In literature also referred to as credit management, management of debtors.
- Cash flow is greatly affected by the policies established by a company with regard to:
- > The choice of customers,
- > The way in which sales are made,
- > The sales invoicing system,
- The speedy correction of errors and resolution of disputes,
- > The means of settlement,
- > The monitoring of customer settlement performance,
- > The overdue accounts collection system. of Narobi

Why do firms grant credit?

Companies in practice feel the necessity of granting credit for several reasons;

66

Competition

Generally the degree of competition, the more the credit granted by a firm

Company's bargaining power

If a company has a higher bargaining power vis-à-vis its buyers, it may grant no or less credit.

Buyers requirements

In a number of business sectors buyers /dealers are not able to operate without extended credit Seed Enterprises Management Institute

Large buyers demand easy credit terms because of bulk purchases and higher bargaining power.

Why do firms grant credit? Cont.'

Relationship with dealers

Companies sometimes grant credit to dealers to build long-term relationships with them or to reward them for their loyalty.

Marketing tool

Credit is used as a marketing tool, particularly when a new product is launched or when a company wants to push its weak product.

Industry practice

Small companies have been found to be guided by industry practice norm more than the large companies.

Transit delays

This is a forced reason for the case of extended credit in the case of a number of firms. This is done to minimize delays.

University of Nairobi

Credit policy

68

 The term credit policy is used to refer to three decision variables

- Credit standards
- Credit terms
- Collection policy and procedures.
- The credit manager may administer the credit policy of the firm. It should however be appreciated that credit policy has important implications for the firms production, marketing, and finance functions. Therefore it is advisable that a committee that consists of the executives of production, marketing and finance departments formulates the firm's credit policy.

Credit policy Cont.'

69

- Under this, the financial or credit manager should ensure that the firms value of the share is maximized. He does by answering the following questions.
- What will be the change in sales when a decision variable is altered?
- > What will be the cost of altering the decision variable?
- How would the level of the receivable be affected by changing the decision variable?
- Seed Enterprises Management Institute How are expected rate of return and cost of funds related?

Credit standards.

- Credit standards are the criteria which a firm follows in selecting customers for credit extension.
- The firm may have tight credit standards, that is, it may sale mostly on cash basis, and may extend credit only to the most reliable and financially strong customers.
- Such standards will result in no bad debt losses, and; less cost of credit administration. But the firm may not be able to expand sales.
- The profit sacrificed on lost sales may be more than the costs saved by the firm.
- On the contrary if credit standards are loose the firm may have larger sales .but the firm will have to carry a larger receivable.

Credit analysis

Credit standards influence the quality of the firms customers .there are two aspects of the quality of the customers;

- The time taken by customers to repay credit obligation. The average collection period determines the speed of payments by customers. it measures the number of days credit sales remain outstanding.
- The default rate-can be measured in terms of bad debtlosses ratio. The proportion of uncollected receivable. Bad debts ratio indicates default risk.

Credit evaluation

Proper assessment of credit risks is an important element of credit management. It helps in establishing credit limits. In assessing credit risks, two types of errors occur;

- > Type I error- a good customer is classified as a poor credit risk
- ➤ Type II error –a bad customer is misclassified as a good credit risk.
- Both the errors are costly. Type I error leads to loss of profits on sales to good customers who are denied credit. Type II error results in bad debt losses on credit sales made to risky customers.
- While misclassification errors cannot be eliminated fully, the firm can mitigate their occurrence by doing proper credit evaluation, through:
- > Traditional credit analysis;
- Numerical credit scoring.

Traditional credit analysis

• The traditional approach to credit analysis calls for assessing the customer in terms of the "five Cs of credit"

• Character

The willingness of the customer to honor his obligations. It reflects integrity, a moral attribute that is considered very important by credit mangers.

• Capacity

The ability of the customer to meet his obligations from the operating cash flows.

• Capital

The financial reserves of the customer. if the customer has problems in meeting credit obligations from operating cash flow ,the focus shifts to its capital.

• Collateral

The security offered by the customer in the form of pledged assets

• Conditions-Macroeconomic environment

Seed Enterprises Management Institute University of Nairobi

The general economic conditions that affect the customer

- To get the information on the five Cs a firm may rely on the following;
- Financial statements

A searching analysis of the customers' financial statements can provide useful insights into the credit worthiness of the customer.

• Bank references

The banker of the prospective customer may be another source of information. To ensure a higher degree of candor, the customer's banker may be approached indirectly through the firm granting credit. Credit Reference Bureaus

The general economic conditions that affect the customer Cont.'

- Experience of the firm
- Consulting ones own experience is very important .if the firm had previous dealings with the customer, then it is worth asking; how prompt has the customer been in making payments?
- Prices and yields on securities
- For listed companies, valuable references can be derived from market data. Higher the price –earning s multiple and lower the yield on bonds, other things being equal, lower will be the credit risk.

Numerical credit scoring

The system involves the following steps

- Identify the factors relevant for credit evaluation
- Assign weights to these factors that reflect their relative importance
- Rate the customer on various factors ,using a suitable rating scale (usually a 5-point scale or a 7-point scale is used)
- For each factor ,multiply the factor rating with the factor weight to get the factor score
- Add all the factor scores to get the customer rating index
- Based on the rating index, classify the customer institute

Illustration

(77)

| Factor | Weight | <u>Rating</u> | | | | | Factor score |
|-------------------|--------|---------------------------------------|---|---|-------|--------|--------------|
| | | 5 | 4 | 3 | 2 | 1 | |
| Past payment | 0.30 | | X | | | | 1.2 |
| Net profit margin | 0.20 | | X | | | | 0.8 |
| Current ratio | 0.20 | | | Х | | | 0.6 |
| Debt-equity ratio | 0.10 | | Х | | | | 0.4 |
| Return on equity | 0.20 | Х | | | | | <u>1.0</u> |
| | | | S | E | Ratin | g inde | S UON |
| | | Seed Enterprises Management Institute | | | | | |
| | | University of Nairobi | | | | | |

Control of accounts receivable



- Methods used
- Days sales outstandingAgeing schedule

SERVIS UON Seed Enterprises Management Institute University of Nairobi

Day's sales outstanding

• The days sales outstanding (DSO) at a given time t, may be defined as the ratio of accounts receivable outstanding at that time to average daily sales figure during the preceding 30 days ,60 days, 90 days or some other relevant period.

• DSOt = <u>accounts receivable at time t</u>, SOON Average daily sales Seed Enterprises Management Institute University of Nairobi

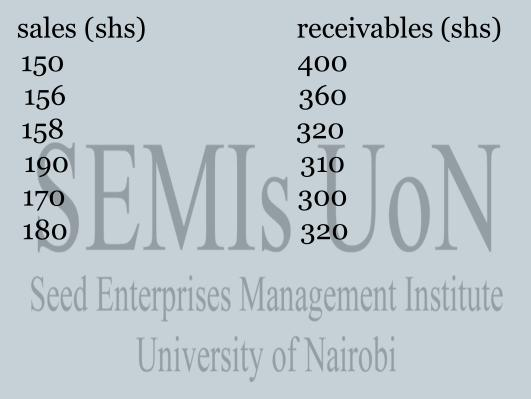
Illustration

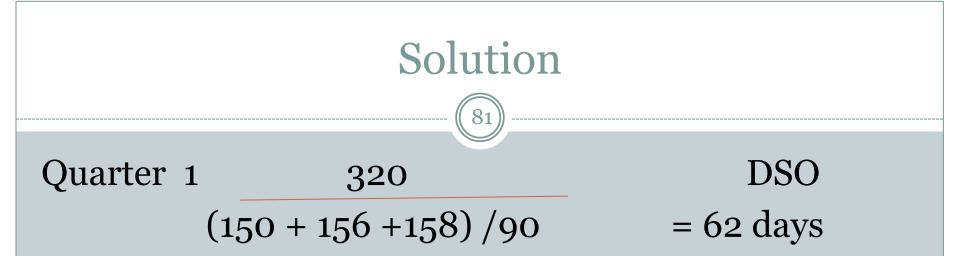
80

Consider the monthly sales and month-end accounts receivable for ABC Company for the two quarters of the year

Month January February March April May June

Required DSO for each quarter

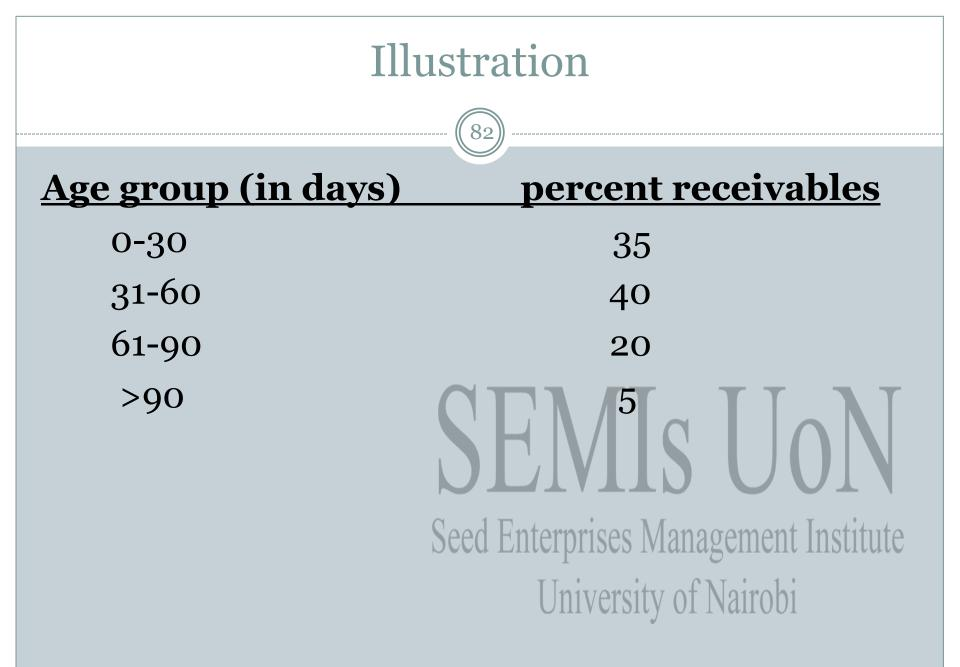




Ageing schedule

The ageing schedule classifies outstanding accounts receivables at a given point of time into different age brackets

Seed Enterprises Management Institute University of Nairobi



Policies of trade credit

83

When offering to sell on credit, the business must have policies concerning:

- Which customers should receive credit?
- How much credit should be offered,
- What length of credit it is prepared to offer,
- Whether discounts will be offered for prompt payment,
- What collection policies should be adopted,
- How the risk of non-payment can be reduced.

Policies of trade credit Cont.'

Phases of decision-making in management of receivables

Decision on offering trade credit

Initial phase of management of receivables (who to grant credit to, how much, for how long) –establishing credit policy containing general guidelines then used by various managers

Management and monitoring the receivables balance
 Phase containing methods, procedures, steps to ensure
 that amounts owing are collected as quickly as possible

Policies of trade credit Cont.'

Steps to ensure that amounts owing are collected as quickly as possible

- Publicize credit terms
- Issue invoices promptly
- Monitor outstanding debts
- Produce an ageing schedule of debtors
- Identify the pattern of receipts
- Answer queries quickly
- Deal with slow payers
- Reducing the risk of non-payment
- Advance payments,
- Seed Enterprises Management Institute Offset amounts owed against amounts due, University
- Requiring a third-party guarantee

Policies of trade credit Cont.'

- legal title of the goods is not passed to the customer until they are paid for,
- Insurance to cover the costs of any legal expenses incurred in recovering debt,
- Insurance against the risk of non-payment

Seed Enterprises Management Institute University of Nairobi

COST OF HIGH LEVEL WORKING CAPITAL • Debtors/receivables

- Ties cash in debtors-the firm may be forced to borrow to continue operating
- Credit/default risk
- □ High collection costs

• Cash

Opportunity cost of not investing excess cash
 Risk of fraud and theft
 University of Narobi

COST OF HIGH LEVEL WORKING CAPITAL

Inventory

- Unnecessary tie-up of the firm's funds and loss of profit. The excessive level of inventories consumes funds of the firm, which cannot be used for any other purpose, and, thus it involves an opportunity cost.
- Excessive carrying costs. The carrying costs, such as the costs of storage, handling, insurance, recording and inspection also increase in proportion to the volume of inventory.
- Risk of liquidity. Problems of liquidity may arise due to the fact that it may not be possible to dispose excess inventory in time and at full value.

Obsolescence risk

- **COST OF LOW LEVEL WORKING CAPITAL** • Debtors/Receivables
- □ Loss of customers hence reduced revenue
- □ Loss of competitiveness
- Cash
 Low liquidity
 Inability to deal with emergency cases
 University of Nairobi

COST OF LOW LEVEL WORKING CAPITAL

Inventory

- Production hold-ups-Inadequate raw materials and work in progress inventories will result in frequent production interruptions.
- Failure to meet delivery commitments. If finished goods inventories are not sufficient to meet the demand for customers regularly, they may shift to competitors, which will amount to permanent loss to the firm.



DAN CHIRCHIR, CFA SCHOOL OF BUSINESS UNIVERSITY OF NAIROBI

Email: dchirchir@uonbi.ac.ke