Gravity Separation

Seed Enterprige Sub-Yuan Shyment Institute


Scientist/Sr. Engineer/IT Management Seed Science Center Iowa State University, Ames, Iowa USA

192 Seed Science Center, email: yshyy@iastate.edu

Gravity Separation – Gravity Table

- Undesirable seed and contaminants are often so similar to the "good" seeds in size, shape, and surface textures that efficient separations cannot be achieved.
- Contaminating seeds or materials differing from the crop seed in *test weight* or *specific gravity* can be separated with a Gravity Separator/Table.







Oliver GT

Forsberg GT

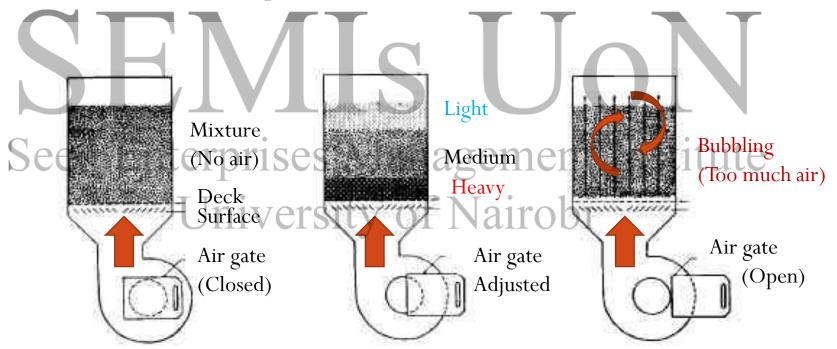
LMC GT

Gravity Separation - Fluidization



Gravity Separation – Principles

• *Fluidization* (Water vs Air?): Mixture is vertically stratified so that the heavier seeds are at the bottom and the lighter seeds are at the top.



Gravity Separation – Principles

- <u>Separation</u>: The light seeds are fluidized on a cushion of air and flow almost like a liquid, they flow toward the discharge end because of the downhill slope. And the heavier seeds move uphill with deck motion. С h а r g e
 - (c) Seed Science Center, ISU/Dr. Shyy/May 2012

Gravity Separation – Rules

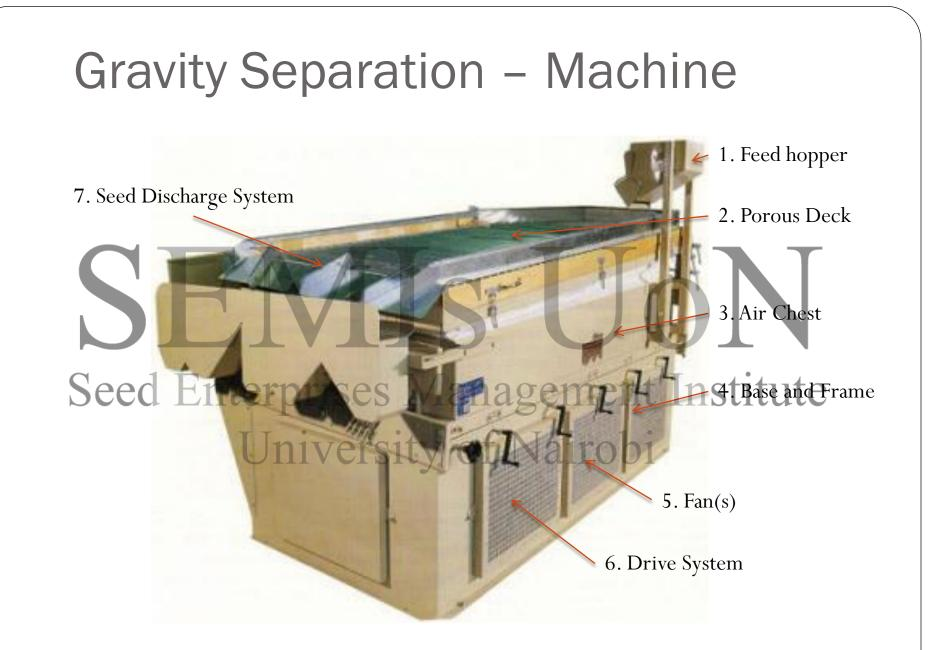
HEAVY

• Rule 1. Particles of the same size but differing slightly in specific gravities can be separated.

Rule 2. Particles of the same specific gravities but differing in the size will be graded according to the size of the particles. Seed Enterprises Management Institute

LIGHT

• Rule 3. Particles differing in specific gravities and also differing in size cannot be efficiently separated!



Gravity Separation – Parts

- 1. Feed Hopper: Seed flow from a surge bin to a feed hopper which meters a uniform stream of seed onto the corner of the deck opposite the discharge side. The feed hopper is adjustable for different feed rates.
- 2. Porous Deck: The deck is a lightweight removable and interchangeable frame which provides the surface on which seeds are separated. The deck is covered with a porous material such as cloth, wire screen, perforated sheet which allows air to pass through.

Gravity Separation – Parts

- Air Chest: It is an airtight, shallow, boxlike plenum chamber mounted inside the frame and beneath the deck. Air pressure built up in the air chest forces air up through the porous deck.
- 4. Base and Frame: The base section is bolted to a solid foundation to keep the machine from shaking (walking IC machine?) The frame provides structural support for all other parts of the machine

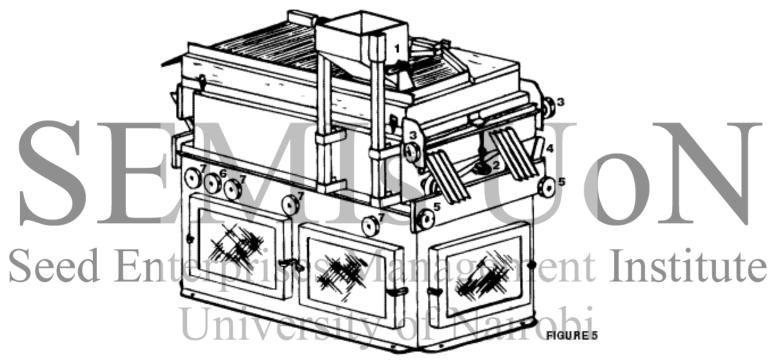


Gravity Separation – Parts

- 5. Fan(s): One or more fans pull air from outside the machine and force it into the air chest. Pressure and vacuum gravity separators operate on the same principle, but the fan is mounted _____(where?)
- 6. Drive System: The upper part of the air chest to which the deck is attached is mounted on rockers which allows it to rock back and forth with the deck. The speed of the motion can be upper controlled by a variable speed drive.
- 7. Discharge System: The banking rails hold the seeds on the deck until they reach the discharge end.



Gravity Separation – Controls



LEFT HAND MODEL

- 1. Feed Rate Control
- 2. End Raise Control
- 3. Clamping Knob, End Raise
- 4. Side Tilt Adjustment Handle

- 5. Side Tilt Clamping Knob
- 6. "More Speed" Control Knob
- 7. "More Air" control Knob

Gravity Separation – Adjustments SURGING HIGH SIDE SHIFT Loose Belts Poor Foundation Surging Feed Irregular Power Decrease Shake Increase Tilt Increase Air THIS IS CORRECT UNDERLOADED DECK **OVERLOAD DECK** Decrease End Raise Increase Feed Decrease Feed Increase End Raise Increase Air BLIND SPOTS LOW SIDE SHIFT Remove Deck Clean Thoroughly Check Air Filters Decrease Tilt Increase Shake Decrease Air

Gravity Separation – Adjustments

Same separation results can be achieved with different adjustments, it is an ART!

Rectangular, Multiple Fans

- Feed Rate
- Air Volume
- Eccentric Speed
- Deck Side Slope
- Deck End Slope

Trapezoidal, Adj. Pitch Posts

- Feed Rate
- Air Volume
- Eccentric Speed
- Deck Elevation
- Deck Run-off
- Variable Airflow Levels Ses Man Feed, End, and Cull Post Pitch
- Discharge Dividers



• Eccentric Displacement is also adjustable on a few machines, and is used to help compensate for seed size variations



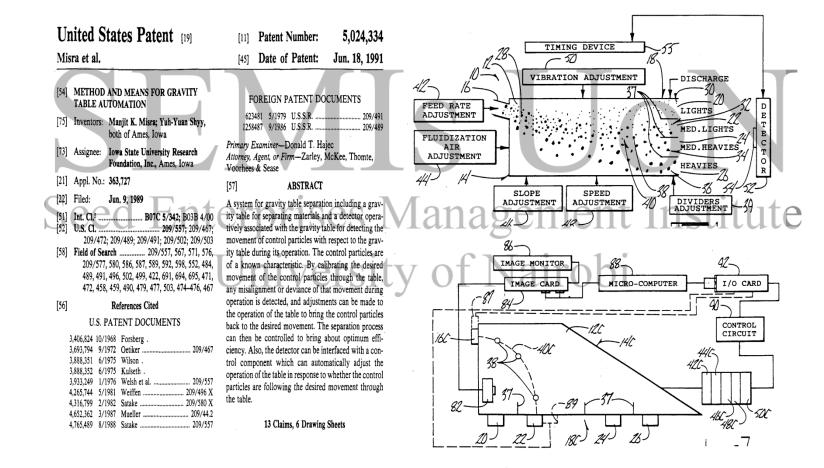


Gravity Separation – Deck Surface

- Deck surface is critical for traction needed to convey seed up deck slope
- Deck opening size must prevent plugging of deck openings
- Use Proper Mesh Size for Product
 - 8 or 10 Mesh large seeds
- Seci2 mesh soybean/wheat/lanagement inst

 - 16 mesh small grains
 30 mesh small seeds ity of Nair
 - Cloth deck very small seeds
- Urethane coatings for large seeds
 - **High Wear Applications**
 - Better Traction, Lower Shake Speed
- Riffle strips may be used for large seeds

Gravity Separation – Automation (Dr. Shyy's US Patent)



Gravity Separation – ISU Video

Seed Enterprises University Nairobi



SEM BURNESS SERVICES SEVEN

Seed Enterprises Management Institut







Oliver GT

Forsberg GT

LMC GT