SEED ENTERPRISE MANAGEMENT INSTITUTE (SEMIs) National Plant Protection Organizations (NPPOs) And Seed Quality Regulators Short Course 25th – 29th August 2014

Internal quality requirements for seed Scompanies UoN Seed Enterprises Management Institute University of Nairobi

Prof. James W. Muthomi Department of Plant Science and Crop Protection University of Nairobi


OBJECTIVES OF INTERNAL QUALITY CONTROL

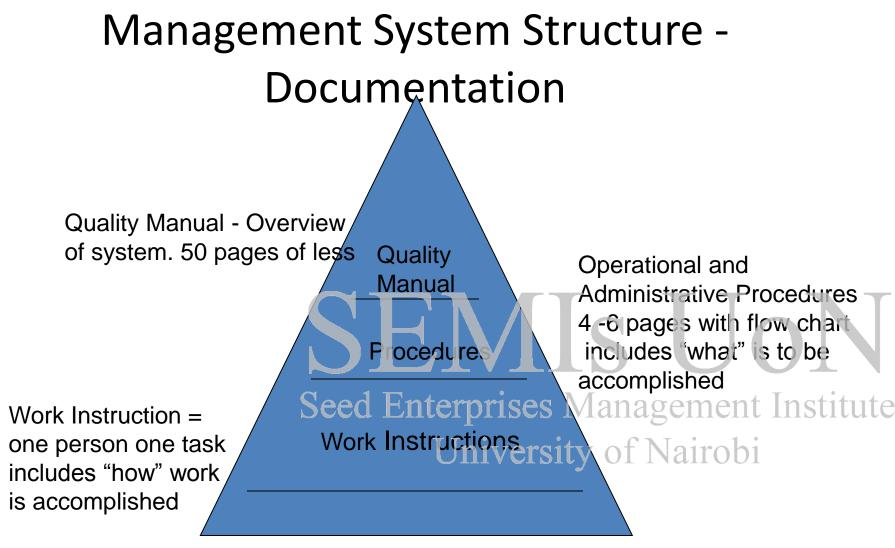
- Confirmation we have alignment with business objectives and customer expectations
- Audit/Measurement/Validation
- Managing cost and productivity
- Identification of process improvement opportunities
- Reduction in employee stress
 Management Institute
- Possible leveraging opportunities related to robi regulatory compliance.

What Is Process Management?

- Identification of critical business areas that must be defined, controlled and maintained.
- Critical business actions must be repeatable and measurable
- System design must allow for changing business needs
- Customer requirements must be identified and incorporated into the system.

Documentation in internal quality control

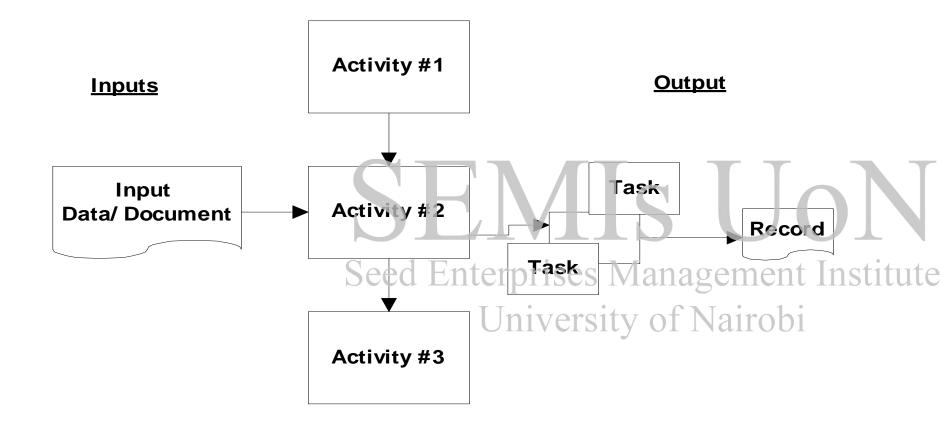




Records

Business Process

Procedure/ Activity



Inputs

- Specifications
- Data and/or documents
- Manuals
- Regulations/laws
- Policies and guidelines
- Output from a companiop process agement Institute University of Nairobi

Activity

- An action or activity or doing something
- A component of a larger process
- If activity is not initiated, the process will fail
- Typically, made up of several task involving several people

Work Instruction

- An action or activity
- Doing something
- A subcomponent of a procedure
- Typically, one task that involves one person

Work Instruction

- An action or activity
- Doing something
- A subcomponent of a procedure
- Typically, one task that involves one person

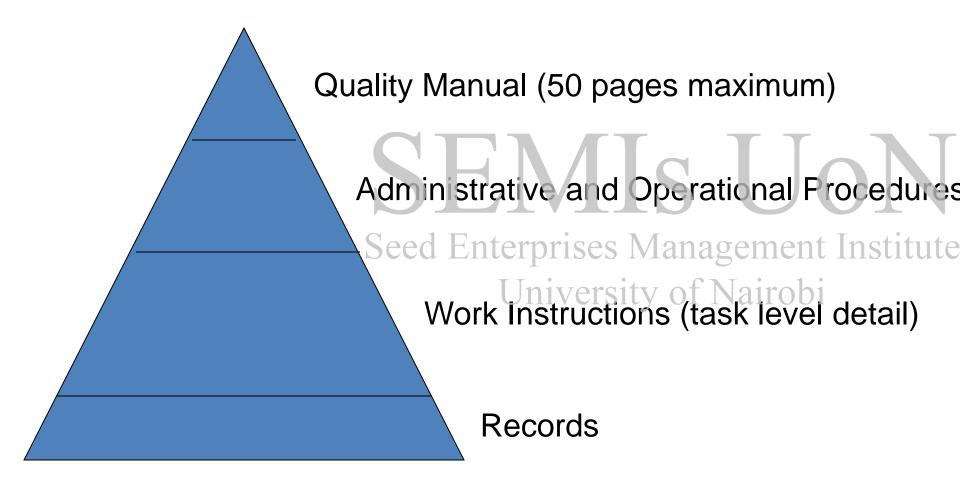
Outputs

- Confirmation that an activity has achieved a defined state of completeness
- Includes:
 - Records
 - Documents
 - Forms
 - Data

Key Points of Process Analysis

- Defined purpose and scope
- What is happening?
- Who is responsible for what?
- Who interfaces with whom?
- Timing and measurements Seed Enterprises Management Institute
- Viewed from a customer and supplier relationship


Documentation Structure System Documentation



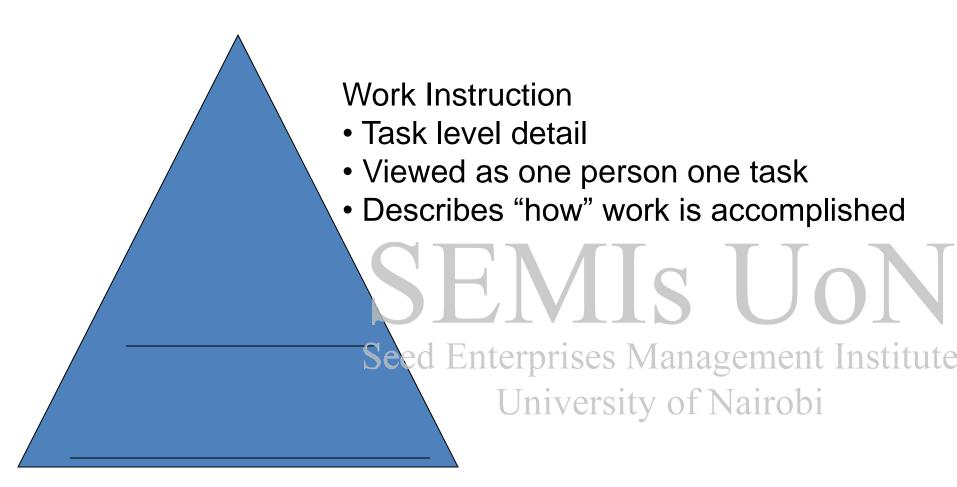
Quality Manual

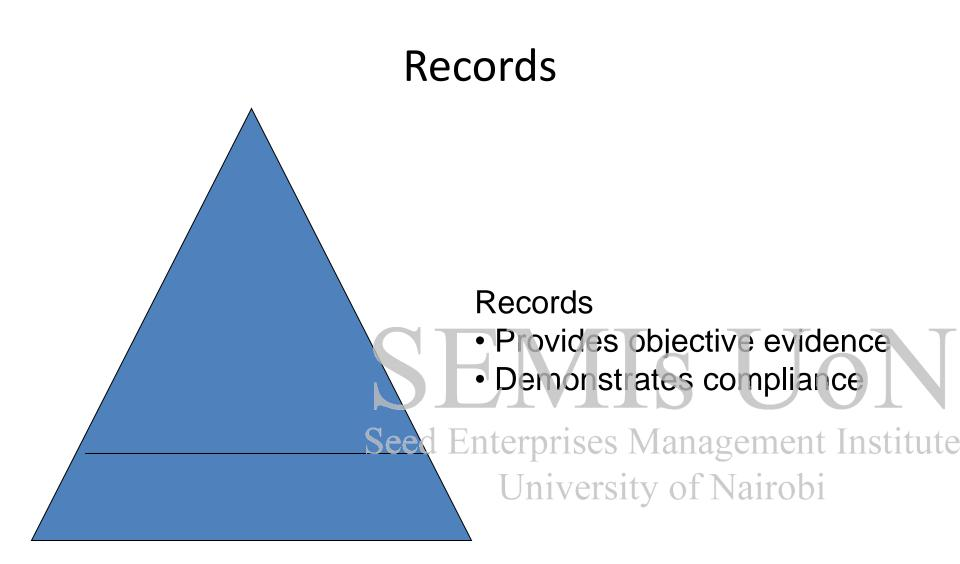
Overview of business operations including Quality Policy and reference to support documentation. Quality Manual views management system structure from an introductory point of view.

Procedures



Work Instruction





Development Quality Assurance System Documentation

- Obtain data on the actual state of the quality assurance system
- Plan the documentation system
- Collect and compile existing documentation and require additional documentation where necessary
- Review the documentation to ensure clarity, suitability and proper structureed Enterprises Management Institute
- Develop a distribution policy
- Incorporate pertinent changes

- Communicating the company's quality policy, procedures and requirements
- Describing the quality system
- Providing documented bases for auditing quality systems
- Providing continuity of the quality system and its requirements during changing circumstances
- Training personnel in the quality system requirements and methods of compliance niversity of Nairobi
- Presenting the quality system for external purposes, such as demonstrating compliance with respective accreditation standards

WHAT TO INCLUDE IN A QUALITY MANUAL

- Scope and field of application
- Table of contents
- Definitions and explanation of abbreviations
- Policy and quality objectives
- Description of the quality system and document control procedures
- Organization and management structure
- Staff and training
- Company premises
- Equipment and calibration
- Process management (work flows)
- Recording and archiving
- Quality control procedures

STANDARD OPERATING PROCEDURES (SOPS) & WORK INSTRUCTIONS

- SOPs serve the staff members as a practical working aid for daily use.
- They should be compiled in such a way that they can be used like a "cooking recipe".
- SOPs should be kept concise, exact to the point and represent the reality by using simple wording.
- Where necessary, SOPs may be supplemented by work instructions, describing single aspects even more detailed or giving examples

Why SOPs instead of referring to general regulations/ standards

- General regulations do not always describe the activities to be conducted sequentially.
- General regulations provide different options for a specific activity; in the SOP only the information relevant for the particular activity shall be available.
- A SOP shall clearly indicate which specific procedure/ method is to be used
 University of Nairobi

Types of SOPs

- System SOPs
- Technical SOPs

NOTE:

General policy and procedures already described in the stitute quality manual should not be mentioned again in the SOP to avoid redundancy and inconsistency.

System SOPs

- Document Control Procedure
- Training of new and experienced staff including recognition, training of new and experienced staff, procedure of warning, suspension etc
- Internal Audit Procedure
- Dealing with Customer Complaints
- Non conforming work and Corrective Action Procedure
- Preventive Action Procedurerprises Management Institute
- Purchasing of Services and Supplies ty of Nairobi
- Management Review Procedure
- Quality Control Procedure (Monitoring)
- Proficiency Testing Procedure

Technical SOPs

- Maintenance, repair, control or internal calibration for each item or group of equipment
- Storage and disposal of samples
- Control and disposal of chemicals
- Maintenance and description of seed collection(s) and how the verification of species is accomplished including a list of seeds Enterprises Management Institute
- Testing procedures (separate SOP for each type of test)

Other Quality Documents

- Include working instructions, forms & reports
- Working instructions give details on the standard procedure concerned.
- Working instructions or specimen forms may be directly attached to the respective SOP if applicable.
- Forms, checklists, reports related to a standardent Institute procedure should be provided where appropriate.

FLOW CHARTING

- Flow charts help to visualize a process and to represent the essential elements of a given procedure on a single page.
- A flow may be supplemented by explanatory notes or be itself the summary to a textual description.
- By general consensus a very limited number of symbols is used, which facilitates its generic application and makes it a tool that is easily understood

- Visual representation of each step in the process
- Graphically displays functional activity and provides a visual understanding of interrelated occurrences
- Provides an understanding of the entire process
- Modifications and disconnects can be identified
- Displays a clear relationship between customer and supplier
 University of Nairobi



Flowchart Symbols

Begin/End/Linkage

Activity/Process

Major Review Enterprises Management Institute Decision eed Enterprises Management Institute University of Nairobi

Data and/or Document

Basic Flowcharting Guidelines

- Start at the top of the page and end at the bottom
- As a general rule do not exceed 20 symbols per page
- Describe activities with same level of process complexity
- To much detail will defeat the purpose of a flowchart
- Do not develop flowcharts without input from everyone involved in the process
- Use active terms Seeb/Fround Prises Management Institute
 Schedule meeting
 University of Nairobi
 - Develop plan
 - Conduct audit