The Effect of Nutrition on Infant and Child Mortality a Critique.

By CHARO JOYCE ZALE

Post-Graduate Diploma in Population Studies Project Paper.

Population Studies and Research Institute, University of Nairobi



RESEARCH PROPOSAL: - THE EFFECT OF NUTRITION ON INFANT AND CHILD MORTALITY A CRITIQUE.

YEAR:- 1988

PRESENTED TO:- DR. TIMOTHY GATARA

POPULATION STUDIES AND RESEARCH INSTITUTE

UNIVERSITY OF NAIROBI.

DECLARATION

This is my own original work and has not been presented for a degree in any university.

Behave.

CHARO JOYCE ZALE

SUPERVISOR

This project has been submitted for examination with my approval as University Supervisor.

DR. TIMOTHY GATARA

POPULATION STUDIES AND RESEARCH INSTITUTE UNIVERSITY OF NAIROBI

	Page
Declaration	1
List of Abbreviations	V11
Acknowledgements	1117
Significance of the Study	IX
CHAPTER ONE	
Introduction	1
Statement of the Problem	2
Objectives	3
Rationals and Justification	4
Scope and Limitation	6
Literature Review	6
Incoretical Statement	9
Conceptual Hypothesis	1.1
Independent Variables	12
Operational Hypothesis	1.2
Analytical Methodology	13
Data Limitation	13
Discussion of Findings	1.3
Conclussion	1.3
CHAPTER TWO	
The Extent of Malautrition Problems in Kenya	14
Measurements of Nutritional Status	19
The Relationship between Anthropometric Indicators and Mortality	2 0
Stages in the Development of Protein Energy Malnutrition	21
Correlation between different Anthropometric	
Indicators	22
CHAPTER THRRE	
Reasons for Nutritional Problems in Kenya	2 7
Main Ingredients of Weaning Porridge by Province	29
Urbanization and Malautrition	32
Education Levels and Mainutrition	5.6
Mothers age and Malnutrition	3.5

Contents	Page
CHAPTER FOUR	
Pactors Influencing the Development of Malnutrition	38
CHAPTER FIVE	
Conclusions and Recommendations for Improvement of Nutritional Status	42
Nutrition Education	42
Direct Measures for Nutritional Improvement	43
Food Fortfication	44
Supplement Foods & Feeding Programmes	44
Control of Infections	45

Control of Infections

LIST OF FIGURES

- PIGURE 1 Operation of the Five Groups of proximate determinants on the health dynamics of a population.
- FIGURE 2 Weights of male and fumale children compared with a weight for age standard.
- FIGURE 3 Relationship between Mortality rates and
 Nutrition status at District level.
- PIGURE 4 Distribution and levels of stunting.
- FIGURE 5 Main Ingredients of weaning Porridge by Provinces.
- FIGURE 6 Nutritional state of measles survivors and faralities compared with good nutrition and malnutrition weights.
- FICURE 7 Relationship between factors that affect nutritional intakes.

LIST OF TABLES

- TABLE 1 Rates of child wasting and mortality and child and adult malaria per 1000 population by Frovince.
- TABLE II Correlation between WA, NA, and WH
- TABLE III The relationship batween some socio-economic factors and the percentage of stunted children by districts.

LIST OF ABBREVIATIONS

c.B.S. - Contral Bureau of Statistics

I.R.S. - Intergrated Rural Survey

MAC Mid-Arm circumference

WA - Weight for Age

HA Height for Age

WH - Weight for Height

P.E.N. - Protein Energy Malnutrition

N - Number of Specimen

ACKNOWLEDGEMENTS

I am grateful to the Ford Foundation for the financial assistance that has enabled me to undertake a full time study for the post-graduate Diploma in Population Studies and Research Institute. I am also appreciating the co-operation and assistance given to me by the staff and students of Population Research Institute.

My greatest appreciation ought to go to my Supervisor.

Dr. Timothy Gatara, for his guidance, encouragement, appreciation and keen supervision throughout the study.

Hy acknowledgement will be incomplete if I do not honour Protessor H.W.O. Okoth Ogando, the Director of the Institute of Population Studies, for his outstanding leadership and moral support that he gave us during the study.

l am also grateful to Professor Nimrod Bwibo, Principal,
College of Hualth Science, for his interest, guidance and support
throughout the preparation of this project.

SIGNIFICANCE OF THE STUDY

It is expected that the results of the present analysis will be beneficial to the government for purposes of Economic and social planning. Uniformities and differences of mortality within a country reveal the distribution of other related factors. The critique has attempted to come up with a better understanding of the relationship between Nutrition and Infant and Child Mortality. Such an understanding would be useful in the making of concrete public policies geared towards the improvement of Nutrition and health status of the districts. Mortality one of the principal variables of demographic analysis, is a key measure of health and economic status. In particular, Infant and Child Mortality rates are one of the most common indices of Socio-Economic Development.

The nutritional status of a population in one way or another affects the levels of Infant and Child Mortality rates which in turn affect the population policy of a country or region concerned through contraceptive acceptance. The improvement of the nutritional status of the population therefore indirectly helps in the implementation of the population policy of Kenya.

CHAPTER ONE

INTRODUCTION AND STATEMENT, PROBLEM

From evidence that is available undernutrition and malnutrition are extramely sarious problems in the developing countries. Malnutrition is an especially important though often hidden cause of mortality among children. There is a high incidence of infectious diseases among young children in most developing countries, and the resultant high morbidity and mortality is largely due to lowered body resistance because of malnutrition.

A deterioration of nutritional status is reported from many countries. The existence of malnutrition on any scale should be cause for concern.

According to Sessional Paper Number of 4 of 1984, National Food Policy, the Government of Kenya hinges on two general objectives tirat, the production of sufficient food to ensure provision of adequate nutrition for her population, and secondly to produce enough food surplus to guarantee some food export, to earn foreign exchange and at the same time supplement family incomes at the household level.

The above objectives have been formulated as a result of escalating nutrition related problems such as lack of protein among infants and children and acute nutritional difficiencies especially in the semi-arid areas of the country, urban areas and in large farm areas which are heavily cash-cropped at the expense of food crops.

Kwashiorkor which is a Chanaian word meaning "A child displaced from its mother by a subsequent pregnancy" refers to severe forms of protein energy malnutrition whose principle

Malnutrition is a worldwide problem and it is estimated that $\frac{1}{2}$ a billion people in the underdeveloped countries are affected by malnutrition these are mostly children under 5 years of age and lactating women empecially if they come from underpriviled and poverty stricken sectors of the society. In Africa Nutritional deficiences contribute to 30-502 of all hospital deaths and rank. Second or third as a cause of death in children.

In rural Kenya it is estimated that nearly one third of the children under five years of age are suffering from mild to moderate protein energy malnutrition. Severe protein energy malnutrition on the other hand afflicts 2-5% of all children below five years. In a country where children under 5 years constitute 20% of the total population these figures represent a large number of children. There are many reasons why such a large number of the total population of children suffer from malnutrition. These include demographic, socio-economic and socio-cultural reasons which will be discussed later in this paper.

This project intends to study the relationship between Nutrition and Infant and Child Mortality levels.

Kenya's population growth currently presents a problem to its Socio-Economic development and nutrition, such as lack of

protein among Infants and children, acute nutritional dificiencies especially in the semi-arid areas of the country, urban areas and in large farms areas which are heavily cash cropped at the expense of food crops. In urban areas the high population growth mainly because of rural-urban migration, low levels of food production, low incomes and low levels of food intakes all result in poor standards of living and poor nutrition. In the face of heavy nutritional insult made complex by endemic diseases and parasitism, protein - energy malnutrition is widespread.

Recent studies of the effects of protein - energy malnutrition have shown that apart from high mortality in clinical cases,
those children who are severely malnourished early in life and
recover, may be so mentally affected that they never achieve
their mental optimum due to the nutritional insult on their
brains. The implications of the nutritional insult on the mental
capacity of those children who recover later from malnutrition
on the coming generations and the development of the Nation are
lesses of major concern.

OBJECTIVES

- The main objective of this study is to find out the relationship between nutritional status and the level of infant and child mortality. The study attempts to investigate whether or not differences in nutrition affect the levels of sortality in infants and children.
- To find out whether differences in nutrition affect infant and

RATIONALE AND JUSTIFICATION

Although the population explosion is a global phenomenon, the rate of pupulation growth varies from continent to continent, country to country, and region to region. In the developing countries mortality rate has significantly decreased especially infant mortality, without any change in the birth rate with the result that over the last two decades there has been a phenomenal increase in their populations. 80 percent of the annual increases in the human populations take place in the developing countries.

Protein - Energy Malnutrition (PEM) is the most widespread nutritional disease among children in all the developing countries of the world. It is not only an important cause of child mortality and morbidity but leads also to permanent impairement of physical and possibly of mental growth of those who survive.

Kenya's population has been increasing and this presents a problem to its Socio-Economic development which affects among other things the nutritional status of the country. Nutritional problems such as lack of protein among infants and children and acute nutritional difficiencies especially in the semi-arid areas of the country, in urban areas and in large farm areas which are heavily cash cropped at the expense of food crops are of great concern to the government.

In urban areas the high population growth mainly because of rural/urban migration, low levels of food production, low incomes and low food purchasing power and low levels of food intakes all result in poor standards of living and low nutritional status. In the face of heavy nutritional insult made complex by endemic diseases and parasitism, protein - energy multiuntition and other forms of malnutrition are widespread.

Savere protein - energy malnutrition and other forms of malnutrition usually require hospitalization involving the use of drugs and other resources and man-power. Severe dificiency of vitamin A may lead to permanent blindness and also affects physical growth and lack of resistance to infection.

Goitre due to lodine dificiency may lead to physical disfigurement and other pathological complications and impairement of intellectual development and performance.

Anaemia due to iron dificiency and sometimes folate and vitamin H₁₂ occur most often among prognant women and children of pre-achool age. Anaemia is associated with high morbidity and mortality at childbirth. In young children it is associated with poor growth and lack of resistance to infections.

chiefly by poor weight gain in pregnancy, anaemia and low serum albumin levels. It often impaires the nutritional status of the newborn in various ways including underweight, low iron reserves and vitamin A, and may cause increased maternal and infant mortality especially post-neonatal mortality, low resistance of infant to infactions and decreased production of milk by mothers.

In Kenya, the districts with the highest prevalences of malnutrition tend to be located in the western part of Kenya or bordering the Coast. Generally higher prevalences of malnutritum are associated with higher rates of mortality and mobidity and with a greater percentage of children with uneducated mothers. The level of education discrimates well between districts with higher and lower prevalences of malnutrition.

SCOPE AND LIMITATION

This project will be carried out at macro level. The study hopes to use secondary data collected by C.B.S. on its previous researches of this nature. The study also hopes to supplement this data with primary data from hospitals.

The time and the limited resources cannot allow for a more comprehensive study on this problem.

LITERATURE REVIEW

The earliest data on mortality in Kenya were estimated crudely from data that were collected for other than demographic purpose. The 1922 survey taken in the Kavirondo District indicated an init mortality of 418 per 1000. Epidemiological studies of mortality by cause of death have been limited by the availability of data and have been based mostly on hospital records. Grounds (1964a) analysed child mortality of children six years of age in government hospitals in Kenya, using 1962 death registers. He found that respiratory tract infactions was the leading cause of death followed by gastroenteritie. Malnutrition ranked third. One

problem with cause of death analysis is that only the primary cause is identified and important associated causes may be overlooked. Grounds (1964b) in a further study of childhood mortality designed a prospective study in 15 hospital beds in 1963 to measure the frequency with which malnutrition was a contributory cause of death. He found that among 243 deaths over a period of one month, 472 of the children who died were malnourished at the time of admission to the hospital.

Malnutrition was associated with 63 percent of the deaths due to gastroenteritis and 26 percent of the deaths due to respiratory infactions. It is important to point out at this juncture that it it not easy to separate malnutrition from other diseases, either malnutrition sets in first and as a result triggers off the other diseases or vice verse.

The UN Manual IX 1979 points out that the risks associated with fatal deaths, birth defects, infant mortality and nutritional depletion for women and children which can lead to an increased risk of infection and maternal mortality can be reduced through increase in nutritional education, especially to mothers and overall change of the standard of living of a population.

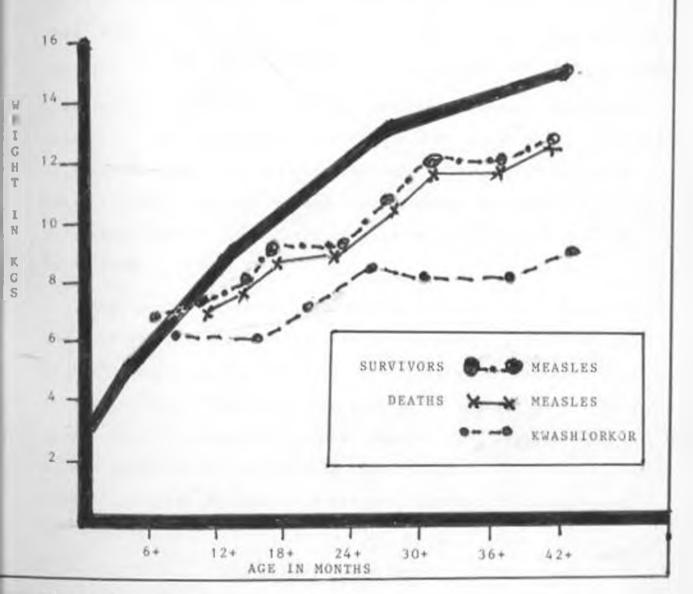
A few other studies on the relationship between anthropemetric indicators and infant and child mortality have been carried out in large numbers of children.

Sommer and Locwenstein (1975) carried out a study on the predictive power of the arm circumference to height for a period of 18 months in 8292 children from Bangladowh and found that there was a clear relationship between categories of arm circumference to height and mortality.

- 8 -

A study was carried out at Kenyatta National Hospital which compared the difference in outcome from measles among malnourished and well nourished children. This study showed that mortality was higher among the malnourished than well-nourished children as aboun by figure 6 below.

NUTRITIONAL STATE OF MEASLES SURVIVORS AND FATALITIES COMPARED WITH GOOD NUTRITION AND MALNUTRITION WEIGHTS.



Pigure 6

Source: - East African Medical Journal 48, 1978

- 9 -

In Kenya, studies have been carried out by C.B.S. in the Ministry of Finance and Planning on Nutrition levels. In February and March, 1977, 1979 and 1982, an anthropometric nutrition survey was inco-operated into the second Intergrated Rural Survey (IRS II). One to four year old children of rural small holders comprised the target population. The coverage was national but excluded arid northern regions and most pastoralists.

Height, weight and upper mid-arm circumference (MAC) were measured. Information was obtained on sex, birth order, duration of broastfeeding until complete weaning. The number of meals taken normally and the frequency of food consumption from major food groups. The first results were published by C.B.S. In September, 1977.

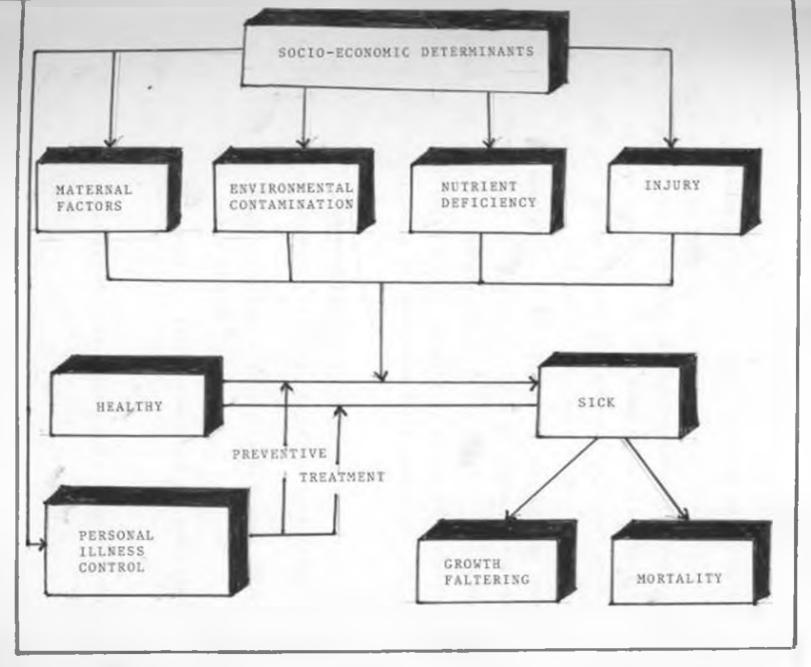
The second nutritional survey was conducted during the forth phase of the National intergrated sample survey (NISSP-IRS IV). It was launched in October, 1987 and wound up in January, 1979. It covered both rural and urban samples as opposed to the first survey which covered only a rural sample. The results of the second survey were published in 1980 by C.B.S. They found that there was a clear relationship between nutrient difficiency and child mortality.

THEORETICAL STATEMENT

The lavel of infant and child mortality are influenced by nutrition through background variables such as demographic sociocultural and socio-Economic.

2. Poor nutrition is likely to affect the level of child mortality

OPERAT Yd 0 2 22 0 \geq 75 1-0 OH CO = 19 0 10 76 4 [19] POPULAT O ROUP CO KOI He 70 ROXIMATE ETERMINANTS 0 THE



- 10 -

As can be seen from figure 1, mortality analysis is complex because death in the ultimate consequence of a cumulative series of biological insults rather than the outcome of a single biological event.

socio-Economic determinants like education of the mother, income, occupation, housing, all act together to affect nutritional intakes. Maternal factors, environmental contamination, the kind of diet taken and also the kind of injuries that the child might get, these factors all interact to sither produce a healthy child or a sick child. The kind of preventive medicine used and treatment given either traditional medicine or modern medicine all affect the health of the child which will either accumulate finally into the death of the child or into a healthy child. In this paper I will concentrate mainly on the affect of nutrient difficiency on infant and child mortality.

CONCEPTUAL PROPOSITIONS

- 1. The level of education is likely to affect nutritional intake.
- 2. Infant and child mortality is likely to be higher where puttitional intake is low.
- The age of the mother is likely to affect the nutritional intake.
- 4. The parity is likely to affect the levels of nutritional intake.
- 5. Ethinicity is likely to affect the levels of nutritional intake through cultural factors.
- 6. Urbanization L. likely to affect nutritional intake.

..../12

INDEPENDENT VARIABLES

In this study the independent variables are background variables that work through nutrition to affect the levels and nature of sutritional intakes.

These background variables are:-

- 1. Education of mother.
- 2. Ethinicity.
- 3. Age of the mother.
- 4. Parity.

OPERATIONAL PROPOSITIONS

- Maternal education is inversely related to infant and child mortality.
- Parity through nutrition is likely to affect infant and child mortality.
- The age of the mother is likely to affect infant and child mortality.
- 4. Ethinicity is likely to affect infant and child mortality

ANALYTICAL METHODOLOGY

Anthropometric measurements will be used.

DATA LIMITATION

Not very many surveys have been done on mortality in relation to Nutrition so the data is very limited and might not therefore apply nationwide. Another limitation is that when death occurs only the primary cause is recorded and this might give a bias to the results.

DISCUSSION OF FINDINGS

It is expected that the study will find a correlation between some socio-economic socio-cultural and demographic lactors that work as background variables through Nutrition to influence the level of infant and child mortality.

CONCLUSION

According to Sessional Paper Number 4 of 1984, the Government of Kenya hinges on two general objectives first the production of sufficient food to ensure provision of adequate Nutrition for her population. The Government recognizes the Nutrition problem in Kenya especially for infants and children. Once the Government can recognize the inhibiting factors to good nutrition then it is hoped that something will be done to alleviate the problem.

- 14 -

CHAPTER TWO

THE EXTENT OF MALNUTRITION PROBLEMS IN KENYA

There has been increased awareness since the 1970's that malnutrition as a health problem affects and is affected by all efforts to promote National Development. Economists and policy makers started to look afresh at the persistent and widespread global malnutrition problems. Conferences and seminars were held, the purpose of which was to stimulate nutritionists and development specialist to talk to each other and share information and search for ways to advance the National Development through improving the nutritional and health status of a nation's population.

An inadequate dist is unquestionably an important charactezistic of a poor standard of living but obviously not the only aspect of poverty.

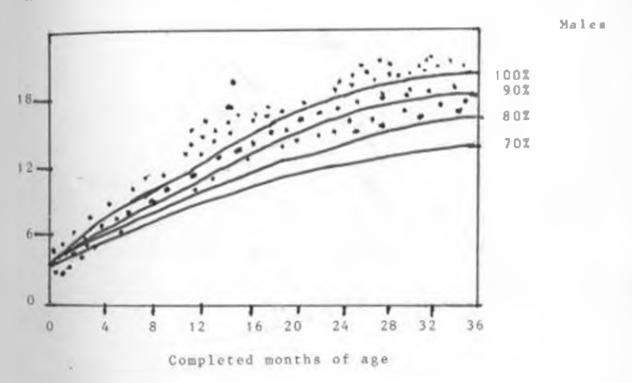
In most developing countries Kenya included, malnutrition is mostly a socio-sconomic problem. Poverty is pervasive in much of the third world and the capacity of families to purchase and or produce food is limited. Ignorance of the special needs of children and inappropriate cultural beliefs and practices often cause families to give their children diets that are less in quantity and quality than they could otherwise have provided.

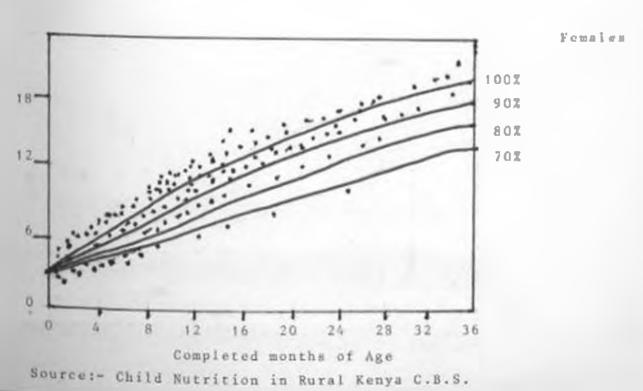
There is a general agreement that the small body size of children in developing countries is largely the result of poor diets and frequent infections.

In Kenya, Nutritional status of children is mainly measured through the pattern of growth the child takes. This is the simplest indicator of a child's overall health status. It is

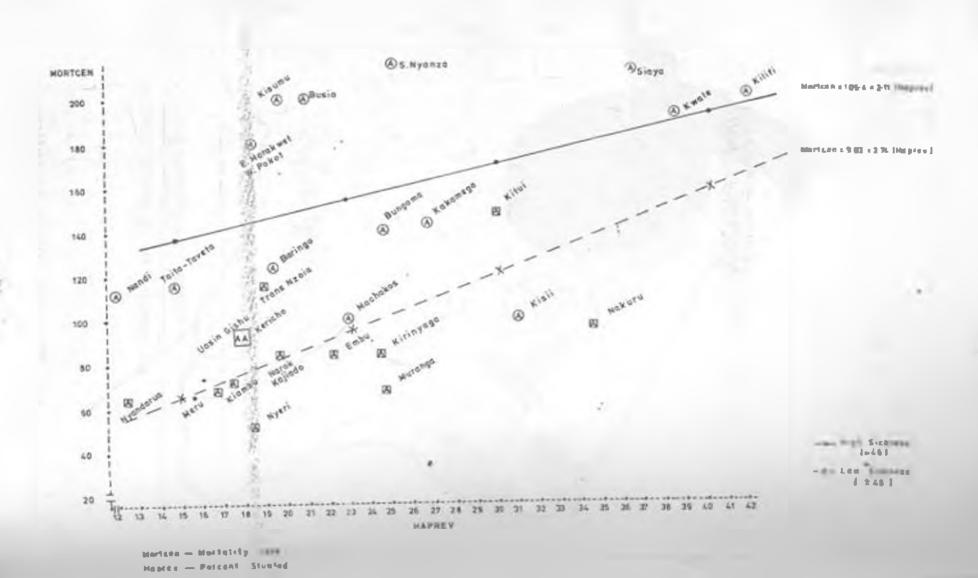
evaluated by comparing each child's weight for that age and sex to the reference Harvard standard. In a healthy population there is expected some variation so that there is an expected distribution above and below the standard as shown in figure 2.

Figure 2
WEIGHTS OF MALE AND FEMALE CHILDREN COMPARED WITH A WEIGHT FOR AGE STANDARD.

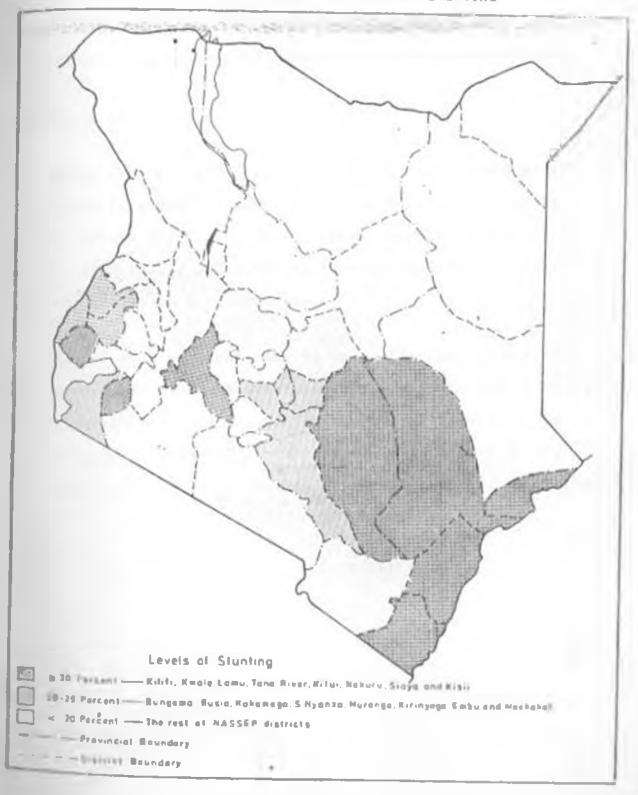




RELATIONS-IP BETWEEN MORTALITY RATES AND NUTRITION STATUS AT DISTRICT LEVEL



DISTRIBUTION AND LEVELS OF STUNTING



.../18

The districts with the highest prevalences of malnutrition tend to be located in the western part of Kenya or bordering the Coast. Generally higher prevalences of malnutrition by district are associated with higher rates of mortality and morbidity and with a greater percentage of children with uneducated mothers.

(see figure 3)

Coast province is seen to have the highest child mortality western province has the next highest prevalence of wasting and child mortality etc. This close correspondence emphasizes the mutually reinforcing interactions of malnutrition and other causes of mortality and morbidity.

Nyanza province ranks lowest in wasting and highest in child mortality. This departure from the pattern may be caused by other health hazards e.g. malaria, or by less access to health services. The incidence of malaria in Nyanza province for, example, is similar to that in the Coast and Western provinces.

RATES OF CHILD WASTING AND MORTALITY AND CHILD . ADULT MALARIA PER 1000 POPULATION BY PROVINCE

Province	Rural Wasting WH < 80 1-4 years 1977	Child mortality 1-5 years 1969	Reported malaria cases child + adult 3 of 1975
Coast	7 5	24	25
Western	5 3	22	69
Eastern	53	19	8
Rift Valley	47	16	1 2
Central	35	14	9
Nyanza	26	30	27

Table I

Source: - Child Nutrition in Rural Kenya.

As seen from table I shove, provincial child mortality figures ranked provinces in the same order as the percentages of wasted children with the exception of Nyanza province. The causes of malnutrition, morbidity and mortality are frequently reinforcing and interlocking.

MEASUREMENTS OF NUTRITIONAL STATUS

Nutritional status can be operationally defined in terms of mither "Inputs" or "Output" type of indicators. Input indicators are mainly measures of food and nutrient intaks, specific examples are home dist consumption and breastmilk ingestion. Nutrient intake though, even if perfectly measured cannot be equated with

Nutritional status. Nutritional status, can alternatively be defined in terms of output measures including clinical signs of malnutrition.

THE RELATIONSHIP BETWEEN ANTHROPOMETRIC INDICATORS AND MORTALITY

Children who are severely malnourished will have greatly increased mortality rates when compared with healthy children.

Children with mild and moderate malnutrition might also be expected to show mortality rates greater than those of healthy children.

Studies show that children with mild to moderate malnutrition show some impairement in immuno competence and that they also tend to have more severe infections than healthy children. Children with mild and moderate malnutrition are expected to have high rates of mortality than healthy children because they are more likely to develop severe malnutrition.

many adverse effects or outcomes, but not all are manifested at the same level of severity. In altuations of inadequate nutritional intake vital functions like circulation, respiration and maintenance of body temperature (basal metabolic needs) receive high priority in an organism's adjustment process through a variety of machanisms that include accelerated nutrient absorption and retention and increased mobilization of nutrient stores, the organism attempts to maintain the normal flow of nutrients to the cells and organs. If the cellular nutrient availability becomes affected, functional imparement becomes pronounced and clinical signs become apparent.

STAGES IN THE DEVELOPMENT OF PROTEIN-ENERGY MALNUTRITION

	Physical activity	Growth rates	Biochemical indicators	Body wasting	Clinical
Mild	+	+			
Muderate	**	**	4	+	
Savere	* * *	***	+++	***	714

Cross (+) indicates deviations from Normality.

Source: - Population & Development Review No. 10, 1984

As dietary intake becomes deficient children cope by slowing their rate of growth and by reducing physical activity, at this stage one might observe that gains in height, weight and other measures are less than normal. On the other hand biochemical indicators (e.g. serum albumin) are normal.

At moderate degrees of protein energy mainutrition activity and growth rates are affected to a greater degree and signs of wasting and perhaps some blochemical abnormalities become evident as well. At the final stage of severity all linear growth cases, physical activity is severely curtailed. Body wasting is marked and clinical signs e.g. hair, skip, codema atc are apparent.

Studies that have been done by different bodies show that there is a high correlation between WA, HA and WH.

Table 2:
Correllation between WA, IIA and WH

Between Varia- blea	CBS National Rival 12-48 months n=1327	Nedical Research Council Nyanza Province 1-48 months n=1366	Six health centres mostly in Machakos 7-6 months n=476
WA WH	0.6	0.69	0.69
HA WA	0.71	0.74	0.74
HA WH	-0.08	0.08	-0.03

Source: - Child Nutrition in Rural Kenya. C.B.S.

These correlations of WA, HA and WH as shown in table 2 are typical of values found internationally.

CORRELATION BETWEEN DIFFERENT ANTHROPOMETRIC INDICATORS

WE begins dropping as a child becomes malnourished. HA will begin to fall after sometime if the situation persists. A continually low WH or a series of drops and recoveries may predict a low HA in the future, but at any one point in time HA and WH are uncorrelated. WH may recover rapidly if intake or absorption is improved but HA responds slowly at best.

A child malnourished cometime in the past may still have a low UA. Weight itself may increase or decrease but height does not decrease as a result WII measures acute P.E.M. and HA measures chronic P.E.M. Their near zero correlation at one point In time implies that acute and chronic dimensions are instantaneously independent. WA is highly correlated with both the other ratios.

.../23

		Table	AX.								- 73			1
District	7 Stunted	Z Wasted	Mortality Census	Mortality Survey	Z Sick	Malaria I of cases	Z children with mothers with no education	7 without piped H ₂ 0	Z without sevage facilities	Persons/Sq km	Personaly/Arable	Child population 0-4 years x 1000	Number of children stunted x 1000	1
Tana River	42.	ν. -	206	5.7	6 4	N	G0 U7 00	74.7	64.9	10	70	D5 a	64	
Kta i e	300 , 5	4.9	190	19.4	43 4	23 . B	83.0	86.0	81.5	35	100	G.	20	I
Saya	36.6	6.3	12	20_4	61-1	32.6	Un Ur	98.1	36.	On	On .	00	30	
Nakuru	34.5	2.3	97	8 12	43_6	9.2	54_9	G0 1/1	16.3	74	58	101	tul en	
Fight	33.	5.0	101	9.5	57_7	20.9	51.6	0.66	17.4	395	395	0.8	ů.	
X 50	30.0	- 8	1 6 00	10.2	37 4	25.0	70.9	00.0	72 1	<u>-</u>	9	69 پ	C.	*
X 4 4 5 7 8 1	26.7	2.0	143	14.0	56 2	31.0	46.2	96.5	16.4	93	293	201	UI &	
S. Nyanza	25.3	1.5	216	16.	58 4	31.6	56.9	99.5	60.00	4	143	145	37	
Notabe E	24.0	4.2	6.8	7.3	42	11.3	28.1	16.2	2 . 00	262	310	127	ш	
98093	2	2.0	40	l'a	.0.	NO: 4	35.1	89.3	2 4 . 2	-	0.0	105	3	

	DIGET	2.4								414			
District	Z Stunted	7 Wasted	Mortality Census	Mortality Survey	7 Sick	Malaria I of cases	Z children with mothers with no education	Z without piped R ₂ O	7 without sewage facilities	Persons/Sq km	Parsonaly/Arable Sq km '	Child population 0-4 years x 1000	Number of children stunted x 1000
Nyesi	8	3.0	49	tu Na	64.9	16	13 4	78 44	0	CO CO	064	CS ~7	16
Kericho		3.0	9	7.2	28.	9	64	80 5	66	130	187	28	23
Uasin Gishu	17-00	2.4	92	9.9	2	9 .00	41.6	95.2	400	79	92	57	10
Kiambu	17.5	1.2	76	7.7	9 0 6	4 5	40	75.0	0	280	375	25	2.2
Meru	16_8	3,3	27 35	LI	41.0	15.7	43.9	4.84	1,41	8 4	24	160	27
Taits Taveta	1457	4	116	17:81	46.4	23+9	40.9	80-5	12.27	9	284	26	4
Nyandarua	12.4	2.0	64	5	25	1.7	35.1	B 2	2.0	9.0	00	44	0
Nand	12.1	3.3	011	9 . 8	48.	13.8	6_	79.6	53.1	601	128	8.5	7

** Number of children dying in the first 2 years of life/1000 based on 1979 census estimates by Mr. Kibet P.S.R.1. as presented by the child mortality in Kenya map Unicef Social Statistics programme.

* Calculated for each child as number of sibling died/number of children ever born to the mother (percent).

Source:- Percent malaria cases Minitry of Health information
Bullatin Kanya 1980.

Land Areas: - Kenya Population Census 1969 volume IV CBS.

Population figures - Kenya Population census 1979 volume ICBS

CHAPTER THREE

REASONS FOR NUTRITIONAL PROBLEMS IN KENYA

It is now recognized that the primary cause of PEM can be overcome only by significant changes in the Socio-Economic characteristics of the communities. A basic feature of the present situation is the extreme inequality in the distribution of food among different socio-sconomic groups. Thus inadequate diets that result from insufficient purchasing power are a common problem among the desperately poor in the slums of the major cities, even more widespread are diet deficiencies among the rural population where small farmure, tenants and landless 'sbourers are often unable to produce or buy sufficient food to meet their nutritional requirements. These problems are particularly pronounced in areas characterized by scarcity of arable land and also in regions where rainfall is erratic and only marginally adequate for farming in a normal year.

Most developing countries are faced with overwhelming problems of poverty with increasing numbers displaced from the land and unable to obtain adequate employment. These problems of poverty and unemployment, heavy pressure of population on land, low productivity of agriculture, uneven distribution of income and consumption, poor environmental sanitation, illiteracy and cultural deprivation are difficult to overcome because of resource constraint, industrial backwardness and a low level of modern science and technology.

There is a growing awareness that malnutrition is largely

factors often aggravated by glaring socio-economic inequalities.

Nutritional status as an outcome reflects the effects of all

the socio-economic determinants because its proximate determinants include not only diet and feeding habits but also the

factors that determine experience with infectious disease.

The determinants of overall child growth as measured by the proportion exceeding 90 percent of standard weight are sex of the child, housing, quality and maternal education. Sex operates through its social impact on diet and feeding practices, and on preventive and sickness care. Housing quality presumably operates through hygienic practices through multiple paths.

In a nutritional survey done by CBS in the Ministry of Pinance and Planning on the main ingredient of weaning in Kenya it was found that!

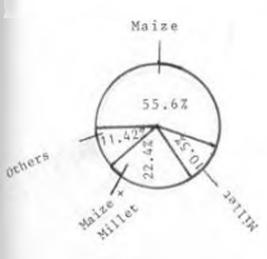
The main ingredient of the weaning porridge usually given to young children by province and urban or rural location, more than 1 of the children in rural areas and nearly 3 of urban children were given porridge the main ingredient of which was maize, maize mixed with millet was the next most popular main ingredient, followed by millet alone, cassave either alone or mixed with cureals was the main ingredient only in rural Nyanza.

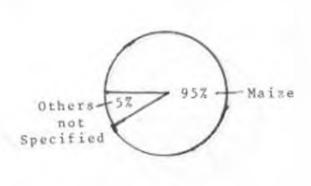
12.2% of the children in rural Western province 2.2% bananse were the main ingredient of 5.8% of children in rural Eastern province as seen from figure 5.

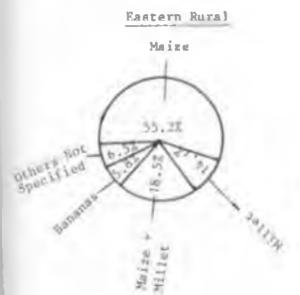
MAIN INGREDIENTS OF WEANING PORRIDGE BY PROVINCES

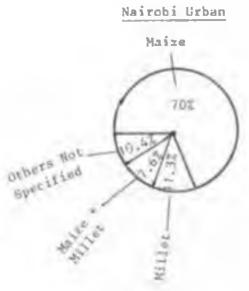
Central Rural

Coast Rural





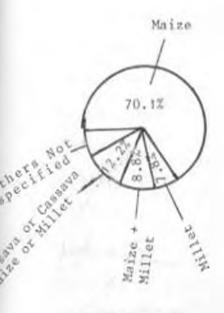


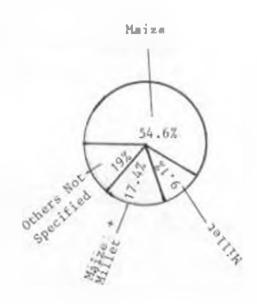


MAIN INGREDIENTS OF WEANING PORRIDGE BY PROVINCES

Nyanza Rural

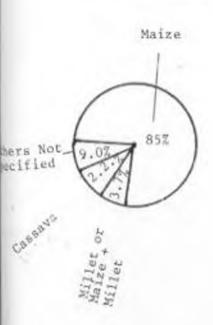
Rift Valley Rural





Western Rural

Coast Urban



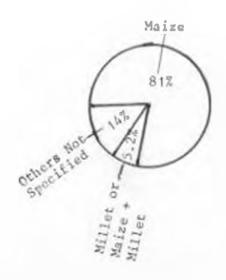


Figure 5

summer Vetricia furner 1979

As can be clearly seen from figure 5 the main ingredients for wearing porridge given to children in Kenya is mainly carbohydrate. In rural Coast province for example 95 percent of the porridge is maize. In Coast urban 81 percent of the porridge is maize. In Nyanza rural 70.1 percent is maize and in Western Kenya 85 percent is maize. These low nutrition weaning meals could be because of either poverty to purchase high nutrition diets or ignorance of the best weaning diets implying, low nutritional education.

Incidentally these are the same regions in Kenya with very high infant and child mortality, i.e. Coast 200 per 1000 live births, South Nyanza 220 per 1000 live births and Western province 212 per 1000 live births.

The association of low nutritional status for the living children with high mortality is striking. Children of low nutritional status below 90 percent of the standard appear to be at approximately double the risk of dying compared with other healthy children.

The relationship between nutritional status and child mortality is striking. At district level mortality is closely associated with nutrition where the sickness rates are average or below average but the relationship is less strong in areas of high morbidity i.e., South Nyanza, Busia and Kisumu districts. Areas with high prevalences of malnutrition overlap substantially with those where malaria is widespread.

Conditions of environmental sanitation are typically deficient and combined with limited access to preventive and curative health care result in high incidences and increased severity of infectious diseases. Problems that in turn adversely affect nutrient utilization.

In the past the attitudes of planners towards mainutrition and other aspects of human well being were much affected by the assumption that poverty and mainutrition were a necessary price to pay for rapid economic growth as well as simply a characteristic of low level of development.

Thus in order to accelerate development and hasten progress toward a situation where a country could afford to raise its consumption levels, present consumption was to be minimized in favour of investment. Nutritional improvement was seen largely in terms of specific nutritional programmes. It is not suprising that as with many programmes of social welfare they were regarded as unimportant.

URBANIZATION AND MALNUTRITION

In the urban areas the main reason for malnutrition is that a large proportion of the people migrating to the cities are ill-equiped in terms of paper qualifications, experience or skills for the very few jobs available in the cities. Consequently the majority of the in-migrants are not employed. Unemployed people represent a waste of potential labour force and live

of their urban hosts. As of now the old traditional customs of social rights and obligations by which communities or family units share food and other resources to offset hardship are breaking down so that there is neither social nor economic support for relatives without jobs or income.

The malthusian principle that the unemployed should have no claim or right to the smallest portion of food is the order of the day. This is why hunger and malnutrition have become widespread in many urban communities. It is well known that income is intimately linked with food intakes, while in the countryside peasant families produce or gather their own food and spend very little on food purchases, in the cities cash is very important and in-migrants to the cities are often faced with problems of having to pay for fuel, vegetables and fruits which they used to gather freely in the villages the quality and patterns of urban diets therefore depend assentially on the sarnings and purchasing power of the urban families.

Feeding habits in urban control contribute in no small way to incidences of malnutrition in Africa Kenya, included.

Many urban families do not take the normal three meals a day and infants and young children normally need to be fed 4 or more times daily.

In this connection one cannot but mention the deleterious infant and child care feeding practices in urban areas. Urbanization has jeopardized the natural equilibrium and traditional settings in African households.

The relationship between factors that affect nutritional intakes. (see figure 7 below)

The relationship between urban mothers and their infants and other pre-school children is very gloomy and deplorable partly because of the high cost of living in urban areas and the fact that urban mothers are hungry for material wealth and western luxury goods and the contemporary philosophy of sex equality for women to do what the men folks can do. Most urban women are now forced to work at long distances away from home leaving the care of their young children to iliterate maids and grandmothers who are ignorant of modern methods of child rearing. Increasing numbers of working mothers are no longer breast-feeding their babies for 1-12 years the normal African traditional practice. Instead there has been a tramendous increase in the utilization of bottle feeding techniques, unhygienic conditions coupled with over-dilution of weaning feeds have aggravated the incidence of infections and protein energy malnutrition.

EDUCATION LEVELS AND MALNUTRITION

Among infants and young children in urban settings, the
level of education discrimates well between districts with
higher and lower prevalences of malnutrition. Whether education
tracif is the important factor or whether it is reflecting other
aspects of socio-economic status can not be distinguished from
present data, as the education indicator correleted with the
indicators of access to savage and distance to water source.
Population density also appears to affect nutritional status.

The education of the mother is a very important variable influencing the quality of care the child receives from conception through the early years of life.

A strong inverse relationship between mothers' education and child mortality (Behm 1979, Caldwell 1979, Caldwell and McDonald 1981) mothers' education has been found to be important in its own right. Its major role relates to the skills and knowledge that a more educated woman may have about appropriate measures for prevention and treatment of diseases. It also reflects a change in her status in the family and community.

It is also known that short birth intervals contribute to higher child survival risks due to both biological disadvantages of maternal depletion (low birth weight) and child competition for care (mate 1983 WFS 1983).

and higher incomes. The higher the education, the higher the income. Income can be defined as the current flow of economic resources to the family. It indicates the family's capacity to purchase health through market inputs such as food medical services and household amenities. Education of the mother also affects the apportunity cost of time that the mother spends with . her children.

MOTHER'S ACE AND MALNUTRITION

Mother's Age at child birth is an important variable

7.66

influencing the quality of care the child gats.

Very young mothers (< 18 years) and very old mothers (> 40 years) exhibit different mortality risks than mothers in prime child bearing years. A young age reflects maternal immaturity while old age is associated with increased likelihood of birth defects. Age may also measure mother's experience with child care and may be related to the likelihood that the child is wanted.

Ethinicity is a variable that captures the influence of unobserved factors that vary among ethinic groups and affect the quality and quantity of the diet taken as well as the care given to children as far as health medicine etc. is concerned. Each Ethinic group has its own traditions and customs which are rooted in its values norms and beliefs and they affect the total behaviour of a people.

Among the districts with high prevalences of malnutrition there seems to be two groups which account for the majority of the high priority districts, high population density, high morbidity and poor education are consistently associated with malnutrition in some areas., i.e. the districts in the west and possibly parts of central province there is evidence that particularly in the western parts of Kenya the average size of landholdings already low has been decreasing. This land fragmentation may contribute to the high levels of malnutrition.

The second group of districts consists of areas such as

Kwale and Kitul where population density is relatively low, sicknose rates about average but education and other indicators are low e.g. water availability and sewage facilities.

Overall there are probable explanations for many of the districts rankings in terms of a number of affects, incidence of sicknesses notably malaria, educational levels population density and the associated land fragmentation and in the eastern province and parts of central province drought seems to play the major role.

Kilifi, Tana River and Lamu contribute the greatest number of malnourished children of any sampling atratum. The greatest number of children come from Kilifi district. The Kilifi, Tana River Lamu areas has a high rate of sickness at 64% associated with a high incidence of malaria and a very high proportion of unaducated mothers 86 percent. Kwale has a much lower population of pre-scholars but has an extremely high mortality rate a lower mobidity rate than Kilifi and an equally high proportion of uneducated mothers 83 percent. Problems in these districts may be related to low agricultural production in the arid coastal areas, a climate which tends to foster more disesses and low levels of scientific development, within the districts variations in the level and degree of development tend to influence infant and child mortality. Thus the effective control of mortality and morbidity among infants and young children in obviously a function of the levels of nutrition (Kibst).

.../38

CHAPTER FOUR

FACTORS INFLUENCING THE DEVELOPMENT OF MALNUTRITION

- Education of the parents (especially of the mother)
- Mother's occupation
- Mother's income
- Amount of money spent on food
- Weaning practices
- Place of permanent residence
- Ethinic group
- Low contraceptive use
- Age and sex of child
- Geographical area
- Food production (See figure 7)

Mortality is higher at the Coast, Kilifi district, Kwale,
Siaya and South Nyanza. This was associated with high calorie,
low protein, weaning diets aspecially maize and cassava portidge.

Infections may also have a role to play in these areas which have the highest rates of illnesses amongst children and these are well known malaria areas.

200

According to studies done, it has been found that, must mothers with malnourished children are between 20-27 years were found to have significantly lower formal education than mothers with well fed children.

Normally the mothers are either single or in polygamous unions or divorced or separated. They normally have no occupation and for those who have they are unskilled workers like cleaners and factory hands. As such these mothers would have lower incomes than mothers of well-nourished children. It follows then that these mothers would spend less money on food. It is well known that the high protein foods like eggs, meat, milk are normally very expensive, the foods bought by such a mother would therefore be those foods cheaper (normally carbohydrate foods). This would lead to lowered nutrient intake which automatically leads to malnutrition.

Bacause of the low standard of education these mothers have, they would therefore have low contraceptive use which leads to high parity and therefore low food production which leads to mainstriction.

Migration may also have a role in the setiology of malnutrition. In Kenyatta National Hospital many of the children
who had malnutrition had just recently arrived in Nairobi from
their rural homes. It is likely that women left alone in rural
homes with children to raise without economic support from their
husbands are unable to provide adequately for the children's
nutritional needs. Prolonged breast-feeding over one year

... [41

supplemented with low protein weaning diet of maily maize and cassava uji. Change in dietary pattern with exclusion of some high protein foods such as millet, sorghum and fish.

Increased sicknesses especially malaria split families with women and children left in rural homes while men are employed in urban areas.

As mentioned at the beginning low nutritional status gives rise to high mortality and therefore it is not a coincidence that the districts with more malnourished children are the same districts with very high infant and child mortality rates.

(see figure 1)

It is recommended therefore that the concurred authorities should give these regions first priority in planning of Nutritional activities to alleviate high mortality.

CHAPTER FIVE

CONCLUSIONS AND RECOMMENDATIONS FOR IMPROVEMENT OF NUTRITIONAL STATUS

From the findings it has been seen that the education of the parents especially that of the mother contributes alot to the kind of care given to the infant right from the time it is in its mother's womb and even later in its life.

Education opens up channels for improvement of nutritional intake by improving the family's income which is the key to better purchasing power especially in urban areas. This influences the amount of money spent on food, and has a direct effect on the weening practices used by the family or community in question.

The place of permanent residence either rural or urban is tied up with income. Normaly the higher income people live in better houses with better health facilities for example, piped water, electricity etc. which make good hygenic conditions possible and therefore better health.

Ethinicity is a variable which though hard to measure has a lot of influence on the feeding habits of a people. Kenya is a country that is made up of many ethinic groups, and each has its own values and beliefs about the kind of foods eaten and the kind of weaning methods practiced. In most cases the foods used for weaning practices depend on the foods grown locally and the mathods available for preparation. So it is clear that the geographical area influences the kinds of foods used for weaning. In the northern semi-arid areas for example, fresh fruits and vegetables are almost impossible to grow.

From figure 3 it can be seen that Coast province has the bighest number of stunted children 44 per 1000. The same region has the highest percentage of children with mothers with no education 85.87.

Low contraceptive use leads to high parity which in turn leads to less care given per child especially nutrition wise this obviously leads to high mortality. According to the demographic transition theory high mortality is tied up with high fertility because parents tend to "replace" the dead children thus, leading to high parity. This is a cyclic kind of situation.

In African societies the sex of the child is very important, the male sex being more prefered than the female sex, and this means a male child is normaly given better care than a female child. Therese therefore a strong correlation between the level of nutritional intake and mortality. A low nutritional status obviously accelerates the level of mortality. From the shove findings malnutrition affects all age groups but the major impact is on mothers and young children particularly in the most deprived populations.

should be concentrated on this age/sex groups in urban slums and in rural areas. Family planning programmes are commonly intergrated with mother and child care services under the same umbrella of family health. Several studies have shown that the nutritional status of children in a family is closely correlated with family size and that serious cases of malnutrition are commonly encountered among children of high parity. Similarly the nutritional status of mothers is greatly influenced by parity and intervals between successive births. These findings support the need for including family planning among

measures for improving nutritional status. It is also recognized that high mortality among young children is deterrant to acceptance of family planning measures.

NUTRITION EDUCATION

One aspect of nutrition planning that needs to be given more attention is the formulation of programmes to encourage a desirable distary pattern and to stimulate effective demand for appropriate food.

Nutrition education is carried out by several ministries, (Agriculture, Health, Education) and may also be a component of the programmes of non-governmental welfare agencies.

One priority area for nutrition education is the protection and promotion of breast-feeding. Early weaning without adequate supplements of high protein foods is the major cause of malnutrition in the infant.

Breast milk apart from providing the necessary nutrients that the body needs at a lower cost also contains antibodies against infection and most important it is not a vehicle for transmitting infectious diseases.

It is recommended that even though acceptable measures cannot be found to reduce the basic causes of malnutrition, the immediate condition of the malnourished can still be improved through health strategies, nutrition education and direct intervention programmes.

It is increasingly appreciated that simply increasing food supplies does not of itself solve the problem. More attempts to increase existing supplies by the amount by which the intakes of the malnourished are estimated to be in aggregate deficient may do little to raise the intakes of the malnourished.

DIRECT MEASURES FOR NUTRITIONAL IMPROVEMENT

Some of the direct intervention programmes, particularly those involving food aid are costly and make large demands on technical and administrative manpower. The programmes should not work in isolation. They should be co-operative efforts of all relevant services available in the community, i.e., health services, agricultural extension, community development schools etc. Since particularly in regard to nutrition the skills and responsibilities are complimentary it is also emphasized that the success of such programmes will depend very much on the extent of community involvement in establishing priorities and encouraging participation.

FOOD FORT1FICATION

Where there is a widespread deficiency of one essential nutrient or a narrow group of such nutrients, legislated fortification of a food or water may be an effective measure. Programmes of demonstrated effectiveness are fluoridation of water as a preventive of dental caries and indication of salt in regions where goitre is endamic. Food fortification with vitamin A is also promising. These programmes should not be

viewed as cheap substitutes for required basic improvement of the food intakes of people but rather as socillary measures dusigned to alleviate as specially as possible conditions that often cut across social and sconomic strata.

SUPPLEMENT FOODS AND FERDING PROCRAMMES

Supplementary feeding programmes are a direct measure for providing the most deprived population groups with the additional food that they need to satisfy their minimum requirements and which they could not obtain otherwise. These programmes do not however correct the underlying problems and may even favour their perpetuation by relieving the sense of urgency and thus diverting attention from the need to implement more fundamental measures, because of this and because great expenditure is involved for officient management and supervision.

These programmes should be limited to population groups in which need, is documented and effectiveness is reasonably assured.

The foods to be used in supplementary feeding programmes in addition to meeting nutritional and management criteria should be considered in the context of the overall food and nutrition situation of the country of region.

CONTROL OF INFECTIONS

Infectious diseases are an important conditioning factor of moderate forms of malnutrition but even more importantly they

precipitate severe forms of malnutrition for example, diarrhocal diseases and communicable diseases,

Intestinal parasites often cause greater and more rapid nutrient loses that can be compensated by food intake. The magnitude and relative importance of the disease — induced nutrition problems such as failure to eat withholding of solid foods, poor digestion and malabsorption are topics requiring further study, but the sum of the effects is an additional drain upon a body whose ntritional reserves are already low on account of inadequate food intake the outcome is severe malnutrition.

The effect of health programmes simed at preventing the nutritional wastage from communicable and parasitic diseases is usually far more enduring and less coatly then more direct nutrition interventions. It is recommended therefore that further research should be done in this area for a better understanding between factors that affect nutritional intake and the level of mortality. Priority should be given to areas that are hard hit by this problem.

BIBLIOGRAPHY

S. His

W. Henry Mosley and Lincolin L. Chen Editors - Child Survival Strategies for

Research Population and Development

Review Vol. 10, 1984

Kibet M.K.I.

- Differential mortality in Kenya MSC.

Thesis 1981 Population Research

Institute University of Nairobi.

Mott Frank L.

- Infant mortality in Kenya Evidence from Kenya Fertility Survey.

M. Bohdal, W.K. Simmons and - Nutrition Survey and campaign against
N.E. Gibbs malnutrition in Kenya 1964-1968.

Schan L. Manocha

- Nutrition and our overpopulated planet.

PAO/WHO
Expert Committee on
Nutrition

 Food and Nutrition strategies in National Development.

C.B.S. Ministry of Economic Planning and Community Affairs 1977

- Child Nutrition in Rural Kenya-

Winikoff J.

- Nutrition and National Policy.

- 49

Ministry of Economic

Planning and Development

Ministry of Economic - Sessional Paper No. 4 of 1984

World Bank

- Population Education source book for sub saharan Africa.

Central Bureau of Statistics

- Kenya Population Census 1979