UNIVERSITY OF NAIROBI

DEPARTMENT OF SOCIOLOGY AND SOCIAL WORK

FACTORS CONTRIBUTING TO CRIME AMONG MALE URBAN YOUTH: A CASE OF PUMWANI-MAJENGO WARD, NAIROBI KENYA.

BY

SAMMY KYAMANA

C50/64763/2010

A RESEARCH PROJECT REPORT SUBMITTED FOR EXAMINATION IN
PARTIAL FULFILLMENT OF THE REQUIREMENTS FOR THE DEGREE OF
MASTER OF ARTS (RURAL SOCIOLOGY AND COMMUNITY
DEVELOPMENT) OF THE UNIVERSITY OF NAIROBI

DECLARATION DECLARATION BY STUDENT

I declare that this research report is my other degree of this or any other University	y original work and has not been submitted for any ersity.
Signature	Date:
SAMMY KYAMANA	
C50/64763/2010	
This research report has been submitte	ed for examination with my approval as the
University Supervisor.	
Signature	Date:
PROF E. MBURUGU	

DEPARTMENT OF SOCIOLOGY AND SOCIAL WORK

UNIVERSITY OF NAIROBI

DEDICATION

I dedicate this project to my lovely wife Anne Jolliness and the people of Pumwani Majengo where I have lived and worked for many years.

ACKNOWLEDGEMENTS

I would like to express my special gratitude to my supervisor, Prof. E. Mburugu as well as the chairman of the department of sociology and social work, Dr. Ocharo, who gave me the golden opportunity to do this project. The process of writing and preparing this research project gave me new insight into different research methods and concepts.

I am making this project not only to be awarded marks but also to increase my knowledge in research. Thanks to all those who helped me.

TABLE OF CONTENTS

DECLARAT	ION		•••••	•••••	i
DEDICATIO	N	•••••	•••••	•••••	ii
ACKNOWLI	EDGEME	NTS	•••••	•••••	iii
TABLE OF (CONTENT	'S	•••••	•••••	iv
LIST OF FIG	URES	•••••	•••••	••••••	vi
LIST OF TA	BLES	•••••	•••••	••••••	viii
ABSTRACT.	•••••	•••••	•••••	•••••	X
CHAPTER O	NE: INT	RODUCTION	•••••	•••••	1
1.0 Backgro	und to the	Study	•••••		1
1.1 Stateme	nt of the Pr	oblem	•••••		4
1.3 Research	n Objective	es			5
1.3.1 Mai	n Objective	e			5
1.3.2 Spec	cific Object	tives			5
1.4 Research	n Questions	S	•••••		6
1.5 Justifica	tion for the	Study	•••••		6
1.6 Scope an	nd Limitati	on of the Study	•••••		6
1.7 Definition	on of signif	icant terms	•••••		7
CHAPTER	TWO:	LITERATURE	REVIEW	AND	THEORITICAL
FRAMEWOI	RK	•••••	•••••	••••••	8
2.0 Introduc	tion		•••••		8
2.1 Literatur	re Review.		•••••		8
2.1.1 Typ	es and forn	ns of urban youth cri	me		8
2.1.2 Fact	ors influen	cing youth involvem	ent in crime		12
2.1.3 App	roaches an	d Strategies Adopted	l to Reduce Yo	uth Crime	e 14
2.2 Theoreti	cal Framev	vork			16
2.2.1 Ano	mie Theor	y			16
2.2.2 Con	flict and M	arxist Theories			18
2.2.3 Gen	eral Strain	Theory (GST)			19

2.3 Conceptual Framework	20
CHAPTER THREE: RESEARCH METHODOLOGY	22
3.0 Introduction	22
3.1 Site Description	22
3.2 Units of Analysis and Units of Observation	22
3.3 Target Population	23
3.4 Sample size and Sampling Procedure	23
3.5 Methods of Data Collection	23
3.5.1 Collection of Quantitative Data	24
3.5.2 Collection of Qualitative Data	24
3.6 Ethical Considerations	25
3.7 Data Analysis	25
CHAPTER FOUR: DATA ANALYSIS PRESENTATION	AND
INTERPRETATION	26
4.1 Introduction	26
4.2 Demographic Information	26
4.2.1 Gender	26
4.2.2 Age	27
4.2.3 Education	27
4.2.4 Household size	28
4.2.5 Employment	29
4.2.7 Duration lived in Pumwani-Majengo	30
4.3 Types and Forms of Criminal Activities Youth Engage In	31
4.3.1 Rate of Youth Crime	34
4.3.2 Youth Involvement In Crime	34
4.3.3 Crimes Perpetuated By Youth in Pumwani-Majengo Ward	35
4.3.4 Incidences of youth crime in Pumwani-Majengo Ward	36
4.4 Factors Contributing To Youth Crime	41
4.5 Approaches and Strategies Adopted to Reduce Youth Crime	43
4 6 Summary	45

CHAPTER FIVE: SUMMARY, CONCLUSION AND RECOMMENDATIONS.	. 46
5.1 Introduction	. 46
5.2 Summary of the Findings	. 46
5.2.1 Types of criminal activities are youth involved in	. 46
5.2.2 Influence of Socio - Demographic Factors on Youth Participation in Crime .	. 47
5.2.3 Approaches and Strategies Adopted to Reduce Youth Crime	. 47
5.3 Conclusion	. 48
5.4 Recommendations	. 48
5.5 Areas of further Study	. 49
APPENDICES	. 59
APPENDIX I: QUESTIONNAIRE FOR YOUTH	. 59
APPENDIX II: KEY INFORMANT INTERVIEW GUIDE	. 62

LIST OF FIGURES

Figure 1: Conceptual Framework	20
Figure 2: Gender of Respondents	26
Figure 3: Age of Respondents	27
Figure 4: Education Level of Respondents	28
Figure 5: Number of People in Household	29
Figure 6: Youth Form of Employment	30
Figure 7: Respondent's Duration Living in Pumwani-Majengo Ward	31
Figure 8: Type of Crimes Youth Respondents' Were Involved	32

LIST OF TABLES

Table 1: Youth Employment Status	29
Table 2: Incidences of Youth Crime	34
Table 3: Youth Engagement in Crime	34
Table 4: Forms of Crime Youth Engage In	35
Table 5: Burglaries	36
Table 6: Youth Involvement in Assaults	36
Table 7: Youth Involvement in Gangs and Vigilantism	37
Table 8: Youth Involvement in Armed Robbery	38
Table 9: Youth Involvement in Pick-Pocketing	39
Table 10: Youth Involvement in sexual crimes	40
Table 11: Muggings	41

ABBREVIATIONS AND ACRONYMS

APHRC African Population and Health Research Centre

CRC Convention on the Right of children

CVS Crime and Victim Surveys

IEA Institute of Economic Affairs

NGOs Non-Governmental Organisations

UN United Nations

USD United States Dollars

SPSS Statistical Package for Social Sciences

SRIC Security Research and Information Centre

YEDF Youth Enterprise Development Fund

ABSTRACT

The development of a nation depends on the health and productivity of a growing population. The health of the population also relies on the security of each individual to be able to effectively contribute to national development. The security issue in Kenya has been persistent since gaining independence but has taken different dynamics over the decades. The availability of small arms has led to an increase in violent crime more so in the major cities of the country compounded with the engagement of the youthful population in criminal activities. The study therefore sought to investigate the factors influencing youth engagement in robbery violence in Nairobi focusing on the urban of Pumwani-Majengo Ward. The study was guided by three specific objectives; to determine the types of criminal activities that youth are involved in Pumwani ward; to determine the influence of background, socio-economic and demographic factors on youth participation in crime in Pumwani ward and to identify approaches and strategies adopted to reduce youth participation in crime in Pumwani ward. The study was guided by the anomie-strain theory and the Marxist-conflict theory. The researcher adopted the descriptive research design to guide the study. The sampling technique adopted for the study was the cluster sampling technique. The data collection methods adopted were both quantitative and qualitative in nature, the questionnaire was administered to the youth while the key informant interviews were conducted among the religious leaders, administrative official, NGO representative and youth leaders. The quantitative data was analyzed using descriptive statistics while the qualitative data was presented in prose as obtained from the field exercise. In regard to the form of crimes that youth engaged in, armed robbery was cited as the most occurring. The use of weapons was meant to intimidate the victims and create fear for the victims and members of the community not to fight back. The engagement of youth crime in the Pumwani-Majengo Ward was found to have increased with relatively younger youth engaging in violent criminal activities. The study revealed that the youth engaged in crime were also under age, that is, below the age of 18 years. The strategy of community policing was mentioned as strategy that was implemented but wasn't effective in addressing the crime issue. There was also mention of self-help programs that were initiated in the community that had positive impact f providing employment for youth thus reducing their idleness. The presence of NGOs activity to ameliorate the challenges facing youth was also mentioned. The researcher recommends that there be more cooperation between security agents and the community. Majority of the criminals were from the Pumwani-Majengo areas and from the study participants most of them were known. However, the confidentiality of informants wasn't guaranteed by the police and the public were therefore reluctant to provide any helpful information. The study also recommends empowerment of youth who have dropped out of school or wayward youth to provide an alternative direction other than engaging in criminal activities. The engagement of the youth themselves in these initiative would be more productive rather than enforcing programs on the youth. The sentiments of hopelessness among the youth can be generated to positive energy through communication. According to study participant's such issues as the victimization of youth was also a detriment to the efforts of reducing youth crime.

CHAPTER ONE: INTRODUCTION

1.0 Background to the Study

The persistence and rise of crime continues to damage the social fabric of the society especially in the country's' urban areas. Crime is not a new phenomenon both locally and internationally but the intensity and nature of crime is different within different borders. Crime also does not distinguish between the developed and developing countries such as Kenya which continue to grapple with the effects of increased incidences of criminal activities in its urban areas. An emerging trend of crime in the urban areas reflects an increase in youth participation in violent criminal activities which has been associated with the rising unemployment rates among the youth which is far more explicit in urban areas. Onoge (1988) in Adebayo (2013) perceives crime as dysfunctional as it threatens the stability of society and it is therefore, a social problem that requires a concerted effort towards finding a lasting solution to it. It undermines the social fabric by eroding the sense of safety and security

Urbanization, especially in the developing world, has been accompanied by increased levels of crime, violence and lawlessness. The growing violence and feeling of insecurity that city dwellers are facing daily is one of the major challenges around the world. The world's population is becoming increasingly urban, and three-quarters of the urban population growth occurs in developing countries. Global studies show that 60% of all urban residents in developing countries have been victims of crime, at least once over the past five years, 70% of them in Latin America and Africa. Majority of these crimes are committed by the youth as Salagaev (2003) reports that the number of young people who committed crimes rose from 80 million in 1992 to 150 million in 2000. In 2005, individuals under the age of 25 accounted for nearly 45% of all arrests for violent crimes and 50% of arrests for murder (Watson-Thompson, Fawcett & Schultz, 2008).

There are various reasons that have been identified as influencing youth involvement in criminal activities. Prior and Paris (2005) find that most of the youth are in crime because of poverty, which drove them into criminal acts for survival; Maseko (2009) points to youth peer pressure and rebellion against parental authority; Erickson (2001) observes

that drugs also lead the youth to crime; Ojo (2012) lists broken homes and low education attainment as leading to criminal activities. Agbor, Taiwo and Smith (2012) contend that youth in Africa hold great potential as drivers for economic growth through participation in labor markets and also as consumers. However, a large youth population that is not gainfully employed can also be a liability, further undermining growth prospects. Salagaev (2003) and Muhammad (2008) agree it is primarily the outcome of multiple adverse social, economic and family conditions.

Awoundo (1993) in Ndikaru (2011) distinguishes between crime which is of deviant behaviour that is considered not to be a serious threat to group life and therefore tolerated; and deviance involving behaviour that is perceived to threaten the group life and needs to be punished. In modern society such behaviour is in contraventions of the penal code of the state and is referred to as crimes. According to Oculi and Mwaguri (2006), crime is a violation of criminal law from which formal penalties are applied by some government authority. In East Africa, the crime scenario is slightly different and has a spatial differentiation component. In Tanzania, for example, it has been noted that Dar-es-Salaam has a slightly different crime typology compared to the South and West African cities.

According to Gimode (2001) there has been an increase in violent crime in Africa. This crime is mainly related to the increased intensity and complexity of urbanization. Obviously, specific features of urbanization have particularly contributed to the growth of criminal violence. Cairo, Lagos and Johannesburg are the cities that feature most prominently in literature on violent crime in Africa (Albert, 1998 in Gimode, 2001). There are other cities, however, whose violent crime rate is equally or relatively high or is fast becoming so. Nairobi, the capital of Kenya, is one of those cities.

According to the Institute of Security Studies (2004), crime is not different from the other parts of Africa and according to Starvrou (2002), crime levels in Nairobi are similar to those in Johannesburg and Dar-es-Salaam. Ndikaru (2011) found that the common type of crimes committed included robbery (90%), burglary (85%) mugging (84%), drug abuse (82%) assault (79%) and murder (65%), robbery with violence (62%), pick-

pocketing (54%), sexual offences (37%), arson attacks (26%), kidnapping (11%) and carjacking (9%). high levels of youth unemployment, poverty and indulgence in drugs were singled out as the main causes. A report by the Security Research and Information Centre (2011) found the most common type of crime among Nairobi residents were theft (31.5%) robbery (30.6%) break-ins (28.8%) assault (3.6%) and domestic violence (3.6%). The report further mentions that it is significant to note that the three most common crime types are property crimes. For example, a total of 13 out of 30 cases reported in the newspapers in the months of November and December 2011 were robbery cases.

A report by The National Crime Research Centre (NCRC) shows that Nairobi County is controlled by up to 14 organized criminal gangs, which terrorize residents for ransom. Most of these gangs operate in informal settlement areas where policing is poor. These gangs earn their funding through extortion from the public, stealing, robbery, politicians, and selling of stolen goods, a government report shows (Ombati, 2013). Majority of the gangs are involved in armed robbery, drug trafficking, vehicle theft and trafficking, kidnapping for ransom, money laundering, theft of antiques, livestock theft and loan sharking in order of merit. The report also identifies business people who need protection, illegal levies, group member's contributions, drug trafficking, hijacking and piracy, terrorism, rent collection, government officials and family members as part of the sources of their funds (Ombati, 2013).

The majority of the population in the informal settlements is under 22 years of age (Kabiru *et al.*, 2013). Despite their numbers, young people have been marginalized and excluded from the formulation, implementation, and evaluation of socioeconomic initiatives in Kenya. Since empowering young people calls for a consideration of the forces that entice them into crime and violence, a significant number of studies have been conducted in numerous African cities to explore the plight of young people in urban settings, the extent and nature of those problems, and the urgency for widespread and concerted action (Ansell, 2005). The high rate of urbanization in Kenya has reduced the government's ability to adequately provide for the urban population in terms of schooling facilities as well as other infrastructure (Mugisha, 2006).

According to the UN-Habitat (2004) increasing youth crime has serious implications, particularly in Africa where over two thirds of many cities' populations are between the ages of 12 and 25. Most of these young people live in informal settlements without basic facilities, services and security. Crime statistics reveal that as of 2005 crime rates in Kenya were going down. However, reports indicate that the Kenyan people still have a general feeling of insecurity (United Nations, 2004). In Kenya, as in many other countries, young people are viewed as being – and are frequently among – the main perpetrators of crime. Over 50 percent of all convicted criminals in Kenya are young males aged between 16 and 25. As is the case in other African countries, most crimes committed by young people in Kenya is financially motivated (United Nations, 2004).

1.1 Statement of the Problem

The phenomenon of crime in Kenya has been in existence since the post-independence era and has been gradually increasing as the urban area population continues to grow at a quicker pace than rural areas as a consequence of rural to urban migration. The past and present governments have continued to adopt different approaches and strategies to counter the ever rising incidences of crime in major urban centers. Despite such measures as community policing, rehabilitation and employment creation the problem of crime and criminal activities continue to fester in the social fabric of the urban areas. According to IEA's Youth Research Compendium, a person aged between 16 and 25 years commits one crime in every two crimes reported to police. In 2007/2008 Fiscal Year, some 89,770 crimes were reported. Out of these, 48,710 (54 %) were committed by youth in that age bracket. Police reports also show involvement in violent crime by youth just entering their teens. According to the Kenya Bureau of Statistics (2012) there was an increase in crime reported from 61,826 to 73,786 in the period 2008-2011.

The involvement of youth in criminal activities also reflects the change in dynamics of crime that are committed in urban areas. There is also evidence of research on youth crime which include Omboto, Ondiek, Odera and Ayugi (2012) qualitative study on factors influencing youth crime and juvenile delinquency in Kenya and Tume (2010)

study on factors influencing urban crime focus on Nakuru town, Kenya. Makokha (2008) found that incarcerated criminals were based in urban areas where there were more opportunities for participating in criminal activities. There has been increased use of weapons in the commission of crimes among the youth in the recent past which has been associated with violent tendencies towards victims. For instance, between the November and December 2011, 11 incidences involved use of firearms mainly pistols and rifles. Similarly a total of 5 pistols, 1 toy pistol, 2 rifles and 96 ammunition were recovered in those firearms-related incidents within the two months covered by the newspaper reports compared to 28 pistols, 1 toy pistol, 8 rifles and 287 ammunitions recovered from January – October 2010 as reported in the police report (Kenya Police, 2010).

The study hopes to report on the participation of youth in armed crime as specified as robbery with violence in urban areas as they represent the highest incidences of criminal activities in Nairobi. The study shed light on the perceptions of urban youth on the intentions to participate in armed robbery, the types of crime that youth today are involved in given the dynamic nature of the society and technology and also provide a synopsis of the approaches and strategies adopted ton mitigate youth indulgence in armed robbery and to what impact they have had on society. The study also seeks to establish the reasons why urban youths especially in slum areas are more likely to be involved in robbery with violence as compared to those in affluent or rural areas.

1.3 Research Objectives

1.3.1 Main Objective

The main objective of the study were to identify the factors influencing youth involvement in robbery with violence in urban areas.

1.3.2 Specific Objectives

- To determine the types of criminal activities that youth are involved in Pumwani-Majengo ward
- II. To determine the influence of socio-demographic factors on youth participation in crime in Pumwani-Majengo ward

III. To identify approaches and strategies adopted to reduce youth participation in crime in Pumwani-Majengo ward

1.4 Research Questions

The study sought to answer the following questions;

- I. What types of criminal activities are youth involved in?
- II. What is the influence of socio-demographic?
- III. What approaches and strategies are adopted to reduce youth crime?

1.5 Justification for the Study

Despite efforts by the government, civil society and the international community to address runaway crime, available (police-sourced) statistical evidence point to a growing spike in crime commission across the country. The offenders are relatively younger individuals who participate in armed criminal activities exacerbated by the proliferation of small arms and weapons. The youth are the most important resource for the nation in order to achieve the Vison 2030, therefore involvement in crime diminishes the number of productive youth in the economy thereby endangering the achievement of the nations' development plan.

The nation depends greatly on tourism as a significant contributor to the gross domestic product. The increase in crime in the metropolitan areas where majority of the large hotels are puts the tourism and hospitality sector at risk as more and more tourists avoid the urban centers due to increased cases of armed robbery. This has a negative impact on tourism rates thereby affecting employment opportunities for those employed in the sector both directly and indirectly. There is need therefore to explore the factors contributing youth involvement in violent crime in the low urban setting environment in order to mitigate the increasing cases of violent crime in Kenya's urban areas.

1.6 Scope and Limitation of the Study

Pumwani-Majengo Ward was identified as the research site for the study as it has a high number of youth and also exhibits high incidences of criminal activities among its youth population. The study investigated the demographic factors of age, gender, level of education and employment status. The study also focused on responses from the youth in Pumwani Ward and the administration officers in the Ward who work in the security sector and who work with the youth.

1.7 Definition of significant terms

Crime – Refers to illegal activities that cause harm to others and other peoples' property.

Robbery with violence – This is the commission of crime which often involves use of weapons to inflict injury or fatality to victims.

Urban - Refers to areas that have a higher population of 2,000 or more which also has access to most basic services such as schools, medical facilities and recreation facilities.

Youth – Refers to any individual between the ages of 18 - 35

CHAPTER TWO: LITERATURE REVIEW AND THEORITICAL FRAMEWORK

2.0 Introduction

This section of the study is to present relevant literature on the phenomenon of urban youth crime particularly with regard to robbery with violence. The chapter also presents a theoretical framework on which the study is premised. The chapter concludes with a presentation of the theoretical framework developed from the study variables.

2.1 Literature Review

2.1.1 Types and forms of urban youth crime

In terms of the urban crimes reported across the world, Africa scores highly on the reported cases. Successive Crime and Victim Surveys (CVS) from 1989-2005 and administered in more than 75 cities from the early 1990s to 2005 determined that both Latin America and Africa experience the highest rates of robbery and assault: 13 percent of all robberies and 9 % of assaults and threats in the world are committed with firearms in Africa. The highest victimization rates associated with armed robbery in Africa in 2006 were reported in Nairobi (37 %), in specific Mozambican cities (27 %) and the Republic of Congo (21 %).

Researchers have often attempted to distinguish type of crimes. For instance, Gimode (2001) distinguishes between overt and covert crimes. Covert, less visible crime, which often comes under the rubric of corruption. This includes criminal activities such as embezzling public funds, filing false information, etc. Such crimes are mainly committed by the elite in society – the economically well-to-do and the politically powerful. By the very covert nature of these crimes, their perpetrators most go free. On the contrary, overt crime, is easily identifiable. It involves the physical or psychological injury to other people. Physical criminal violence or physical assault includes homicide, armed robbery, car-jacking, attempted murder, manslaughter and sexual crimes (Gimode, 2001).

According to Awoundo (1993; 13), there are two categories of crime: first, there is crime which is of deviant behaviour that is considered not to be a serious threat to group life and therefore tolerated. The second category of deviance involves behaviour that is perceived to threaten the group life and needs to be punished. Similarly, Ndikaru (2011; 27) distinguishes between crimes as belonging to two broad categories, misdemeanors and felonies. All types of crime are punishable by law. Studies show a discrepancy in reported case of violence and crime. For instance, in South Africa, crime types that are particularly affected by low levels of reporting are the less serious property crimes such as petty theft, as well as other crimes like fraud, corruption, sexual assault and crimes against children (Schönteich & Louw, 2001;53). In Kenya, Masese (2007; 49) cites armed robbery, murder, mugging, carjacking, housebreaking, physical and sexual assault and other forms of serious crime are common.

In Nigeria, Odufuwa (2009;21) found that physical harassment/ assaults, sexual harassment, raping, pick-pocketing, kidnapping and robbery as crime incidents commonly experienced in public transport. It is disturbing to find or know that women compared with men are mostly affected by all types of crime ranging from pick-pocketing to sexual crimes or sexual harassments. In Tanzania, Mapunda (2010; 33) found that the most commonly reported form of crimes to the police were theft; robbery with violence; armed robbery; burglary and fraud. In a the period between 2003-2008 showed that burglary was the most reported form of criminal offences committed by youth whereas fraud was the least reported offence.

Moser (2004; 42) also categorized the predominant type of crimes committed in urban areas in developing countries. These were either violent crimes based on political, institutional, economic and social violence. As expected most of the social violence is gender-based, linked to gendered power relations and constructions of masculinities, and includes intimate-partner violence and child abuse inside the home as well as sexual abuse in the public arena (Moser & Moser, 2003). Social violence also includes ethnic violence (Varsheny, 2002) or territorial or identity based violence linked to gangs

(Rodgers, 2000). Economic violence, motivated by material gain, is associated with street crime, including mugging, robbery and violence linked to drugs and kidnapping (Rodgers, 2000).

Closely related is institutional violence, perpetrated by state institutions, especially the police and judiciary, but also by officials in sector ministries such as health and education, as well as groups operating outside the state, such as social cleansing vigilante groups. Political violence, driven by the will to win or hold political power, includes guerrilla or paramilitary conflict or political assassination (Sanin and Jaramillo, 2000 in Moser, 2004). Although closely linked to conflict and war, political violence is also committed during peacetime. Since any categorization is, by definition, too static to represent a dynamic and holistic phenomenon, the four-fold typology is conceived as an interrelated continuum with close linkages between different types of violence.

2.1.1.1 Armed Robbery

In surveyed African cities, firearms are more likely used in the case of property crimes than in violent assault Armed robbery was reportedly committed in two-thirds of all reported cases in Africa, the offenders usually being young males working in groups of three or more and unknown to their victims. Pelser et al. (2004) found that in Malawi, that robberies are reportedly quite rare (only 31 cases or 0.5 % of the sample), a firearm was used in at least one third of all reported incidents (Mapunda, 2010).

According to a United Nations-Habitat study, in Kenya between May 2000 and April 2001, 37% of the population had been victims of robbery (Stravou, 2002). Shaw et al. (2003) argue that the case of robbery in developing countries is significant as it not only causes injury and loss of property to the victims but also because it raises the general level of fear of crime. According to Mushanga (1976), this is a vacuous crime, which takes place in the presence of the victim of obtaining property or a thing of value from a person by use of force or threat of force.

2.1.1.2 Assaults

In the case of assaults and sexual violence, in over half of all reported incidents, the offender and the victim reportedly knew one another, at least by sight. Across all reported cases, female victims were reportedly less frequently attacked with firearms than their male counterparts (Johnson et al., 2007). According to a United Nations-Habitat study, between May 2000 and April 2001, while 16% were victims of physical assault (Stravou, 2002). According to Barnes and Ephross (1994), violent crimes are defined as being directed against persons, families, groups or organizations because of their racial, ethnic, religious or sexual identities, their sexual orientation or disability.

2.1.1.3 Gang Violence and Vigilantism

Rapid urban expansion in Africa is connected to a crisis in (urban) governance fueling unemployment and the inability of public police forces and the security sectors of many countries to provide adequate protection. This in turn has led to the growth of predatory gangs, self-defense groups and so-called vigilantes. According to Muggah and Delfrotte (2007) the laxity of the police forces and security personnel has also led to the emergent of gangs and vigilante groups in developing countries urban centers in the veil of providing security to the inhabitants of slum and poorer urban areas. The existence of criminal gangs and vigilante groups in urban areas is founded on public anxiety about the levels of crime within their areas and ineffectiveness of police in tackling criminal elements (Wairagu, Kamenji & Singo, 2004).

According to Hove et al. (2013) due to the growing threat of armed robbery and the inability of the police to provide adequate protection, relatively well-to-do individuals and many businesses are engaging private security firms. In some cities, citizens are organizing themselves into neighborhood self-protection groups, and in extreme cases, as vigilantes. These vigilante groups and private security firms sometimes replace the law and authority of government agencies both at the municipal and national levels.

In Cameroon, as many as 84 members of the police, gendarmerie and army were allegedly prosecuted for banditry (Atanga, 2003). Aning (2003) Police personnel from

Ghana and Nairobi are repeatedly accused of collaborating with criminals, often lending or leasing their own arms and clothing, enabling what are often referred to as 'pobbers' (police-robbers). Similarly, In Nigeria, a number of army soldiers and police officers have been sentenced to death for armed robbery (Small Arms Survey, 2006).

2.1.1.4 Burglary

According to Mushanga (1976), burglary is the criminal act where by offenders break into another person's dwelling at any time of the day with the intent of committing felony such as stealing and destruction of property. This may be perpetuated in the presence or absence of the victim. Burglary is a form of person to person crime. Mushanga (1976) defines property crimes are those besides physically injuring the victim like burglary, theft and pocket picking, some economic harm is committed upon the victim.

2.1.1.5 Organized Crime

Organized crime in South Africa is associated with syndicates behind a significant number of car hijackings, vehicle thefts, armed robberies (especially cash-in-transit and bank robberies), and burglaries of homes in upper-class areas and businesses, commercial crimes and even certain types of shoplifting (Schönteich, & Louw, 2001).

2.1.2 Factors influencing youth involvement in crime

Numerous studies have been carried out in an attempt to identify the causes of crime. Theorists all admit that crime is a complex phenomenon and that finding the root of the problem is therefore very difficult. These are sentiments supported by Jones (2000) who asserts that the idea of a Cause of violence must be treated with care. This study in no way proposes to be able to discover 'the' cause of violent crime but only to identify some of these factors that once known may help in the fight against it.

2.1.2.1 Socio – Economic Factors

The economics of crime are mostly related with factors such as poverty, income inequality, social exclusion, cultural characteristics, age, sex, education level and family background (Buonanno, 2003). In Tanzania, for example, the rate of unemployment

remained high which was estimated at 11.7% in 2006 for persons aged from 15 years and above (National Employment policy, 2008).

The crime - unemployment relationship has been ambiguous in most studies, leading to different approaches. The first one indicates a positive relationship (Raphael & Ebmer, 2001; Edmark, 2005), known as "motivation effect", where a rise in unemployment rates leads to economic problems and increases the motivation to engage in criminal acts. The second one comes from the work of Cantor & Land (1985), who found a negative correlation known as "opportunity effect" (Britt, 1994; Melick, 2004) and indicates that, during economic depression a rise in unemployment rates leads to decrease in median family income and discourages a person from the decision to commit a crime.

2.1.2.2 Demographic Factors

In Tanzania, the victimization survey (2000;27), it points out the factors of the circle between unemployment and property crimes: these are lack of police/population/area ratio which is not proportional with the size required 1:200-400:7-14 (sq.km), slow economic growth of about 3.8% in 1995-98, low per capital income of about 210 USD, 50% of the population leave under poverty line while 92% in rural area are absolute poor with lack of safe water, illiteracy, unskilled, poorly nourished, poorly heath and high mortality.

Kibuka (1979) majority of the rural young people are migrants to the urban centre. The fact is that 45 % of Africa's population is below fifteen years of age. The proportion of young persons aged 25 years and below was estimated at 65.6 percent by the year 1990. Smith (1995; 43) perceives a strong significant relationship between crime and age. He opines that the most significant determinant of crime is that it is committed by teenagers and young adults. Similarly, Super (1999) finds that crime rates are invariably linked to the age structure of a population. In Namibia, for example, almost half of the population is aged under 15; in South Africa, 44 per cent of the population is aged under 20. Similarly Ndikaru (2011) found that three-quarters of the respondents in his study on

youth and crime in informal settlements were below 35. Likewise, APHRC (2002) had over 75% of the slum dwellers they researched on to be within this age bracket.

2.1.3 Approaches and Strategies Adopted to Reduce Youth Crime

The proper actions for a significant reduction and an effective prevention of crime rates has become a prior issue for every country, since criminal actions are presented through different forms, everywhere and in every time (Dritsakis & Gkanas, 2007). It is ever more critical for African countries to enhance their efforts towards fighting crime. As Livingstone (2013) observes, the risk of violent crime has implications for Africa's development, governance, and stability. Crime ranks as one of the major inhibitors to investment on the continent according to private business owners. Muggah and Del Frate (2007) distinguish between three approaches adopted by UN member states to deal with the problem of urban violent crime. These include; voluntary initiatives, coercive measures and compliance-oriented measures.

The coercive measures refer to the use of forcibly induced searches and seizures. These measures include the allocation of more resources to fight the persistence of violent crime in urban areas. This includes allocation of patrol cars and the recruitment of more police and security agents as well as enforcing patrols and curfews. This measures however only work in the short term and may not be sustainable in reducing the increase in incidences of violent crime (Moser, 2004). However, there is a limitation to this in terms of the police ratio and resources available. In Kenya, the police to population ratio has declined over the last 15 years: the ratio was 1 to 711 in 1991; 1 to 875 a decade later; and 1 to 1150 in the year 2004. The low numbers of sub-ranks, being the ranks that carry out the routine daily duties of the police, is most keenly felt by the population in the Rift Valley (Commonwealth Human Rights Initiative, 2006). According to the Commonwealth Human Rights Initiative (2006) Kenya needs recruit 3 999 recruits per year for ten years (2004-2014) to reach international policing population standards by 2014

Compliance oriented interventions aim at enhancing legislation and programmes to encourage deterrence. For instance in Uganda, Kakama (1999) finds that the authorities

responded to youth crime by changing their youth justice systems to be compatible with the Convention on the Rights of children (CRC) and the other related instruments. This included bringing on aspects of restorative justice and a greater emphasis on the welfare of the child into the "normal" justice system. Voluntary initiatives are aimed at the strengthening of local capacities and the stigmatization of seemingly bad or deviant behaviour. The key lessons learned are that a combination of all three approaches is most effective, that they should be grounded in evidence, and that they ought to be undertaken together with strong partnerships between state and civil society institutions (Moser, 2004).

In South Africa, the community bonds forged in response to state aggression have an inhibiting effect on certain types of crime. In South Africa, anti-crime campaigns in the townships in the 1980s were launched by local street committees and civic organisations. The post-1990 negotiation period broke these linkages: state repression weakened, and transition brought intra-community conflict (Shaw, 1995). In Malawi, the government made great efforts to work with Non-Governmental Organisations (NGOs) and development partners to endorse the least use of police and security agencies and custody for children and youth. Community-based measures such as prevention, diversion, non-custodial and restorative justice are encouraged as the most effective ways of dealing with children in conflict with the law (Penal Reform International, 2000).

In 2003, the Government of Kenya adopted the community policing initiative as a core prevention strategy between the Kenyan police and the administrative police. Kenyan Police Strategic Plan for 2003-2007, also makes mention of community policing and of crime prevention. The objectives of the community policing included to "to prevent and detect crime, maintain law and order and bring offenders to justice (van der Spuy & Röntsch, 2008).

A number of empirical studies has set the question how the authorities and the prevention policies can better combat crime. Different variables have been tested, such as the growth

of police force (De Oliveira, 2003), the money spent for the appropriate equipment (Imrohoroglu et al. 2000), people who have been arrested (Corman & Mocan, 2000), convicted (Pudney et al. 2000; Funk & Kugler, 2003) or sentenced to imprisonment (Levitt, 1996). The results are still ambiguous, but it seems that the possibility of sentence and conviction are more effective ways for crime prevention than the others. That is because, in most cases, criminal actions are not always connected with arrests, and arrests do not always lead to convictions and imprisonments.

2.2 Theoretical Framework

The theoretical approach for the study was based on the sociological approach which has been dominant in the investigation on the trends of crime. However, economic approaches are also presently used in the discussion of crime but are however over the scope of the present study. The study proposes to adopt the anomie and strain theories and the Conflict and Marxist theories of criminal behaviour.

2.2.1 Anomie Theory

The anomie and strain theories were formulated by Emile K. Durkheim. According to Durkheim, anomie is a breakdown of social norms and it is a condition where norms no longer control the activities of members in society. Individuals cannot find their place in society without clear rules to help guide them. Changing conditions as well as adjustment of life leads to dissatisfaction, conflict, and deviance (Durkheim, 1951). This implies that anomie is primarily a deranged state of disorganization involving lack of coordination and other variations of social chaos that sets the stage for violence and abuse.

Robert Merton (1957) redefined anomie and applied it to modern industrial societies. According to Merton, anomie is the form that societal incoherence takes when there is a significant disjuncture between societies' approved of goals and the means of achievement (Akers, 2000). Focus is placed upon the socially created goal of material success and the inability of some of the population of a society to attain them legitimately, leading to a condition of strain. The basic sources of strain and anomie have

been redefined by several theorists for explaining deviant behavior throughout the historical development of strain theory (Cohen, 1955; Cloward & Ohlin 1992).

Agnew (1992) defines anomie as the psychological states of individuals in situations of social structural strain as well as individual level strain. Agnew identifies three major types of strain in his general strain theory. In particular, strain occurs when others (a) prevent or threaten to prevent an individual from achieving positively valued goals, (b) remove or threaten to remove positively valued stimuli that the individual possess, or (c) present or threaten to present an individual with negative valued stimuli (Agnew 1992).

The anomie and strain theories were further proposed by Merton, (1957; 92). Merton's anomie and strain theories sought to explain why certain cultures, groups, and individuals were more prone to engage in antisocial and/or illegal behaviors. According to Merton (1957; 19), is that which is the 'psychologically expectable, if not culturally approved, response to determinate social conditions'. Most people, most of the time, abide by society's rules of behavior, thereby remaining 'normal'.

Robert Merton's second theoretical idea—strain theory—holds that a disjuncture between goals and means is responsible for criminality. According to Merton (1957; 13), 'culturally defined goals, purposes and interests' are comprised of 'a frame of aspirational reference. They are the things "worth striving for".' These goals are institutional in that they arise from, and are reinforced by, social institutions including informal sources of culture goals such as families and schools (Merton, 1957; 17). The 'acceptable modes of reaching out for these goals' are the institutionalized or legitimate means. They are 'regulations, rooted in the mores or institutions, of allowable procedures for moving toward cultural objectives' (Merton, 1957; 19). Certain means are required, some are allowed, and others are preferred, while illegitimate means are prohibited.

The first response is the socially acceptable route involving hard work, honesty and education among other things. The other four means are 'innovation', 'ritualism', 'retreatism' and 'rebellion'. With respect to this study, innovation is the response of interest. It is the preferred direction of one who feels that the honest way is not capable of ensuring that they achieve all their material goals (Jones, 2000). As a result the individual finds any outlet needed to achieve it.

2.2.2 Conflict and Marxist Theories

The conflict theory of crime states that the motivators of crime are the "social and economic forces" functioning in society (Fajnzylber, 2002). These theorists claim that societies are made up of groups with different concerns and values and the government takes care of the group with the greatest influence (money and power); hence, conflict erupts between the government, trying to subdue the powerless, and the powerless, trying to assert themselves into a position of greater power (Jones, 2000). Similarly, Ritzer (2000) supports the conflict perspective as it considers how society is held together by power and coercion for the benefit of those in power. In this view, social problems emerge from the continuing conflict between groups in the society—based on social class, gender, ethnicity/race—and in the conflict, the powerful groups usually win. As a result, this perspective offers no easy solutions to social problems. There could be a total overhaul of the system, but that is unlikely to happen. We could reform parts of the structure, but those in power would retain their control. The biggest social problem from this perspective is the system itself and the inequality it creates.

Marxist criminology has considered a particular type of the conflict theory where the conflict is as a result of power generated by capitalism, echoing the sentiments of Engels from 1845. Marx wrote very little with respect to crime however many came after and built on the platform that he laid. According to Bonger (1916), the roots of crime lay in the exploitative and alienating conditions of capitalism, although some individuals are at greater risk for crime than others because people vary in their "innate social sentiments"—altruism (an active concern for the well-being of others) and its opposite, egoism—(a concern only for one's own selfish interests). Bonger (1916) also felt that the

capitalist system as a result of the creation of selfishness would cause people to move away from values such as philanthropy and altruism. The conclusion: "Violence in general results from the degradation of the individual and the military ethos of capitalist societies (Jones, 2000).

While it is true that greed and selfishness may be drivers of crime to some extent, there are cases in which a culture of deprivation can lead one to believe that advancement, provision for one's family and enjoyment of a good standard of living is unattainable or slow via legal means. Contrary to Marx, modern Marxist criminologists tend to excuse criminals. Chambliss (1976) views some criminal behavior as "no more than the 'rightful' behavior of persons exploited by the extant economic relationships", and Taylor (1974) sees the convict as "an additional victim of the routine operations of a capitalist system—a victim, that is of 'processes of reproduction' of social and racial inequality".

2.2.3 General Strain Theory (GST)

Robert Agnew (1990) proposed a general strain theory which is the best known contemporary version. Unlike its predecessor opposed by Durkheim which argued that crime was as a result of the inability of individual to achieve monetary-success, middle-class status or both. Agnew's GST theory is much broader and use the individuals' environment to explain their participation in crime. At its core, strain theory is rather simple - strain makes you upset and you respond with delinquency (Agnew, 2001). Although Agnew's general strain theory is relatively new, it has already received support from a number of research studies (Barron, 2004; Broidy, 2001; Capowich, Mazerolle, Piquero, 2000).

Agnew (1989) contends that traditional strain theory examines the removal positively valued goals. This could include experiences such as lack of basic needs, support from parents or the family, lack of employment and opportunities for developing oneself to a more independent individual in society. The lack of opportunities have been well documented as contributing to individuals' participation in crime. Agnew (1992) argued the prospect that group differences (gender, age, education and employment status) might play a role in the types of strains individuals frequently encounter. The strain theory in

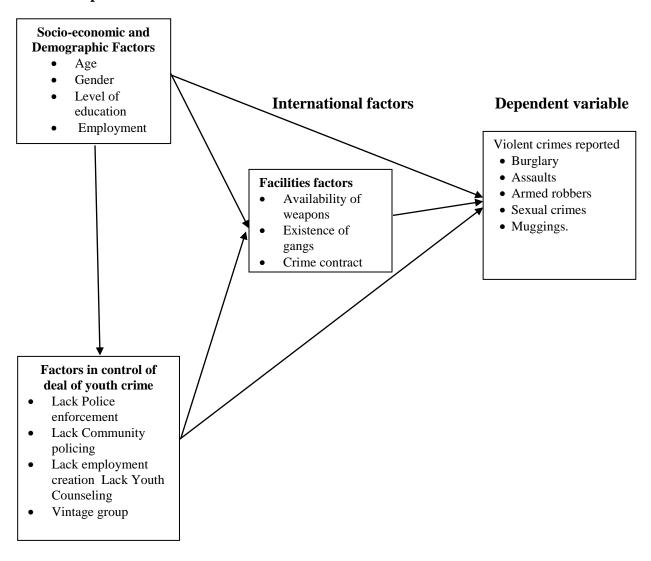
this study was appropriate as there are strains in the environment in which urban youth in Nairobi find themselves in. these strains include family strain, such as mother or father losing their job, Moving to a new home given that most of the urban youth have migrated from the rural areas. School strain such as being suspended from school, dropping out from school and failing in the final exams thereby unable to proceed to high education opportunities.

2.3 Conceptual Framework

Strauss (1998) defines the conceptual framework as a set of thoughts or ideas which clarify the connection between the independent variables (factors) and the dependent variables (outcome) and acts as a linkage between the research heading, the objectives, the study methodology and the literature review. Figure 1 depicts the conceptual framework of the study showing the relationship between the independent and dependent variables. The demographic variables are assumed to have an influence on the individuals' participation in crime, these demographic factors are age, gender, level of education and employment status of the youth under study. The types of crime that are committed are also related to the participant. Most crimes are committed by youth in the urban areas and these crimes were investigate along with others that were not conceptualized in the study but however were discover following the data analysis. The third box represents the strategies adopted by the community, police administration and non-governmental organisations in the Pumwani-Majengo ward to reduce youth participation in crime.

Figure 1: Conceptual Framework

Independent Variables



CHAPTER THREE: RESEARCH METHODOLOGY

3.0 Introduction

This chapter presents the research techniques that the researcher adopted in an attempt to achieve the study objectives and answer the research questions. These include the research design, research site, target population, sampling technique, sample size, data collection methods, ethical considerations and data analysis procedures.

3.1 Site Description

Pumwani-Majengo ward is within the Kamukunji Constituency and is one of the five county assembly wards. Pumwani-Majengo Ward comprises Majengo, Kamukunji, Shaurimoyo and Bondeni/Gorofani Sub-Locations of Nairobi County. These areas experience much higher rates of crime as compared to other areas of the Nairobi metropolitan. According to the Cities Alliance (2014), Nairobi inventory, the Pumwani-Majengo population estimates are put at above 25, 000 people. There are 250 main plots, each having an average of 15 rooms with an average occupancy of 6 people per room, and 120 extensions with 8 rooms each with an average of 4 people per room. There are concerns on the number of youth who have been recruited by terrorism organisations in Pumwani-Majengo ward which signifies the issues facing youth in the area as they sought ways to earn a livelihood (Frilander *et al.*, 2014).

3.2 Units of Analysis and Units of Observation

The unit of analysis is the major entity that is being analyzed in a study. It is the 'what' or 'who' that is being studied. In social science research, typical units of analysis include individuals (most common), groups, social organizations and social artifacts. The units of analysis for this study were the youth who reside in the Pumwani-Majengo ward. The youth are regarded in this study as those individual who are between the ages of 18-30 years. The units of observation are the locations where most youth are to be found in the Pumwani-Majengo ward.

3.3 Target Population

Target population refers to the total body of persons that a researcher seeks to target a sample in order to collect information for their study (Denscombe, 2002). The target population was the youth in Pumwani-Majengo Ward, youth leaders, religious leaders, NGO representative and police representatives.

3.4 Sample size and Sampling Procedure

According to Polit et al. (2001) sampling is the process of selection of individuals, behaviours, events and organisations with which to conduct a study. There are two categories of sampling techniques which are the probability and non-probability sampling techniques. The probability techniques enable the researcher to have the knowledge of respondents' equal chances of inclusion in the sample. On the other hand, non-probability techniques do not provide equal chances for the respondents to be included in the sample. The researcher adopted the cluster sampling which is a probability sampling technique. The cluster sampling was done according to the 5 villages in Pumwani-Majengo ward which are Sofia, Katanga, Mashimoni, Digo and Kitui. The researcher randomly picked 20 households from each of the 5 villages which translated to a sample of 100 respondents from each of the households. Every youth in the household answered the questionnaire. In order to get a representative sample, the researcher selected 10 households from each street as depicted in the map (Appendix 3) and systematically skipped every two households. The researcher was able to collected 97 questionnaires which fulfilled the criteria for analysis.

3.5 Methods of Data Collection

Gilham (2000; 21) sees a research design as the method to be used in the gathering of relevant and adequate data that answers the study's research question. The study adopted a descriptive design. Descriptive research can be used to recognize and categorize the elements or characteristics of the subject matter. Quantitative techniques is used for the purpose of data collection, analyze and summarize data (Collis & Hussey, 2003). The descriptive research design enabled the researcher to identify the respondents from the study to provide the appropriate information to the phenomenon under investigation. The

descriptive research design allows the researcher to develop instruments to collect data, analyze the data and thereby enabling them to make interpretations and recommendations (Creswell, 1999).

3.5.1 Collection of Quantitative Data

The researcher adopted the survey questionnaire as he primary tool for data collection. De Vos et al (2001) define a questionnaire as a number of questions directed to the candidate and which has to be completed by them. The researcher developed a semi-structured questionnaire which addressed the study's objectives. The questionnaire contained four sections which contained the demographic information of the respondents, types of criminal activities that youth are involved in; influence of background, socio-economic and demographic factors on youth participation in crime and the approaches and strategies adopted to reduce youth participation in crime. The researcher administered the semi-structured questionnaires to the youth respondents. The researcher visited the locations where youth (majority of the study respondents) "hang-out" in the Pumwani-Majengo Ward, these include the social hall and recreation facilities and spaces.

3.5.2 Collection of Qualitative Data

The researcher conducted key informant interviews at the convenience and availability of the key informants who are the Youth Leader in the Pumwani-Majengo Ward and the Kenyan Police Representative in the Ward, religious leaders (Pastors and Imam) and Administrative Officer Pumwani-Majengo Ward and Non-Governmental Organizations (NGO) Representative. According to Kumar (1989) key informant interviews involve interviewing a select group of individuals who are likely to provide needed information, ideas, and insights on a particular subject. Two characteristics of key informant interviews need special mention. An advantage of using this method is that key informants may offer confidential information that would not be revealed in other settings. They may tell of incidents, local happenings, or conditions that could explain youth involvement in criminal activities.

3.6 Ethical Considerations

Ethics is a branch of philosophy, said to have been initiated by Aristotle, which takes human action as its subject matter (Seale et al, 2004). In order to establish ethical issue in research, this involved assuring the respondents of the confidentiality and anonymity of any information provided justifying that the study was only for academic purposes. The researcher also obtained a letter of authorization from the university on the data collection process. In the field, the researcher made a courtesy call to the administrative officer of the Pumwani-Majengo Ward to notify the researcher's intention in regard to the research.

3.7 Data Analysis

According to Welman and Kruger (2004), data is analyzed by means of statistical techniques in order to investigate variables and their effects. The study used descriptive statistics to identify the trends and occurrences of violent crime in urban areas which were presented in percentages and frequencies. Descriptive statistics enables the researcher to present collected data in a logical and organized form (De Vos et al., 2001). The researcher used the Statistical Package for Social Sciences (SPSS) to analyses the data which involved the consultation of a statistician. The qualitative data was presented in verbatim as the responses from the field exercise.

CHAPTER FOUR: DATA ANALYSIS PRESENTATION AND INTERPRETATION

4.1 Introduction

This chapter presents the study findings and is presented in tables and figures for quantitative data whereas the qualitative data is presented in prose as collected from the field.

4.2 Demographic Information

The demographic information that was presented in the questionaries' included age, education, gender, employment status, duration of residence and size of household.

4.2.1 Gender

The study findings show that there was equal representation among the sample with 50 % of respondents being female and 50% were male respondents as shown in Figure 2.

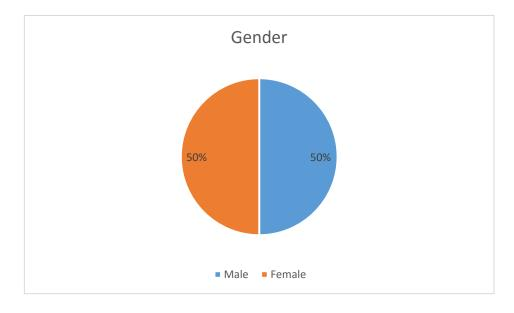


Figure 2: Gender of Respondents

4.2.2 Age

Figure 3 shows that there was an equal representation of respondents between the ages of 19-22 and 23-26 who accounted for 10 % of the sample respectively. Respondents between the ages of 27-31 and above 31 years were represented at 40 % respectively. As of 2009, 15-19 year olds make up 31 % of all youth aged between 15 and 34, while 20 – 24 year olds make up 28 %, 25-29 as well as 30-34 make up 23 % and 18 % respectively of all youth aged 15-34 years old. In total, young people aged between 15-34 years are 13,665,378 million (IEA, 2010).

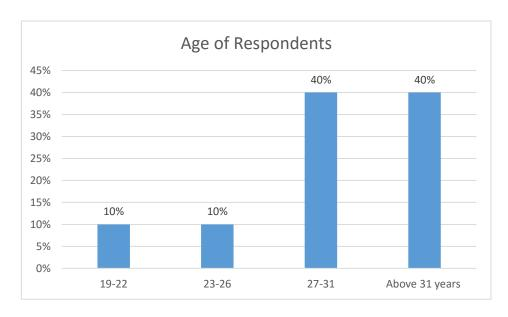


Figure 3: Age of Respondents

4.2.3 Education

In regard to their education levels, the results show that the majority of the respondent had acquired a college level of education representing 70 %, 20 % were university level and 10 % were secondary school level as shown in Figure 4. The human capital profile of the household has strong positive effect on the returns increase. In urban areas (significant) positive returns to education manifest only from some secondary education onwards and the returns to university education are higher in urban than in rural areas, mirroring higher-skilled employment opportunities in cities and towns (World Bank, 2008). The study results show that majority had gone past the secondary level of

education which is the basic level of education and therefore improved their chances of gainful employment and self-employment.

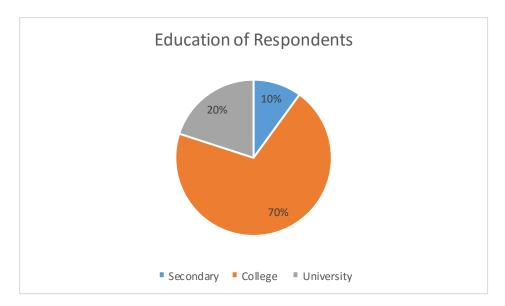


Figure 4: Education Level of Respondents

4.2.4 Household size

In terms of the household size, 60 % were 3-5 persons, 10 % were 6-8 persons and 30 % were less than 2 persons as shown in Figure 5. According to the World Bank (2008), adding household members has a negative effect on consumption per adult equivalent, confirming that large households are more likely to be poor. This implies that a larger household would more likely lead to youth engaging in criminal activities. However, this may also be influenced by other factors such as the education levels attained by the household head. According to the World Bank's (2008) Kenya Poverty and Inequality Assessment, the largest observation of the household size was 3 and above, similarly the study results indicated that the majority of the respondents were in households that accommodated 3-5 persons.

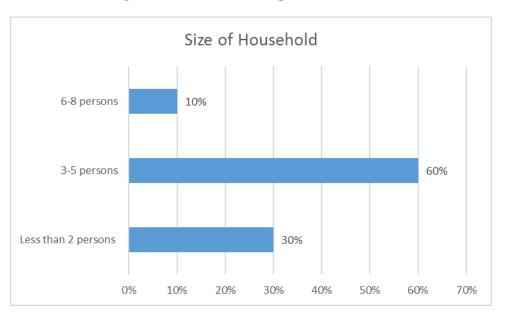


Figure 5: Number of People in Household

4.2.5 Employment

In regard of the employment status, the study found that majority of the youth were unemployed and accounted for 75.3 % of the sample compared to 24.7 % who were employed as shown in Table 1. In contrast with previous reports and findings, the results show that the sample was largely representative of youth who were engaged in some form of employment. This is attributed to the growth of the informal sector which continues to provide employment opportunities for youth and women. This could also be associated with the availability of funds such as the Youth Enterprise Development Fund (YEDF) and Non-Governmental Organisations (NGOs) efforts to improve the livelihoods of urban youth.

Table 1: Youth Employment Status

Employment status	Frequency	Percent
Yes	24	24.7
No	73	75.3
Total	97	100.0

Figure 6 shows that 12.5 % of the youth were employed on a contractual basis, 20.8 % were in self-employment and 8.3 % were permanently employed and 58.4 % casual employment. Casual employment means that youth were engaged in informal work. These included such work as garbage collection where they were contracted when there was much work, construction, ferrying goods was also another form of employment that youth engaged in. However, this casual employment was not regular and as such youth could not rely on these form of employment for their livelihood.

According to the Institute of economic Affairs (2006) the proportion of casual workers in the formal sector gradually increased from 17.9 % in 2000 to 21.2 % in 2005, 29.7 % in 2006 and 32.2 % in 2008, a trend that contrasts sharply with the country's desire to reduce poverty and enhance social protection. This is attributed to the fact that majority of employers in Kenya, including the public sector have resorted to the increasing use of casual, temporary, part-time, contract, sub-contracted and outsourced workforces to ostensibly reduce labour costs, achieve more flexibility in management and exert greater levels of control over labour (IEA, 2010).

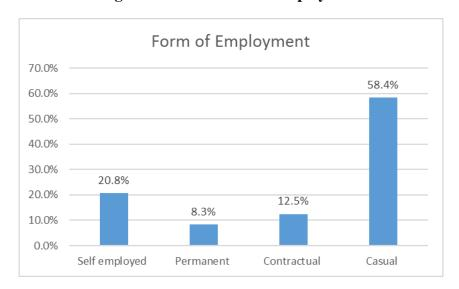


Figure 6: Youth Form of Employment

4.2.7 Duration lived in Pumwani-Majengo

In terms of the duration lived at the Pumwani-Majengo ward the results show that majority of the respondents had lived there for more than 10 years and accounted for 60

% of the sample, 20 % were there for less than 5 years and 5-10 years respectively as shown in Figure 7. The longer duration of the youth in Pumwani-Majengo ward implies that the information gathered from the study participants was valid as they had experience living in the area and therefore had information and knowledge on the dynamic of youth participation in crime.

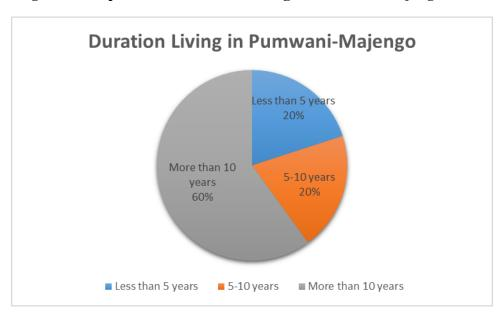


Figure 7: Respondent's Duration Living in Pumwani-Majengo Ward

4.3 Types and Forms of Criminal Activities Youth Engage In

In order to address and highlight the forms and types of crime that youth were engaging in the Pumwani-Majengo Ward. The researcher explored the rate of youth engagement in criminal activities. The study asked youth whether they had participated in any form of crime where the results show that 34 % indicated having participated in crime whereas 66 % had not been involved in committing a crime. In regard to the type of crimes committed 10.3 % were pick pocketing, muggings 9.3 % and 14.4 % were burglaries as depicted in Figure 8.

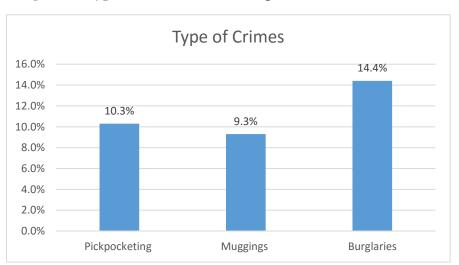


Figure 8: Type of Crimes Youth Respondents' Were Involved

The study found that there was significant difference between genders in committing of crimes. The male youth were more involved in committing a crime than their female counterparts where none indicated having engaged in crime. According to the strain theory (Agnew, 1990) argues that there are gender difference in crime. According to the general strain theory (GST) males are more likely to engage in crime than female and this is influenced by certain factors. The GST explains the higher rate of crime in males in four ways;

- 1. Males are subject to more strains or stressors than females
- 2. Males are subject to different strains than females, with male strain being more conducive to crime
- 3. Males have a different emotional response to strain, with the male response being more conducive to crime
- 4. Males are more likely to respond to anger or strain with crime

The youth involved in crime indicated that they were not convicted. It is not often that crimes get reported even when the suspect is known. As a resident of Pumwani-Majengo, I have seen first-hand that people do not trust the security system and because of the

poverty people always come to agreements which involve exchange of money between the suspect and the victim. According to a respondent;

"I was reported to the police station by my neighbours' for stealing a phone from their shop but I was not convicted... the family came to an agreement we settled out of court... most of the people here settle things out of court or without police as long as you are willing to pay as the offender"

In terms of the reason for commuting the crime, the respondents had different reasons which included:

"I think it was the opportunity I saw because I knew where my neighbours' left the keys to their house"

"I would say peer pressure because the group I was "hanging" out with were involved in muggings near the stage... we would steal mostly from women like snatching their purse or paper bags they are carrying"

The interaction with the youth during the data collection process revealed that most of these crimes were committed due to their need for money. Majority of them are not employed and their parents may not afford to support their lifestyles other than provide for shelter and food. The researcher asked youth what other needs they required that were not provide by their family members or parents. These included clothes, mobile airtime and pocket money. The findings show that there is a relation between poverty and the participation of youth in crime.

The inability to gain access to further education or access to employment opportunities has influence youth to involve themselves in crime in Pumwani-Majengo ward. These findings support Agnew (1990) strain theory that the environment is a significant determinant to explaining youth participation in crime and delinquency. The findings also indicate that crime is associated to crime. The Kenya Integrated Household Budget Survey (KIHBS) calculated that Nairobi hosts nearly a third (29.5%) of the country's total urban food poor, the latter now being estimated as 4.1 million by the Kenya Food Security Sector Group. According to statistics from the 1999 census, Pumwani had a population of 183,000 with 83,000 poor households and a poverty incidence of 32 % (Central Bureau of Statistics, 2003).

4.3.1 Rate of Youth Crime

In terms of the rate of youth crime according to the sample, 48.5 % indicated that it had increased, 9.3 % however indicated that it had reduced, 37.1 % were remained the same and 5.1 % did not know as shown in Table 2.

Table 2: Incidences of Youth Crime

Rate of youth crime	Frequency	Percent
Increased	47	48.5
Reduced	9	9.3
Remained the same	36	37.1
I don't know	5	5.1
Total	97	100. 0

4.3.2 Youth Involvement In Crime

Youth involvement in crime in Pumwani-Majengo ward was found to be very high as cited by 36.4 % of the sample, 21.6 % indicted that it was high, 14.4 % were low and 9.3 % were very low respectively and 18.2 % were neutral responses as shown in Table 3.

Table 3: Youth Engagement in Crime

Youth involvement in crime	Frequency	Percent
Very High	35	36.4
High	21	21.6
Neutral	18	18.2
Low	14	14.4
Very Low	9	9.3
Total	97	100.0

4.3.3 Crimes Perpetuated By Youth in Pumwani-Majengo Ward

Table 4 shows a summary of the crimes that youth are engaged in where the majority of the respondents indicated armed robbery and accounted for 18.2 % of the sample. The other forms of crime included gang and vigilantism, armed robbery and assaults. The study results also show that youth are also involved in muggings and carjacking. As shown in Table 5, there was frequent mention of armed robbery and gangs and vigilantism. Vigilantism was attributed to the insecurity that is associated with informal settlements and the inability of the police force to provide security for most of the residents. Private businesses and owners often engage private security firms and this has provided an opportunity for youth to also engage on providing security albeit in an unconventional approach. Youth gangs were also influenced by the high rates of dropouts of males in the Pumwani-Majengo Ward. According to a respondent;

"Majority of these young people in these gangs are very young and are easy to influence as they have just dropped out of school and are eager to enjoy the good life"

Table 4: Forms of Crime Youth Engage In

Forms of crime	Frequency	Percent
Assaults, gangs and vigilantism, armed robbery, pick-	6	6.2
pocketing, rapists		
Burglary, assaults, gangs and vigilantism, armed robbery,	13	13.3
pick-pocketing, carjacking		
Armed robbery	22	22.7
Gangs and vigilantism	16	16.4
Burglary, armed robbery, pick-pocketing	9	9.3
Burglary, assaults, armed robbery, pick pocketing	11	12.4
Burglary, armed robbery	15	15.4
Armed robbery, mugging	5	5.2
Total	97	100.0

4.3.4 Incidences of youth crime in Pumwani-Majengo Ward

This section shows the frequency with which crimes occur in the Pumwani-Majengo ward according to the respondents. These crimes include burglaries, assaults, gangs and vigilantism, armed robberies, pick-pocketing, sexual crimes and muggings.

4.3.4.1 Burglaries

As shown in Table 5, the majority of the sample were very frequent representing 58.8 % of the sample, 10 % were frequent, 4 % were neutral, 14.4 % were less frequent responses and 12.4 % were least frequent responses. This suggests that burglaries were a common feature in the Pumwani-Majengo ward and community. The rise in burglaries was reported to be at homes and included theft of electronic goods. According to a respondents;

"The presence of shylocks who provide ready markets for stolen items; this makes it a viable engagement for the youth as they see this as a source of income"

"There is also the influence of technological appliances in the market today which are readily disposed of for cash in the neighbourhood and in the city"

Table 5: Burglaries

	Frequency	Percent
Least frequent	11	12.4
Less frequent	14	14.4
Neutral	4	4.1
Frequent	10	10.3
Very frequent	57	58.8
Total	97	100.0

4.3.4.2 Assaults

In terms of youth incidences related to assaults, the findings of the study showed that 63.0 % were frequent, 12.4 % were very frequent, 2.0 % were neutral, 6.2 % were less frequent and 18.5 % were least frequent as depicted in Table 6.

Table 6: Youth Involvement in Assaults

	Frequency	Percent
Least frequent	18	18.5
Less frequent	6	6.2
Neutral	2	2.0
Frequent	61	63.0
Very frequent	12	12.4
Total	97	100.0

4.3.4.3 Gangs and Vigilantism

Table 7 shows that gangs and vigilantism was frequent as cited among 18.2 % of the sample, 19.6 % were very frequent, 55.7 % were frequent, 4.1 % were neutral, 1.0 % were less frequent and 10.3 % were least frequent.

"The youth lack dreams, visons and goals so they can be easily swayed and influenced to join gangs" (Questionnaire Response)

"The youth are attracted to gangs because they can get money from joining these gangs...
the gangs are involved in extorting money from business people for "protection" and
also rom the matatu business" (Questionnaire Response)

Table 7: Youth Involvement in Gangs and Vigilantism

	Frequency	Percent
Least frequent	10	10.3
Less frequent	1	1.0
Neutral	4	4.1
Frequent	54	55.7
Very frequent	19	19.6
Total	97	100.0

4.3.4.4 Armed Robbery

In terms of youth involvement in armed robbery, 7.2 % were least frequent, 13.4 % were less frequent and 11.3 % were neutral, 28.0 % were frequent, 40.2 % were very frequent whereas 18.2 % were not applicable responses as presented in Table 8. The increase in armed robbery has been influenced by the availability and access to small and light weapons. These findings support the United Nations-Habitat study which found that 37 % of the population had been victims of robbery with a firearm or weapon (Stravou, 2002). According to survey respondents,

"The youth are involved in armed robbery mostly because of the level of resistance of the victims. Initially they used to mug and /or snatch, but now they are using arms to threaten the victims" (Questionnaire Response)

The youth are engaged in robbery because most of them are not learned and they dropped from school at a very young age so they don't have any form of education to help them look for employment (Questionnaire Response)

"The under aged youth who engage in this crimes often use the weapons in order to intimidate the victims who may be bigger in build than them and are more likely to fight them off... and also to get respect from the victims" (Key Informant Respondent)

Table 8: Youth Involvement in Armed Robbery

	Frequency	Percent
Least frequent	7	7.2
Less frequent	13	13.4
Neutral	11	11.3
Frequent	27	28.0
Very frequent	39	40.2
Total	97	100.0

4.3.4.5 Pick-pocketing

The study results show that pick-pocketing among the youth was frequent in the Pumwani-Majengo ward as shown by 23.7 %, 46.4 % were very frequent, 12.4 % were neutral and 17.5 % were least frequent as shown in Table 9. Pick-pocketing was most associated with use of the public transport systems. The majority of urban resident rely on the public transport system which is associated with large human traffic at peak hours of the morning and the evening when most of these crimes are committed.

Table 9: Youth Involvement in Pick-Pocketing

	Frequency	Percent
Least frequent	17	17.5
Neutral	12	12.4
Frequent	23	23.7
Very frequent	45	46.4
Total	97	100.0

4.3.4.6 Sexual Crimes

According to the responses, sexual crimes case were also reported to be among the crimes that youth were engaged in. as shown in Table 10, 9.1 % were neutral, 18.2 % were frequent, 45.5 % were very frequent and 18.2 % were not applicable. Tis findings are in contrast with IEA (2010) statistics that show that sexual crimes have been decreasing of 2007.

However, as of 2005, Nairobi had the second least reported cases of sexual crimes at 7 % compared with the highest which was Rift Valley with 28 % of sexual crimes reported among the eight provinces (IEA, 2010). However, the real situation may not be known on the sexual crime incidences for most of them go unreported. These crimes are especially common when youth are engaged in drinking where study participants indicated that they have witnessed situation where women have been drugged or too intoxicated and are sexually assaulted by their company.

Table 10: Youth Involvement in Sexual Crimes

	Frequency	Percent
Neutral	1	9.1
Frequent	2	18.2
Very frequent	5	45.5
Not applicable	2	18.2
Total	97	100.0

4.3.4.7 Muggings

There was evidence to suggest that youth also engaged in muggings which were reported as very frequent by 65.0 % of the sample, 22.7 % were frequent, 8.2 % reported that it was neutral and 4.1 % were less frequent as illustrated in Table 11. Muggings often occur during the peak hours of the morning and evening when majority of the urban population is heading to work or getting home from work.

Anans and Tadwiri (2006) note that public transportation contributes to city hardships as a result of expensive cost of travel, fares as well as the use of the means to perpetuate criminal activities in the cities. This according to the World Bank, (2001) and (1999) affects most women that travel at peak periods; particularly in the night. The crime victimization survey found that 82 % of young people who were arrested reported having been mugged (Stravrou, 2002). According to a respondent;

"This is the most occurring incidence of crime.... Nowadays they can even do it during the day... there was a time it was also shown on the television... after that time it stopped for a while but then the police sat back it has returned"

"these muggings are easy to commit as they are done during peak hours when the streets are crowded where one may snatch your belongings and disappear in the crowd... the people here also keep away from the scene and may be reluctant to assists you"

Table 11: Muggings

	Frequency	Percent
Less frequent	4	4.1
Neutral	8	8.2
Frequent	22	22.7
Very frequent	63	65.0
Total	97	100.0

4.4 Factors Contributing To Youth Crime

According to key informants interviewed for the study, the study was able to report the different factors identified as determining the participation and involvement of youth in crime. The lack of education opportunities and employment was the most mentioned factor contributing to youth engaging in criminal activities. The Population Reference Bureau (2006) reports that among poor urban youth, an even smaller proportion has received secondary education, while a great many have never completed primary school. According to a key informant;

"Lack of employment and guidance from the parents and society at large" (Key Informant)

These findings are similar to those of the Security Research and Information Centre (SRIC) who report that the causes of youth engagement in criminal activities was due to unemployment (although some criminals believe they are working when they engage in crime); idleness; peer pressure to live a particular type of lifestyle; drop out from schools; inadequate parenting where parents defend wayward children such as some parents bribe police to release arrested children (SRIC, 2010). According to the United Nations (2004) most crimes committed by young people in Kenya are financially motivated.

Similarly, Ndikaru (2011) found that topping the list on the causes of crime was the issue of high level of unemployment among the youth. This was attributed to the fact that most youth had finished or dropped out of school, and with no gainful employment, they resorted to criminal activities to make a living.

The study also showed that the age at which the youth engaged in crime was also a factor. The findings suggest that the relatively younger youth are the most commonly involved in crime. Accruing to the respondents the youth engaged in the crimes were more often less than 18 years

"These crimes are mainly done with the under aged youth which puts them at risks of losing their lives" (questionnaire respondent)

The cooperation between the perpetrators of crime and the police was also highlighted as a factor which promoted youth involvement in crime.

"The association between the youth committing the crime and the police should be put in the limelight, some of them cooperate with the youth

"Police should stop cooperating with the youth in order to reduce the rate of crime"

Unemployment was also cited as a contributing factor to the youth turning to crime as a source of income.

"Many youth are engaging in crime as a result of lack of employment and the low education levels among the youth, it is a growing trend within the area within the years"

The main reason why the youth engage in crime is because of lack of employment opportunities. Sometimes the youth committing the crimes in Majengo ward are from other communities"

The lack of trust between the community and the administration also highlighted as contributing factor in the increase of youth crime in the area.

"The government and the community should work together to fight it and there should be trust in the police in case you report a crime no information should reach the public"

"the crimes that youth are involved in is due to idleness, social class and lack of dreams; the among of time that the youth have is too much thus they are less focused and bored so find time to engage in crime; dreams aren't being fulfilled into reality because of discouragement in the family (unit of society) is also lacking" (Questionnaire Response)

4.5 Approaches and Strategies Adopted to Reduce Youth Crime

There are various strategies adopted in order to reduce youth crime in the Pumwani-Majengo ward. The key informant interview revealed several strategies that were identified by the respondents as an approach to reduce youth crime;

Establishment of more police posts within the area (e.g. California police post).

Church employ highly sophisticated gatekeepers (e.g. First Force)

The first force and others are sometimes reinforced by the administrative police from the Pumwani D.O's camp; the existing (ACK St. John's community centre) co-operates with foreign agencies to help in curbing crime" (Key Informant – NGO Representative)

Key informants also revealed that there was need for cooperation between the different stakeholders in order to effectively address the problem of youth crime. According to a key informant;

Co-operating with foreign agencies to document research based reports.

Govt. has sponsored office that deals with youth initiative programmes. (D.Os office; the above sponsors seminars to change community interpersonal relationships (anti – radicalization seminars) etc.

The area also relies on community policing a lot (Key informant – Administrative Officer)

"The elderly in the community are trying to handle or engage the administration" (Questionnaire Response)

There are different roles and responsibilities that stakeholders can play in assisting the reduction of youth crime, these included; the Role of Government, NGOs and community in reducing crime

"Enhance service delivery to the youth ensures that the youth needs are prioritized, increase budget allocation; Ensure that youth friendly policies are formulated and enforce existing ones e.g. the youth policy sports policy and the constitutional provisions on right of youth; Create more employment opportunities for the youth both in formal and informal sector; Ensure that the youth are equipped with practical skills that will enable them obtain job opportunities and Strengthen provision of life skills to both the youth and their care givers in order to ensure that they access active values at early stages of their lives" (Key Informant – Religious Leader)

There is consensus that the problem of youth engagement in crime is real in urban Kenya. However, Even though youth crime and violence is a problem in Kenya, little has been done in terms of interventions to combat this issue (United Nations, 2004). According to a respondent;

"The issue of youth involvement in crime can be dealt with if the community, churches and the government work together" (Questionnaire Response).

The reduction of youth crime could also be improved if the community at large could stop victimizing youth. The perception that all youth are engaged in crime also plays as a challenges to create effective programs for fighting youth crime. According to a respondent;

"The government has to stop stigmatizing innocent youths with the perception that every youth is a thief; Youths should be empowered; The government should fulfill their pledge of creating job opportunities for all youths; The community should help by not hiding or sitting with the criminals; Government and non-government organizations should create seminars and workshops as regular as possible to teach youths on non-formal work such as bead work and soap making" (Key Informant – Youth Leaders)

"Community policing has also been used but this has not been able to materialize, the police have tried however to no avail. The use of informants has also not materialized"

The study found evidence that there are programs in the community which are geared towards improving the lives of the youth. However, there were challenges faced with this programs and as such were not as effective.

"More needs to be done, presently the church is trying but they need to put more effort in the programs. Involve more youth in running the community based programs rather than have the old leading. Change is good as lost and the youth need real change not talk"

(Questionnaire Response)

The involvement of youth in self-engagement projects have also been initiated in the community to divert youth from the streets to engaged work. According to a respondent;

"Projects have been set in place. For instance car wash which the youth can at least benefit from; by coming up with projects or organization where they can employ the youth. This will enable them not to be idle; the youth should be natured and educated so that they can know what they are gifted in" (Key Informant)

Sommers (2006) however notes that although there are development programs and initiatives to assist the youth in urban African cities, Unfortunately, most youth programs in Africa are poorly evaluated, and some are not evaluated at all.2 It is thus not often clear whether or how particular programs succeed or fail.

4.6 Summary

This chapter presented the data analysis and interpretations process of the study. This included presenting the data in chart, figures and tables which were complemented by the researchers' interpretation. The quantitative data was presented in the graphical representations whereas the qualitative data was presented in prose as provided by the study respondents in the open-ended questions and the key informant interviews.

CHAPTER FIVE: SUMMARY, CONCLUSION AND RECOMMENDATIONS

5.1 Introduction

The chapter of the study presents the summary of the study, discussion of the study findings and a conclusion of the research findings. The researcher also makes recommendation based on the study findings while also making recommendations for areas of further study.

5.2 Summary of the Findings

The study explored the involvement of youth in criminal activities and focused its investigation to the Pumwani-Majengo ward. The study was guided by three specific objectives which included; to determine the types of criminal activities that youth are involved in Pumwani ward; to determine the influence of background, socio-economic and demographic factors on youth participation in crime in Pumwani ward and to identify approaches and strategies adopted to reduce youth participation in crime in Pumwani ward. The study adopted the anomie-strain theory and the conflict Marxist theories to guide the study. The researcher adopted quantitative and qualitative approaches of data collection which was the questionnaire and the key informant interview schedule. The questionnaire was administered among the youth sample whom were sampled through the cluster sampling procedure of the 5 villages in the Pumwani-Majengo ward. The questionnaires were administered to 10 members of the youth population and the researcher was able to complete five key informants.

5.2.1 Types of criminal activities are youth involved in

The study revealed that there was an increase in the rate of crime in the Pumwani-Majengo ward, the study results also showed that there was very high engagement of the youth in criminal activities. In regard to the form of crimes that youth engaged in, armed robbery was cited as the most occurring. The use of weapons was meant to intimidate the victims and create fear for the victims and members of the community not to fight back. In the past, when the criminals were not armed the victims would fight back or scream for help which would be forthcoming from the public. Armed robbery incidences were

also largely reported as involving small arms which have proliferated in the informal settlements within Nairobi and other larger cities in Kenya. The respondents of the study also shed light on the issue that there was cooperation between the youth and the police. The police were blamed for facilitating the youth in commission of crimes as they would be reported and no action would be taken. There were reports from the study participants that the police also benefited from the commissions of crime.

5.2.2 Influence of Socio - Demographic Factors on Youth Participation in Crime

The engagement of youth crime in the Pumwani-Majengo Ward was found to have increased with relatively younger youth engaging in violent criminal activities. The study revealed that the youth engaged in crime were also under age, that is, below the age of 18 years. This was also associated with the joining of gangs and vigilantism groups at a young age at which the youth and children are impressionable. The study participants also blamed the parents and society at large of being complacent with the state of youth in the Pumwani-Majengo ward. The number of male youth dropping out of secondary school was mentioned as a challenge. The idleness associated with dropping out of school also led to the breakdown of families where youth were kicked out of their homes and had to find a means of survival and therefore engaged in criminal activities.

5.2.3 Approaches and Strategies Adopted to Reduce Youth Crime

The study sought to determine the approaches and strategies adopted by the community and other stakeholders to reduce youth crime. The strategy of community policing was mentioned as strategy that was implemented but wasn't effective in addressing the crime issue. There was also mention of self-help programs that were initiated in the community that had positive impact of providing employment for youth thus reducing their idleness. The presence of NGOs activity to ameliorate the challenges facing youth was also mentioned. These programs provided an avenue through which disadvantaged youth could get basic skill training and acquire entry level jobs. The religious organisations also were involved in providing mentorship programs to reach youth out of criminal activities.

5.3 Conclusion

A large proportion of young adults and a rapid rate of growth in the working-age population exacerbates unemployment, prolongs dependency on parents, diminishes self-esteem and fuels frustrations, which increase the likelihood of violence or conflict. Employment marks an important transition period for young people and it is characterized by independence, increased responsibility and active participation in national building as well as social development. The study concludes that unemployment is the most significant factor contributing to youth crime in urban areas.

The study concludes that youth crimes have also intensified in nature, this has been influence by the availability of small arms in the country. The issue is also influenced by the resistance that has been observed among the victims. Victims of urban crimes have also in recent times been engaging the criminals. The likelihood that the criminals are not armed the victims are more likely to attempt to fight off the criminals.

The study concludes that there are attempts to dissuade the urban youth from engaging in criminal activities. These have included initiatives such as the community policing initiatives. Although not very effective there are instances where the public has provided information to police regarding crimes in the areas. However, the study also concludes that there is the challenge of trust between the public and the police. This state of affairs has also contributed to youth engaging in armed robberies as they recognize the police as complacent. Glaring concerns beyond education and unemployment where national strategies must be sought in order to holistically tackle youth challenges.

5.4 Recommendations

The researcher recommends that there be more efforts towards promoting cooperation between security agents and the community. This efforts should seek to empower the community policing initiated by the Kenya police which have now become defunct in majority of the metropolitan areas. Majority of the criminals were from the Pumwani-Majengo areas and from the study participants most of them were known. However, the confidentiality of informants wasn't guaranteed by the police and the public were therefore reluctant to provide any helpful information. The study also recommends

empowerment of youth who have dropped out of school or wayward youth to provide an alternative direction other than engaging in criminal activities. The engagement of the youth themselves in these initiative would be more productive rather than enforcing programs on the youth. The sentiments of hopelessness among the youth can be generated to positive energy through communication. According to study participant's such issues as the victimization of youth was also a detriment to the efforts of reducing youth crime.

5.5 Areas of further Study

The researcher recommends for further study

- The researcher recommends for further study on youth engagement in crime on a
 regional and national basis to establish crime trends and factors influencing crime.
 The study was limited to the Pumwani-Majengo Ward but there is need for a
 further and extensive study in order to address Glaring concerns beyond education
 and unemployment where national strategies must be sought in order to
 holistically tackle youth challenges.
- 2. The researcher recommends for further study on the socio-economic influence on youth participation in crime comparing urban and rural areas. This research could focus more on the empowerment of youth in terms of education, training and employment opportunities in their community.
- 3. The researcher recommends for further research on community initiatives in reducing youth engagement in crime. There is evidence of research on initiatives supported by NGOs and external actors. However, there is need to evaluate the programs initiated by the community in reducing youth crime in Pumwani-Majengo ward.

REFERENCES

- Adebayo, A. A. (2013). Youths' unemployment and crime in Nigeria: A nexus and implications for national development. *International journal of sociology and anthropology*, 5 (8), 350-357
- African Population and Health Research Centre (APHRC, 2002) Nairobi, Kenya
- Agbor, J., Taiwo, O. & Smith, J. (2012). Sub-Saharan Africa's Youth Bulge: A Demographic Dividend or Disaster? New York. The Brookings Institution
- Agnew, R. (1985). A revised strain theory of delinquency. Criminology, 22(3), 421-440.
- Agnew, R. (1989). A longitudinal test of the revised strain theory. Journal of Qualitative *Criminology*, 5, 373-386.
- Agnew, R. (1992). Foundation for a general strain theory of crime and delinquency. *Criminology*, 30, 47-87.
- Agnew, R. (2001). *Juvenile delinquency: Causes and control*. Los Angeles, CA: Roxbury Publishing Company
- Akers, R. L. (2000). *Criminological Theories: Introduction, Evaluation, and Application.* (3rd edition). Los Angeles, CA: Roxbury Publishing Co
- Anand, A. & Tiwari, G. (2006). "A gendered Perspective of Shelter-transport-livelihood link: The case of poor women in Delhi", *Transport Reviews*, Vol. 26, No.1, pp.63-80
- Aning, K. (2003). Small Arms and Crime in Africa: The Ghana Case. Background paper. Geneva: Small Arms Survey.
- Ansell, N. (2005). Children, youth and development. New York: Routledge.
- Atanga, M. (2003). Small arms and Criminality in Cameroon. Background paper. Geneva: Small Arms Survey.
- Awuondo, C. O. (1993). *Introduction to Sociology*. Nairobi: Basic Books limited.
- Barnes, A., & Ephross, P. (1994). The impacts of hate violence on victims. Emotional and behavioural responses to attacks. *Social Work*, 39(3): 247-251.
- Barron, S. W. (2004). General strain, street youth and crime: A test of Agnew's revised theory. *Criminology*, 42, 457-570.

- Bonger, W. A. (1916). *Criminality and economic conditions* (F. H. Norcross, Trans.). Boston: Little, Brown.
- Britt, C. (1994). "Crime and Unemployment among Youths in the United States, 1958-1990". *American Journal of Economics and Sociology*, pp. 99-109.
- Broidy, L. M. (2001). A test of general strain theory. Criminology, 39, 9-27.
- Buonanno, P. (2003). "The Socioeconomic Determinants of Crime. A Review of the Literature". Working Paper No.63, Dipartimento di Economia Politica Università degli Studi di Milano Bicocca
- Burns, N. and Grove, S. K. (2001). *Understanding Nursing Research*. (2nd edn). Philadelphia: W.B. Saunders Company.
- Cantor, D. & K. C. Land (1985). "Unemployment and crime rates in the post-World War II U.S.: A theoretical and empirical analysis". *American Sociological Review*, 50, 317-332
- Capowich, G. E., Mazerolle, P., & Piquero, A. (2000). General strain theory, situational anger, and social networks: An assessment of conditioning influences. *Journal of Criminal Justice*, 29, 445-461.
- Central Bureau of Statistics, Ministry of Planning and National Development (2003).

 Geographic Dimensions of Well-Being in Kenya: Where are the Poor? From Districts to Locations, Volume 1, the Regal Press Ltd., Nairobi, Kenya
- Chambliss, W. J. (1976). Functional and conflict theories of crime: The heritage of Emile Durkheim and Karl Marx. In W. J. Chambliss & M. Mankoff (Eds.), *Whose law what order?* (pp. 1–28). New York, NY: Wiley
- Cities Alliance (2014). *Nairobi inventory*. [Online]. Available: http://www.citiesalliance.org/sites/citiesalliance.org/files/CA_Docs/resources/Nairobi%20Inventory/NairobiInventory_fullversion.pdf
- Cloward, R. A., & Ohlin, L. E. (1960). *Delinquency and opportunity*. New York: Free Press.
- Cohen, A. K. (1955). Delinquent boys. New York, NY: Free-Press.
- Collis, J. & Hussey, R. (2003). *Business Research: a practical guide for undergraduate and postgraduate student.* (2nd edition). Basingstoke, UK: Palgrave Macmillan.

- Commonwealth Human Rights Initiative (2006). *The Police, the People, the Politics:*Police Accountability in Kenya. Nairobi: Commonwealth Human Rights Initiative
- Corman, H., Joyce, T. & Lovitch, N. (1987). "Crime, deterrence, and the business cycle in New York: A VAR approach". *The Review of Economics and Statistics*, Vol. 69, No. 4, pp. 695-700.
- Creswell, J. W. (1999). *Mixed-method research: Introduction and application*. In G. J. Cizek (Ed.), Handbook of Educational Policy. San Diego: Academic Press
- De Oliveira, A. (2003). "Violence in the Capital of Brazil: An Analysis Based on the Economic Model of Crime". Department of Economics University of Brasilia WP 295.
- De Vos, A. S., Strydom, H., Fouche, C. B. & Delport, C. S. L. (2001. Research at grass roots: for the social sciences and human service professions. Pretoria: Van Schaik Publishers
- Denscombe, M. (2002). Ground Rules for Good Research, Open University Press.

 Maidenhead
- Dritsakis, N. & Gkanas, A. (2007). The effect of socioeconomic determinants on crime rates: An empirical research in the case of Greece with cointegration analysis.

 Department of Applied Informatics. University of Macedonia
- Durkheim, E. (1951). Suicide: a Study in sociology, trans. John A. Spaulding and George Simpson. New York: Free Press. (Orig. pub. 1897).
- Edmark, K. (2005). "Unemployment and crime: Is there a connection?" *Scandinavian Journal of Economics*, Vol. 107, No. 2, pp. 353-373.
- Erickson, P.G. (2001) Drugs, Violence and Public Health What Does the Harm Reduction Approach Have to Offer?

 http://oldfraser.lexi.net/publications/books/drugpapers/UDErickson.pdf
- Fajnzylber, P., Lederman, D. & Loayza, N. (2002). "Inequality and Violent Crime" Journal of Law and Economics, 45 (2), 34-45
- Frilander, M., Lundine, J., Kutalek, D. & Likaka, L. (2014). New technologies for improving old public security challenges in Nairobi. [Online]. Available: www.igarape.org.br

- Funk, P. & P. Kugler, P. (2003). "Identifying efficient crime-combating policies by VAR models: The example of Switzerland". *Contemporary Economic Policy*, Vol. 21, No.4, pp. 525-538.
- Gilham, B. (2000). Case study research methods. Paston PrePress Ltd. London
- Gimode, E. A. (2001). An Anatomy of Violent Crime and Insecurity in Kenya: The Case of Nairobi. *Africa Development*, 25, (1, 2), pp. 295-335
- Guffey, M. E. & Loewy, D. (2009). Essentials of Business Communications. Cengage Learning. USA
- Hove, M., Ngwerume, E. T. & Muchemwa, C. (2013). The Urban Crisis in Sub-Saharan Africa: A Threat to Human Security and Sustainable Development. University of Zimbabwe
- Imrohoroglu, A., Merlo, A. and P. Rupert (2000). "On the Political Economy of Income Redistribution and Crime". *International Economic Review*, Vol. 41, pp. 1-25.
- Institute of Economic Affairs (2010). Youth fact book. Infinite Possibility Or Definite Disaster? Institute of Economic Affairs (IEA). Nairobi
- Institute of Economic Affairs (2011). Youth Research Compendium. Institute of Economic Affairs (IEA). Nairobi
- Johnson, H., Ollus, N. & Nevala, S. (2007). Violence against Women: An International Perspective. New York: Springer
- Jones, S. (2000). *Understanding Violent Crime*. Buckingham: Open University Press.
- Kabiru, C. W., Mojolam S. A., Beguy, D. & Okigbo, C. (2013). Growing Up at the "Margins": Concerns, Aspirations, and Expectations of Young People Living in Nairobi's Slums, *Journal of Research on Adolescence*, 23 (1), 81-94.
- Kakama, P. T. (1999). *Juvenile Justice in Uganda*, paper prepared for the Conference on "Juvenile Justice in Malawi, Time for Reform", 23–25 November.
- Kenya National Bureau of Statistics (2012). *Facts and figures 2012*. Kenya National Bureau of Statistics.
- Kibuka, P. E. (1979). Crime in African Countries In the international Review of criminals' policy No. 35. New York: United Nations Publications.

- Kumar, K. (1989). Conducting Key Informant Interviews in Developing Countries.

 Agency for International Development
- Macqueen, C. (1998). Getting Ahead in Tertiary Study. UNSW Press. Sydney, Australia.
- Makokha, C. M. (2008). Factors Influencing Male Delinquents to Commit Capital Offences: A case study of inmates in Kamiti Prison. Unpublished University of Nairobi M. A Project Paper.
- Mapunda, M. L. (2010). Youth unemployment and social policies -Resolving social conflict? The case of social policies for youth in Dar-es-Salaam, Tanzania. Graduate School of Development Studies. The Hague, Netherlands
- Maseko, J. S. (2009). Socialization of children and youth: Role of the home and the school. http://uir.unisa.ac.za/bitstream/handle/10500/2134/02Chapter2.pdf
- McMillan, J. H., & Schumacher, S. (2006). *Research in education: Evidence-Based Inquiry*. New York. Pearson Education, Inc.
- Melick, M. (2004). "The relationship between unemployment and crime". *The Park Place Economist*, Vol. 6, pp. 30-36.
- Merton, R. (1957) Social Theory and Social Structure. Glencoe, IL: The Free Press.
- Moser, C. & Moser, A. (2003). "Gender-based violence: a serious development constraint", Background Paper for the World. Bank Gender Unit,
- Moser, C. (2004). Urban violence and insecurity: an introductory roadmap. Environment & Urbanization.
- Muggah, R. & Del Frate, A. (2007). More Slums Equals More Violence: Reviewing Armed Violence and Urbanization in Africa. UNDP.
- Mugisha, F. (2006). School Enrolment among Urban Non-Slum, Slum and Rural Children in Kenya: Is the Urban Advantage Eroding? *International Journal of Educational Development* 26: 471–82.
- Muhammad, A. (2008). "Youth crime: Causes and remedies". Available at http://mpra.ub,unimuenchen.de/17223.
- Mushanga, T. (1974). Criminal Homicide in Uganda: A sociological study of violent deaths in Akole, Kigezi and Toro districts of Western Uganda. Nairobi: East African Literature Bureau.

- Ndikaru, T. (2011). Crime Causes and Victimization in Nairobi City Slums. *International Journal of Current Research*, 3 (12), 275-285
- Oculli, O. & Mwaguri, M. (2006). Rethinking Global Security: An African Perspective: Heinrich Boll Foundation; Nairobi
- Odufuwa, B. O. (2009). Gender and Safety in Public Transportation: An Explorative Study in Lagos Metropolis, Nigeria. Masters Course in Urban Management and Development. Erasmus University, Rotterdam
- Ojo, M. O. D. (2012) A Sociological Review of Issues on Juvenile Delinquency the Journal of International Social Research, 5 (21) 465-482
- Ombati, C. (2013). Ransom gangs hit Nairobi, says National Crime Research Centre report. Retrieved from http://www.standardmedia.co.ke/?articleID=2000092752
 January 23rd 2014
- Omboto, J. O., Ondiek, G. O. Odera, O. & Ayugi, M. E. (2012). Factors Influencing Youth Crime and Juvenile Delinquency. *International Journal of Research In Social Sciences*, 1 (2) 18-21
- Pelser, E., Burton, P. & Gondwe, L. (2004). Crimes of Need. ISS: Malawi National Victimization Survey. Pretoria: ISS
- Penal Reform International (2000), Juvenile Justice: International Standards and Overview of Main Issues, http://www.penalreform.org/
- Polit, D. F., Beck, C. T. and Hungler, B. P. (2001). *Essentials of Nursing Research: Methods, Appraisal, and Utilization* (5th Ed). Philadelphia: Lippincott.
- Population Reference Bureau (2006). *The World's Youth: 2006 Data Sheet.* Washington, DC: Population Reference Bureau.
- Prior, D. & Paris, A. (2005). Preventing Children's Involvement in Crime and Anti-Social Behaviour: A literature Review. *A paper produced for the National Evaluation of the Children's Fund* Institute of Applied Social. Studies University of Birmingham
- Pudney, S., Deadman, D. & D. Pyle (2000). "The Relationship between Crime, punishment and economic conditions: Is Reliable Inference Possible When

- Crimes Are Under-Recorded?" *Journal of the Royal Statistic Society Series A* (*Statistics in Society*), Vol. 163, No. 1, pp. 81-97.
- Raphael, S. & R. Winter-Ebmer, (2001). "Identifying the Effect of Unemployment on Crime". *The Journal of Law and Economics*, Vol. 44, pp. 259-283.
- Ritzer, G. (2000). Sociological Theory. Boston: McGraw-Hill.
- Rodgers, D. (2000), "Living in the shadow of death: violence, *pandillas* and social disintegration in contemporary urban Nicaragua", unpublished PhD dissertation, Department of Social Anthropology, University of Cambridge, UK.
- Sachdeva, J. K. (2009). Business Research Methodology. Global Media. Mumbai, India.
- Salagaev, A. (2003). "Juvenile delinquency". In World Youth Report 2003: The Global Situation of Youth. New York: United Nations.
- Sanín, F. G. & Jaramillo, A. M. (n.d). Crime, (counter-) insurgency and the privatization of security: Case of Medellín, Colombia.
- Schönteich, M. & Louw, C. (2001). Crime in South Africa: A country and cities profile.

 Crime and Justice Programme, Institute for Security Studies. Occasional Paper No 49 2001
- Seale, C, (ed) (2004). Researching Society and Culture, London: Sage publications Ltd.
- Shaw, M. (1995). Partners in crime? Crime, political transition and changing forms of policing control, Research report 39, June 1995, Centre for Policy Studies, Johannesburg.
- Shaw, M., van Dijk, J. & Rhomberg, W. (2003). Determining Trends in Global Crime and Justice: An Overview of Results from the United Nations Surveys of Crime Trends and Operations of Criminal Justice Systems. Forum on Crime and Society, vol. 3, Nos. 1 and 2, pp. 35-63
- Small Arms Survey. (2007). Small Arms Survey: Guns and the City. Cambridge: Cambridge University Press.
- Smith, D. J. (2005). Youth crime and conduct disorders, in M Rutter & D J Smith (eds), Psychological disorders in young people: Time trends and their correlates, Chichester, Wiley.

- Sommers, M. (2006). *Youth and Conflict: A Brief Review of Available Literature*. Washington, DC: Education Development Center and USAID.
- SRIC (2010). *Report: An Overview of Crime incidents in Nairobi Region*. Security Research and Information Centre (SRIC)
- Stavrou, A. (2002). Crime in Nairobi City. Nairobi: UN HABITAT.
- Strauss, A. & Corbin, J. (1998). Basics of Qualitative Research: Techniques and Procedures for Developing Grounded Theory, (2nd Ed). Thousand Oaks: Sage Publications, Inc.
- Super, G. (1999), Article 40, African Focus: Juvenile Justice in Namibia Vol 1, May 6–7; also Dickson-Tetteh, K. and Ladha, S. (2000), South African Health Review, www.rhru.co.za
- Taylor, I., Walton, P., & Young, J. (1974). *The new criminology: For a social theory of deviance*. New York: Harper and Row.
- The Kenya Police (2010). Annual Crime Report. Nairobi
- Tume, A. R. (2010). Factors influencing urban crime: the case of Nakuru town, Kenya. Unpublished thesis. University of Nairobi.
- UN-Habitat (2004). State of the World's Cities: Trends in Sub Saharan Africa: Urbanization & Metropolitanization. United Nations
- URT (2008). National Employment policy, pp.2-3, Dar es Salaam
- Van der Spuy, E. & Röntsch, R. (2008). Police and crime prevention in Africa: a brief appraisal of structures, policies and practices. Center of Criminology
- Varshney, A. (2002), *Ethnic Conflict and Civic Life: Hindus and Muslims in India*, Yale University. Press, New Haven and London.
- Wairagu, F., Kimenju, J. & Singo, M. (2004). *Private Security in Kenya:* Security Research and Information Centre.
- Watson-Thompson, J., Fawcett, S. B. & Schultz, J. A. (2008). A Framework for Community Mobilization to Promote Healthy Youth Development. *Am J Prev Med*, 34(3), 72–8 1.
- Welman, J. C. & Kruger, S. J. (2004). *Research Methodology*. Cape Town, South Africa: Oxford University Press.

- World Bank (2008). Kenya Poverty and Inequality Assessment Volume I: Synthesis
 Report. Poverty Reduction and Economic Management Unit, Africa Region. The
 World Bank, Washington.
- World Bank. (1999). "Gender and Transport: A Rationale for Action", the World Bank Prem-Notes, No. 14,
- World Bank. (2002). "Cities on the Move: A World Bank Urban Transport Strategy Review", the World Bank, Washington.

APPENDICES

APPENDIX I: QUESTIONNAIRE FOR YOUTH

Section 1: Socio-Economic and Background Characteristics

1.	Gender?			
Male		()	
Female		()	
2.	Age?			
Less tha	an 18	()	
19-22		()	
23-26		()	
27- 31		()	
Above 3	31 year	()	
3.	Level of education			
Primary	1	()	
Seconda	ary	()	
College	:	()	
Univers	sity	()	
4.	Who do you live with	ı?		
Self		()	
Parents		()	
Siblings	S	()	
Friends		()	

5. What is the size of the household?

Less than 2 persons	()
3 – 5 persons	()
6 - 8 persons	()
More than 8 persons	()
6. Are you employed	?
Yes	()
No	()
7. If yes, what is the	form of employment?
Self-employed	()
Working for others	()
Permanent	()
Contractual	()
Casual	()
Other (Specify)	
8. How long have yo	u lived in Pumwani-Majengo Ward?
Less than 5 years	()
5-10 years	()
More than 10 Years	()
Section 2: Types and Fo	rms of Criminal Activities Are Youth Involved In
9. In the last year has	s the rate of crime in youth (?)
Increased	()
Reduced	()
Remained the same	()
I don't know	()

10. Did youth participa	te in any for	m of crime	??			
Yes	()					
No	()					
11. What are the forms	of crime tha	nt youth are	e engaged i	n Pumwa	ni-Majen	go Ward?
Burglary	()					
Assaults	()					
Gangs and Vigilantisms	()					
Armed robbery	()					
Pick-pocketing	()					
Other (Specify)						
12. Please, rank the n	-					(1 = Least)
12. Please, rank the n Frequent, 2 = Less Frequen Types of crime	-					Very frequent
Frequent, 2 = Less Frequen	-	al, 4 = Free	quent, 5 =	Very Free	quent)	
Frequent, 2 = Less Frequen Types of crime	-	al, 4 = Free	quent, 5 =	Very Free	quent)	
Types of crime Burglary	-	al, 4 = Free	quent, 5 =	Very Free	quent)	
Types of crime Burglary Assaults	-	al, 4 = Free	quent, 5 =	Very Free	quent)	
Types of crime Burglary Assaults Gangs and Vigilantisms	-	al, 4 = Free	quent, 5 =	Very Free	quent)	
Types of crime Burglary Assaults Gangs and Vigilantisms Armed robbery	-	al, 4 = Free	quent, 5 =	Very Free	quent)	

Section 3: Approaches and Strategies Adopted to Reduce Youth Crime
14. What are the approaches adopted to reduce youth crime in Pumwani-Majengo Ward?
15. Who are involved in this efforts and initiatives?
16. Any other comments do you have that you think are important for the study?

Thank you for your cooperation

APPENDIX II: KEY INFORMANT INTERVIEW GUIDE

1.	What are the factors contributing to youth crime in Pumwani-Majengo ward?
2.	What are the major forms of crime that youth are engaged in?
3.	What efforts have been put in place to deal with youth crime?
4.	What role has the government, non-government organisations and the community has to play in reducing youth crime?
5.	Any other comments that we may not have discussed that in your opinion are important for this research?