# AN EVALUATION OF PERCEPTIONS ON MAINTENANCE HAEMODIALYSIS SERVICES IN A RESOURCE LIMITED SETTING: A QUALITY OF CARE SURVEY

# DR. KARIUKI, HAZEL WANJIKU

H58/74900/2014

MBChB. (UoN)

A DISSERTATION SUBMITTED IN PART FULFILLMENT OF THE REQUIREMENTS FOR AWARD OF THE DEGREE OF MASTER OF MEDICINE IN INTERNAL MEDICINE OF THE UNIVERSITY OF NAIROBI

## **DECLARATION OF ORIGINALITY**

Name of the student Dr. Hazel Wanjiku Kariuki

**Registration Number** H58/74900/2014

College of Health Sciences

**School** School of Medicine

**Department** Department of Clinical Medicine and Therapeutics

Course name Master of Medicine in Internal Medicine

**Title of the work** An evaluation of perception on maintenance hemodialysis services in

a resource limited setting3: A quality of care survey.

# **DECLARATION**

I understand what plagiarism is and I am aware of the University's policy in this regard.

I declare that this dissertation is my original work and has not been submitted elsewhere for examination, award of a degree or application. Where other people's work or my own work has been used, this has properly been acknowledged and referenced in accordance with University of Nairobi's requirements.

I have not sought or used the services of any professional agencies to produce this work.

I have not allowed, and shall not allow anyone to copy my work with the intention of passing it off as his/her own work.

I understand that any false claim in respect of this work shall result in disciplinary action, in accordance with University plagiarism policy.

Signature	Date
3181101011	2000

# APPROVAL BY SUPERVISORS

This dissertation has been submitted my full approval as a supervisor		
PROF. E. AMAYO M.B.Ch.B, M.Med		
PROFESSOR, DEPARTMENT OF CLINICAL MEDICINE AND THERAPEUTICS, UoN		
CONSULTANT PHYSICIAN & NEUROLOGIST		
SIGNED: DATE:		
This dissertation has been submitted my full approval as a supervisor		
PROF. J. KAYIMA M.B.Ch.B, M.Med		
ASSOCIATE PROFESSOR, DEPARTMENT OF CLINICAL MEDICINE AND		
THERAPEUTICS, UoN		
CONSULTANT PHYSICIAN & NEPHROLOGIST		
SIGNED: DATE:		

This dissertation has been submitted my full approval as a supervisor
DR. J.O. WERE M.B. Ch. B, M.Med
SENIOR LECTURER, DEPARTMENT OF CLINICAL MEDICINE AND
THERAPEUTICS, UoN
CONSULTANT PHYSICIAN & NEPHROLOGIST
SIGNED: DATE:
This dissertation has been submitted my full approval as a supervisor
DR. J. NGIGI M.B. Ch. B, M.Med, FISN
HEAD OF DEPARTMENT, RENAL UNIT, KENYATTA NATIONAL HOSPITAL
CONSULTANT PHYSICIAN & NEPHROLOGIST
SIGNED: DATE:

# **ACKNOWLEGDEMENT**

To my Heavenly Father for the grace and strength to see this endeavor through to the end. I take this opportunity to offer my humble and sincere gratitude to the following people who made this study possible. My supervisors: Prof. Amayo, Prof. Kayima, Dr. Were and Dr. Ngigi for your guidance and supervision. My statistician, Philip Ayieko for your assistance with the analysis. To Sr. Nyarera and the staff of the Kenyatta National Hospital Renal Unit. To the staff at the Nakuru PGH Renal Unit and Machakos Level 5 Renal Unit. To all the patients who participated in the study. My family for their support, prayers and encouragement throughout my postgraduate studies.

# TABLE OF CONTENTS

AB\$1RAC1	1
CHAPTER ONE: INTRODUCTION	4
CHAPTER 2: LITERATURE REVIEW	6
2.1 BURDEN & IMPLICATIONS OF CKD WORLDWIDE	6
2.2 CHALLENGES IN THE PROVISION OF MAINTENANCE HEMODIALYSIS	8
2.3 THE IMPORTANCE OF EVALUATING HEALTH SERVICE DELIVERY	9
2.4 PATIENT CENTERED CARE	11
2.5 PATIENT EXPERIENCES	12
2.6 PATIENT SATISFACTION & PERSPECTIVES	13
2.7 APPROACHES TO MEASUREMENT OF PATIENT EXPERIENCES	14
2.8 THE IN-CENTRE HEMODIALYSIS CAHPS (ICH-CAHPS) SURVEY	15
2.9 PROVIDER PERSPECTIVE	16
2.10 STUDY RATIONALE	17
2.10.1 PROBLEM STATEMENT	17
2.10.2 STUDY JUSTIFICATION	18
2.11 RESEARCH QUESTION & OBJECTIVES	19
2.11.1 RESEARCH QUESTION	19
2.11.2 BROAD OBJECTIVE	19
2.11.3 SPECIFIC OBJECTIVES	19
2.11.4 SECONDARY OBJECTIVE	19
CHAPTER THREE: STUDY METHODS	20
3.1 STUDY DESIGN	20
3.2 STUDY AREA DESCRIPTION	20
3.3 SELECTION OF STUDY CENTRES	20
3.4 STUDY POPULATION	21
3.4.1 Inclusion Criteria	21
3.4.2 Exclusion Criteria	21
3.5 SAMPLE SIZE ESTIMATION	21
3.5.1 Sample size for Patients – Questionnaire based study	21

3.5.2 Stratification of sample to each study site	22
3.5.3 Sample size for providers for in-depth Interviews	22
3.6 SAMPLING METHOD	23
3.7 CASE DEFINITION	23
3.8 PARTICIPANT SCREENING & RECRUITMENT	23
3.9 DATA COLLECTION	24
3.10 STUDY TOOLS	25
3.11 INTERNAL CONSISTENCY RELIABILITY	26
3.12 DATA QUALITY CONTROL	27
3.13 DATA PROCESSING, STATISTICAL ANALYSIS AND INTERPRETATION	27
3.14: ETHICAL CONSIDERATONS	28
CHAPTER 4: RESULTS	29
4.1 SOCIO-DEMOGRAPHIC AND CLINICAL CHARACTERISTICS OF STUDY POPULATION	30
4.2 PATIENTS' RESPONSES TO THE THREE SUBSCALES	34
4.3 COMPARISON OF THE PROPORTION OF POSITIVE RESPONSES IN EACH SUBSCALES IN THE PARTICIPATING FACILITIES	37
4.4 REPRESENTATION OF PATIENTS' RECOMMENDATIONS FOR IMPROVEME HAEMODIALYSIS SERVICES	
4.5 CHECKLIST FOR RESOURCE AVAILABILITY	43
4.6 RESULTS OF KEY INFORMANT INTERVIEWS	45
4.6.1 CHALLENGES EXPERIENCED IN DELIVERY OF CARE TO PATIENTS ON HEMODIALYSIS	45
4.6.2 PROPOSED STRATEGIES TO OVERCOME CHALLENGES IN THE PROVISION HEMODIALYSIS SERVICES	
CHAPTER 5: DISCUSSION	52
5.1 CONCLUSION	58
5.2 RECOMMENDATIONS	59
5.3 LIMITATIONS	59
REFERENCES	59
APPENDIX I: CONSENT FORM	64
APPENDIX II: STUDY PROFORMA	66
APPENDIX III: STUDY TOOL	67

Your Doctors	67
The Dialysis Center Staff	68
The Dialysis Center	70
Treatment	71
APPENDIX IV: IN-DEPTH INTERVIEW GUIDE	73
APPENDIX V: CHECKLIST FOR RESOURCE AVAILABILITY	75

# LIST OF FIGURES

Figure 1: Conceptual Framework
Figure 2: Flowchart of regular maintenance hemodialysis patient recruitment29
Figure 3: Age distribution of ESRD patients on maintenance hemodialysis31
Figure 4: Sources of funds for regular maintenance hemodialysis
Figure 5: Duration on maintenance hemodialysis
Figure 6: Responses to items in the Doctors' Communication and Caring (DCC) subscale34
Figure 7: Response to items in the Quality of Dialysis Center Care and Operations (QDC) Subscale
35
Figure 8: Responses in the Providing Information to Patients (PIP) Subscale
Figure 9: Patients' recommendations for improvement in haemodialysis services in Machakos 40
Figure 10: Patients' recommendations for improvement in haemodialysis services in Nakuru41
Figure 11: Patients' recommendations for improvement in haemodialysis services in KNH42
LIST OF TABLES
Table 1: Internal Consistency Reliability
Table 2: Baseline characteristics of ESRD patients on maintenance hemodialysis30
Table 3: Proportion of positive responses to items in the Doctors' Communication and Caring
(DCC) subscale
Table 4: Proportion of positive responses to items in the Quality of Dialysis Center Care and
Operations (QDC) subscale
Table 5: Proportion of positive responses to items in the Providing Information to Patients (PIP)
subscale
Table 6: Checklist for comparison of resource availability in the three settings43
Table 7: Challenges encountered in health service provision to patients on maintenance
hemodialysis45
Table 8: Proposed strategies to overcome challenges encountered in the provision of maintenance
haemodialysis49

# TABLE OF ABBREVIATIONS

AKI Acute Kidney Injury

AUSDIAB Australian Diabetes, Obesity and lifestyle Study

CKD Chronic kidney disease

eGFR Estimated Glomerular filtration rate

ESRD End-stage renal disease

KHSSP Kenya Health Sector Strategic and Investment Plan

KNH Kenyatta National Hospital

LMICs Low & Middle income countries

MTRH Moi Teaching & Referral Hospital

NHANES National Health and Nutrition Examination Survey

NHSSP II 2<sup>nd</sup> National Health Sector Strategic Plan

NKF National Kidney Foundation

RRT Renal Replacement Therapy

SPSS Statistical Package for the social Sciences

UON University of Nairobi

USRDS US Renal Data System

# **ABSTRACT**

# **Background**

The provision of maintenance dialysis is challenging the world over, but more so in the developing world. The main contributor to this situation is the lack of standardization of practices and inequitable resource allocation, which affect quality of service provision in resource limited settings. There are several challenging aspects in the management of end stage renal disease patients on chronic dialysis that impact on individual patient outcomes. This study evaluates the perception of end stage renal disease patients and providers on the quality of maintenance hemodialysis services.

# Objective of the study

This study aimed to evaluate the perceptions on the quality of haemodialysis service provision among end-stage renal disease patients and providers at the Kenyatta National Hospital, Nakuru General ospital and Machakos Level 5 Hospital.

# Study design & Methodology

A descriptive cross-sectional hospital based study. The study employs a mixed method approach, incorporating both quantitative and qualitative methods. The tools for the study comprise a semi-structured questionnaire administered to ESRD patients, a guide for key informant interviews administered to providers, a simple checklist for resource

availability and participatory observation. A triangulated approach for analysis will be achieved by including the perspectives of ESRD patients and health care providers at three different study sites.

#### Results

144 patients with end-stage renal disease receiving regular maintenance hemodialysis, aged between 18 and 95 years, participated in the study. There were eighty nine males (61.8%) and fifty five females (38.2%), with a female-to-male ratio of 1:1.62. The mean age of the participants was  $48.3 \pm 16.5$  years. The mean duration of hemodialysis was  $20.8 \pm 25.9$  months. Approximately three quarters (76.6%) of the study participants had medical cover provided by the National Health Insurance Fund.

In the 5-item Doctors' Communication and Caring Domain (DCC), the positive response, i.e. always & usually, was selected most frequently to each question in the domain, ranging from 77.2 to 86.9%. In the 12-item Quality of Dialysis Center Care and Operations (QDC), the highest proportion of negative responses were to delays in being connected to machine, explanation of blood test results and handling problems that arose during dialysis. The top 3 recommendations given by patients were: Increase in dialysis machines, comprehensive NHIF funding and improvement in service delivery. Financial constraints, high patient burden and shortage of staff and machines were the main challenges to the provision of hemodialysis services according to the health service providers. The main interventions recommended were financial interventions, capacity building, on job training of nurses, referral and transplantation services.

# Conclusion

In this study patient and provider perceptions, as well as an assessment of resource availability were focal to the evaluation of the quality of maintenance haemodialysis services. Patient perception to the provision of services was positive overall. The aspects of care perceived negatively include: waiting time, explaining aspects of care and blood results in a way that is easy to comprehend and concerning doctors the amount of time spent with the patient. The recommendations proposed by patients and providers are all currently being implemented through the intervention of relevant stakeholders.

.

# **CHAPTER ONE: INTRODUCTION**

The modern era has seen a significant shift in the patterns of disease burden with an increase in chronic diseases; prominent among them is Chronic Kidney Disease (CKD). This shift has contributed to an increased strain on renal health care provision the world over, but more so in developing countries. From its debut in the 1940s, hemodialysis has been firmly established as a cornerstone in the conservative management of CKD.(1) Despite the gains made in the field of Renal Replacement Therapy (RRT), several challenges exist in its execution in the developing world; with special reference to Sub-Saharan Africa. Limitations in the provision of regular maintenance hemodialysis include paucity of well-equipped dialysis centers, lack of decentralization of renal health care services, poor staffing of existing facilities, lack of a critical mass of highly trained specialists and inadequate funding.(2) Globally, more than 100 countries with a combined population of more than a billion people, lack the capacity for chronic maintenance dialysis and renal transplant. Resultantly, more than 1 million deaths have been recorded annually from end stage renal disease.(3,4)

A priori assertions of the state of renal health care are now entirely backed by ample literature that explicitly highlights the challenges unique to these settings. These challenges cover a wide scope from hindrances to the access of quality hemodialysis to obstacles in the day-to-day provision of dialysis as a treatment modality in end-stage renal disease (ESRD).

Kenya is no exception to these challenges, with a notable increase in the burden of CKD and a resultant increase in the demand for renal health care and RRT. In-center hemodialysis is the main mode of RRT in the country. Like several other developing nations, Kenya lacks a national registry for patients undergoing maintenance dialysis in public facilities.(5) According to Ministry of Health estimates, approximately 1 million Kenyans suffer from kidney related diseases, and the figure has risen rapidly over the past decade. According to Bambgoye et al(6) the prevalence stands at 15.6 ESRD patients per million population in Kenya.

Following devolution of specialized health services to the counties, there were 49 dialysis units in public facilities across the country, 32 of which were fully operational by July 2017.(7) These include dialysis centers in Baringo, Bomet, Bungoma, Embu, Garissa, Homabay, Kakamega, Kericho, Kiambu, Kisii, Kisumu, Kitui, Kwale, Laikipia, Machakos, Meru, Mombasa, Muranga, Nakuru, Nandi, Narok, Nyamira, Nyandarua, Nyeri, Siaya, Taita – Taveta, Tharaka Nithi, Thika, Trans-Nzoia, Uasin Gishu and Vihiga; in addition to the national referral hospitals, Kenyatta National Hospital and Moi Teaching and Referral Hospital.

## **CHAPTER 2: LITERATURE REVIEW**

#### 2.1 BURDEN & IMPLICATIONS OF CKD WORLDWIDE

The prevalence of CKD in the United States (US) has been on the rise. The National Health and Nutrition Examination Surveys (NHANES) demonstrated an increase in prevalence of CKD with a rise in the estimates in the 1999-2004 survey compared to the 1988-1994, 13.1 per cent (95 % CI, 9.1 – 10.9) and 10.0 per cent (95% CI, 12.0-14.1), respectively. The surveys took into consideration a modest increase in micro albuminuria, as well as a rise in moderate to severely reduced estimated glomerular filtration rate (eGFR).(8) The NHANES III estimated the prevalence of CKD in adult US population at 11 per cent.(9) The Australian Diabetes, Obesity and Lifestyle (AusDiab) study showed the prevalence renal impairment among Australian adults was 12.1 per cent.(10)

Currently, CKD ranks the twelfth highest cause of mortality and the seventeenth highest cause of disability worldwide.(11) Along with the burden of disease an additional burden of the economic implications of RRT is imposed on individuals with ESRD, their families and communities. Nowhere is this brunt to this burden heavier than in resource limited settings within developing countries. The burden of CKD is on the rise among developing nations.(11)

The ultimate outcome of CKD is ESRD, the rate of progression is determined by individual risk factors and co-morbities.(12) The worldwide increase in diabetes and hypertension has contributed significantly to the rising levels of CKD.(13) According to Sumaili et al., in the Democratic Republic of Congo (DRC) estimates showed the prevalence of CKD was 44 per cent among individuals with hypertension and 39 per cent among individuals with diabetes.(14) India is currently on record for among the highest prevalence of

diabetes and hypertension worldwide(15), with diabetic nephropathy documented as the leading cause of CKD in this population.(16)

Nugent posits that the affluence of a nation has major bearings on the progression from CKD to ESRD, and the treatment modalities available. This has an impact on the significantly higher CKD stage mortality in low and middle income countries (LMICs).(11) Determination of the burden of disease in developing countries is challenging owing to the lack of renal registries, coupled with the lack of capacity for screening in all but the high risk groups for CKD.

The rising prevalence of chronic diseases (CDs) and CKD poses an immense burden on LMICs. Much of this burden is attributable to costly and long-term medical expenditures. With regards to RRT, less than 10 per cent of patients in developing countries gain access to treatment.(11) It is difficult to highlight the economic impact of disease owing to the lack of sufficient epidemiological evidence demonstrating CD burden, as well as a lack of cost of intervention studies in LMICs.(17) Lawrencia et al., reiterates that among the few studies on cost of dialysis, none exist in developing countries.(18)

There too exists a psychosocial burden on patients undergoing maintenance dialysis, as Kamau et al, points out that the Health-Related Quality of Life measures were reduced among the Kenyan population undergoing dialysis at a tertiary institution.(19)

#### 2.2 CHALLENGES IN THE PROVISION OF MAINTENANCE HEMODIALYSIS

Despite the burden of CKD and ESRD being 3 to 4 times higher in Africa, as compared to the developed world, the uptake of RRT remains poor.(20) These inherent difficulties in the provision of adequate and sustainable haemodialysis services stems from a lack of availability and accessibility of resources vital to service provision.

Bello points out that infrastructure is insufficient in most parts of Sub-Saharan Africa; and even where services are available, they remain inaccessible to the majority because of inequitable allocation of health resources.(20)

Several studies document the deficit of trained health care professionals (21,22) This has been in part attributed to few medical training institutions, with 12 among 53 African countries having one medical school and 11 having none.(20) It has also been credited to the constant rate of attrition of health and health- allied workers, who seek employment opportunities in developed countries. The practise of nephrology also has borne the brunt of this attrition.(22,23) According to The World Bank development indicators, low and middle income countries (LMICs) fall below the 2015 world average of physicians and nurses per 1000 people of 1.5 and 3.3, respectively.(24)

Kwalima et al. identifies adequacy of resources, i.e., health care providers as well as high cost as the main barriers to access to maintenance haemodialysis in resource limited settings.(25)

Ndambuki recommends that in order to ensure continued patient satisfaction, an increase in the numbers of dialysis centre staff as well as an increase in the availability of dialysis machines should be considered.(26)

#### 2.3 THE IMPORTANCE OF EVALUATING HEALTH SERVICE DELIVERY

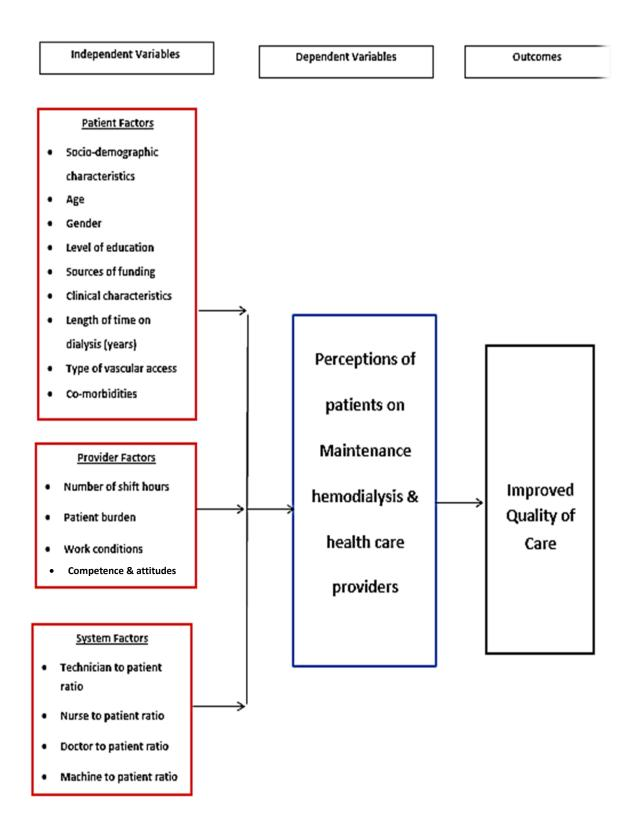
In spite of the vast challenges that hinder the provision of haemodialysis in resource-limited settings, an effort must be made to establish and consolidate quality of care practises. In order to achieve this objective a tradition of routine evaluation and monitoring must be inculcated in all aspects of health service delivery.

Groenewegen recognizes that the evaluation of health systems reaches beyond mere patient satisfaction. He posits that quality of care from the user's perspective is multifaceted, the significance is attached to aspects of care and patient experiences.(27) According to Shaller, systematic review and feedback is one of the main factors that promotes patient centered care.(28)

The report of the Auditor General published 2012 (29) propounded value insights at a time there was a lack of service delivery standards. The audit evaluated waiting time standards for the delivery of specialized services at the Kenyatta National Hospital. Renal services also came under scrutiny. The findings of the audit revealed that the low frequency of haemodialysis among ESRD patients was majorly attributable to inadequate equipment capacity. Following the recommendation made to increase the capacity of the dialysis unit, KNH procured three additional dialysis machines in 2011/2012 and budgeted for 5 more. Additionally, a new water treatment plant was installed in August 2009 and the maintenance of the old unit was undertaken in July 2010.

This illustration lends credence to a common axiom in health care quality improvement 'You cannot manage what you cannot measure.'- Peter Drucker.

**Figure 1: Conceptual Framework** 



#### 2.4 PATIENT CENTERED CARE

The field of medicine over years past has evolved to incorporate patients and their care givers in health care models. The International Alliance of Patients' Organizations (IAPO)(30), in its Declaration on Patient-Centered Healthcare, explicitly states that patient-centered health care systems should address patients' needs and preferences; thereby increasing the acceptability and cost effectiveness of the services. The IAPO(30) is currently the only global convention advocating for patient-centered health care globally. The declaration set out five core principles of patient-centred care: respect, choice and empowerment, access and support, patient involvement in health policy and information.

As defined by the Institute of Medicine, patient-centred care are practises that foster partnerships among health care practitioners, patients and caregivers, to ensure that patients' preferences and expectations are met; and that the patients' are furnished with the information they need to make informed decisions about their own health care. In the same publication, the Institute of Medicine regards patient-centred health care as one of six chasms in health care provision.(31) Epstein points out that patient-centred care is a quality of interpersonal, professional and organizational relationships.(32)

This approach has been found to improve outcome, as Stewart reiterates, patient-centred communication which creates common ground, where both the clinician and patient are involved. He also found that it had a positive impact on health status and amplified the efficiency of care.(33) Engelhardt et al. asserts that patient-centred care is fundamental to improved patient-physician relations and therefore portend better patient outcomes.(34)

#### 2.5 PATIENT EXPERIENCES

As defined by the Beryl Institute is 'the sum total of all interactions, shaped by an organisation's culture, that influence patient perceptions across the continuum of care.(35) The measurement of patient experience is important because it informs several aspects of patient care, ameliorates decision making, meets patients' expectations, as well as allowing for monitoring and evaluation of health care service provision.(36) Boulding et al., asserts that the measurement of patients' expectations can yield valuable information an organization to aid in improvement of service delivery and ultimately patient outcomes.(37)

As it stands, there lacks a consensus on how to adequately measure patient experience. According to Wiig et al., the appropriate tools for measuring and utilizing patient experiences, as a quality improvement initiative, are lacking. He argues that despite their existence, no meaningful utility can be derived from these measures.(38) Manary et al., corroborates this view. He aptly points out three areas of concern about patient reported measures. Firstly, he discounts patients' feedback on the grounds of credibility. In his view, the lack of objectivity arises from the patients' individual disposition and lack of medical expertise. Secondly, the measure is fraught with confounders that are often time remote from health service delivery; for instance the interpersonal relationship between patients and their caregivers. Thirdly, patient gratification by the fulfilment of a priori desires has the potential to bias the measure.(39)

In light of these arguments, a question is posed as to whether a measure of patients' experiences is achievable. In answer to this question, LaVela et al., proposes that the starting point of such an exercise would encompass the formulation of a standardized definition of patient experience, as well as the establishment of a set of measurable indicators.(40)

LaVela astutely observes that measure of patient experience has been further complicated by the several terms have been compared to, and described as synonymous with it. In some instances, quality of care has been equated to measurement of patient experiences; while in others, access to services has been associated with it. Some of the corresponding and potentially over-lapping patient-reported measures include: patient satisfaction, perceptions and preferences.(40)

#### 2.6 PATIENT SATISFACTION & PERSPECTIVES

LaVela et al., defines patient satisfaction as a *predominantly affective judgment formed by the* patient alone, influenced by internal and external factors. LaVela distinguishes this from perceived quality, which is by and large a cognitive assessment. Cronin et al. recapitulates this view by stating that patient satisfaction is not synonymous with patient perception. He opines that perceptions are drivers of satisfaction.(40)

Bleich et al., suggests that patient satisfaction with a health care system is influenced more by factors external to the health care system than by their experience of care as a patient. In her opinion measurements of satisfaction are limited in value as a basis for improvement of quality and cannot be considered an indicator in key health sector reform. In Bleich's view,(41) measures of experience assess the *responsiveness of a health care system*, a concept coined by the World Health Organization (WHO). (42)

LaVela et al, views patient perspectives as the orientation that determines the evaluation of experience. She proposes that a health care organization can seek to alter patient perceptions by scaling-up the quality of the actual services provided.(40) Cronin et al., points out that measures that seek to capture patients' perspectives on health service provision can be determinants of satisfaction, but cannot be equated with satisfaction.(43)

#### 2.7 APPROACHES TO MEASUREMENT OF PATIENT EXPERIENCES

According to LaVela et al., there are three approaches to measure patient experience: qualitative, quantitative and mixed-methods. LaVela cautions that in selecting an approach, due consideration should be given to the complexity and evolving nature of health care delivery systems. (40) The mixed method approach, which combines both qualitative and quantitative aspects, is recommended as it allows for a broader scope than would the application of a single method alone. Wisdom et al, defines mixed methods as the systematic integration of both qualitative and quantitative data within a process or system of enquiry. Such an approach results in better and more synergistic use of data.(44) The strength of mixed method approach lies in the principle of triangulation or cross-validation, which enables researcher to point out areas of convergence of data lending validity to findings. (40) According to Wisdom et al, an exploratory sequential design involving two phases, a preliminary quantitative and an ensuing qualitative, allows for further exploration of the quantitative data set. Additionally, mixed method approach can be utilized to construct survey designs with application of the exploratory sequential design. The main premise of the development of these surveys, as Wisdom points out, lies in the collection of qualitative exploratory data, which upon analysis form the basis of the formulation of psychometric tools that are adapted to the intended study population. Mixed methods are advantageous as they reflect the participant's standpoint, provide methodological flexibility, and further more allow for the collection of comprehensive data.

The limitations of mixed methods, as observed by Wisdom et al, comprise of an increase in the complexity of the evaluation, necessity for a multidisciplinary approach and the laborious and resource intensive nature of the study design.(44)

## 2.8 THE IN-CENTRE HEMODIALYSIS CAHPS (ICH-CAHPS) SURVEY

The In-Centre Haemodialysis Consumer Assessment of Health Providers and Systems (ICH-CAHPS) survey (45) is a tool designed to measure the experiences of end stage renal disease patients receiving in-centre haemodialysis. The CAHPS (46) is registered under the Agency for Healthcare Research and Quality (AHRQ).(47) The measures in the ICH-CAHPS were formally endorsed by the National Quality Forum (NQF)(48), an agency established to standardize health quality measures, in 2007.

The goal of the questionnaire is to garner information on patient care through core topic questions that are grouped into composites and global rating sections as follows: [1] Nephrologist communication and caring, [2] Quality of dialysis centre and operations, [3] Providing information to patients and [4] Global rating scores.

The quality of dialysis centre care and operations can further be divided into: dialysis centre staff communication, caring, professionalism and competence; as well as dialysis centre operations. The provision of information to patients encompasses questions related to types of information nephrologists and/or dialysis staff share with patients. It examines the extent of the patient's knowledge on their condition, care, rights and shared decision making between patients and providers.

The survey also includes information on demographics, health status and co-morbid conditions.

An inquiry is made as to whether a proxy respondent was sought to answer the questionnaire.

#### 2.9 PROVIDER PERSPECTIVE

The incorporation of the perception of providers is an under explored, and yet invaluable facet in the assessment of the patient experience of health service delivery. There is a paucity of data on the perceptions among health care providers to health services in resource limited settings. It is anticipated that such an effort would lend credibility to the patient experience, owing to the vast experience that providers offer.

In the assessment of the perception of health care providers, in-depth interviews are appropriate and objectively capture the experiences of providers.(40)

In-depth interviews are a modality of qualitative data collection that seek to explore, through an interview process, the insights perspectives and perceptions of a select group of key informants. The characteristics of in-depth interviews entail open-ended questions in a semi-structured format that allows for exploration of emerging themes in a conversational manner, while actively recording the responses. The advantage of this modality is that it is discovery-oriented and allows for exploration of emerging themes.(49)

The analysis of in-depth interviews is based upon the principle of qualitative content analysis, which has three facets, namely: Conventional, directed or summative. Content analysis allows for a flexible and interpretive approach to textual data.(50)

#### 2.10 STUDY RATIONALE

#### 2.10.1 PROBLEM STATEMENT

As enshrined in the Constitution of Kenya, chapter 4 section 43(1) (a), every person has the right to the highest attainable standard of health, which includes the right to health care services, including reproductive health.(51) In the determination of the quality of health-care has five considerations are made: Availability, Accessibility, Acceptability, Accountability and Appropriateness.(52)

In a bid to improve hemodialysis service delivery effort has been made to decentralize this specialized service to county based referral units.(7) Despite these commendable gains, it is noteworthy that these facilities are only available in urban areas, limiting access to the rural and more marginalized localities which form large percentage of the population.(53,54) In addition, in view of the complexities of maintaining renal dialysis equipment in good working condition, service delivery may inevitably be hampered due to high operational costs involved.(2,55,56)

The cost of hemodialysis in public hospitals, although subsidized by cost-sharing efforts and resource allocation by National Government, remains far above the reach of several Kenyans who live below the poverty line. Since this vital service comes at a cost, it is encouraged of patients to enroll on to a national health insurance plan to cater for a percentage of the costs, the monthly installments of which are a further financial strain to the average Kenyan.

There are 29 nephrologists in Kenya to serve an estimated 4.2 per million population.(57)

Coupled with the perennial shortage of qualified hospital staff hampers the effort to provide quality dialysis services in the counties. Most health professionals inequitably are located in

urban areas, and more so in the main cities.

For these reasons it is increasingly a challenge to stem the tide of the rapidly rising prevalence of end stage renal disease that is sweeping our nation.

#### 2.10.2 STUDY JUSTIFICATION

The Kenya Health Sector Strategic and Investment Plan (KHSSP) 2013-2017 (58) in accordance with the overall Vision 2030(59) seeks promote the quality of life of all Kenyans to a standard comparable to that enjoyed in the developed world. In order to realize this goal, the policy aims to support the provision of support the provision of equitable, affordable and quality health and related services at the highest attainable standards to all Kenyans. This is in-keeping with the 2<sup>nd</sup> National Health Sector Strategic Plan (NHSSP II) 2005-2010(60), which targeted the obliteration of health-related inequalities among Kenyans, as well as the reversal of the downward trend that was pervasive in key health sector outcome indicators.

This study sought to conduct a situational analysis at the Kenyatta National Hospital, Nakuru General & Machakos level 5 hospitals, in order to gain a clearer understanding of the challenges faced in the provision of maintenance hemodialysis in resource limited settings. This effort resonates closely with the overall theme of the KHSSP 2013-2017(58) and the NHSSP II 2005-2010(60). The study aspires to aid hospital administrators, and relevant stakeholders to define and prioritize health quality improvement strategies, health action plans and interventions by providing a balanced perspective into the potential gaps in the provision of hemodialysis services.

# 2.11 RESEARCH QUESTION & OBJECTIVES

# 2.11.1 RESEARCH QUESTION

What is the perception on the quality of hemodialysis services in Kenya? A case study of three centers, namely: Kenyatta National Hospital, Nakuru Provincial General Hospital & Machakos Level 5 Hospital?

#### 2.11.2 BROAD OBJECTIVE

To evaluate the perceptions of patients and providers on the quality of maintenance hemodialysis in Kenya, a case study of the Kenyatta National Hospital, Nakuru Provincial General Hospital & Machakos Level 5 Hospital.

#### 2.11.3 SPECIFIC OBJECTIVES

- i. To determine patient perceptions on the quality of maintenance hemodialysis at Kenyatta National Hospital, Nakuru Provincial General & Machakos Level V Hospitals.
- ii. To determine provider perceptions on the quality of maintenance hemodialysis at Kenyatta National Hospital, Nakuru Provincial General & Machakos Level V Hospitals.

#### 2.11.4 SECONDARY OBJECTIVE

- i. To determine the available resources necessary for the provision of maintenance hemodialysis at the three centers.
- ii. To compare the overall perception on the quality of maintenance hemodialysis of the three centers.

# **CHAPTER THREE: STUDY METHODS**

#### 3.1 STUDY DESIGN

A descriptive cross-sectional hospital based multicenter study.

#### 3.2 STUDY AREA DESCRIPTION

This study was conducted at the Renal Unit in Kenyatta National Hospital, Nakuru Provincial General Hospital & Machakos level 5 Hospital.

Kenyatta National Hospital is the largest national referral hospital in Kenya. The Renal Unit serves between 250 and 300 renal patients per month. The unit was operational from 1972. Nakuru Provincial General Hospital, located in Nakuru County, is the regional teaching and referral unit with specialized services. The hospital serves a population of approximately 3.6 million in South Rift as well as patients from neighbouring counties. The unit was operational from 2010. Machakos Level 5 Hospital is a modern facility and the main referral unit in Machakos County. The catchment population is drawn from Machakos and parts of neighbouring Makueni County. The unit was operational from 2015.

## 3.3 SELECTION OF STUDY CENTRES

The choice of three centres, namely Kenyatta National Hospital, Nakuru provincial General Hospital and Machakos Level 5 Hospital was based on convenience sampling. These centres represent established and emerging facilities, respectively.

# 3.4 STUDY POPULATION

The target population comprised:

- i. Patients with ESRD on maintenance hemodialysis for a duration exceeding 3 months
- ii. Registered nurses stationed in the dialysis unit with a minimum requirement of 6 months' experience in Renal unit
- iii. Consultant Physician/ Nephrologist & Residents stationed at the dialysis unit.

#### 3.4.1 Inclusion Criteria

- ❖ Age above 18 years
- Informed consent

# 3.4.2 Exclusion Criteria

Cognitive impairment

# 3.5 SAMPLE SIZE ESTIMATION

# 3.5.1 Sample size for Patients – Questionnaire based study

A single proportion formula was used to determine the sample size for patients

$$\mathbf{n} = \mathbf{Z}^2 \mathbf{P} (\mathbf{1} \mathbf{-P})$$

 $d^2$ 

Where; n =the desired sample

z = 95% confidence interval or 1.96

d = degree of precision usually set at 0.05

$$P = 0.5$$

P = 50% representing the proportion of patients with positive perception of quality of haemodialysis services in each of the items in the three subdomains (DCC, QDC and PIP).(61)

$$n = \underline{1.962 \times 0.5 (0.5)} = 384$$

$$0.052$$

But for the population less than 10 000, the following formula was used.

$$Nf = n/1 + (n/N)$$
 (Dohoo et al.) (61)

Where; nf = desired sample for population less than 10 000

n = desired sample size for population greater than 10 000.

N =estimate of the population size = 200

$$nf = 384/(1+1.92)$$

nf = 130

# 3.5.2 Stratification of sample to each study site

Sample size was further stratified according to the proportion of ESRD patients undergoing hemodialysis at each center. Resultantly, the number of patients for each center was 90 patients at Kenyatta National Hospital, 30 patients at Nakuru General Hospital and 15 patients at Machakos Level 5.

# 3.5.3 Sample size for providers for in-depth Interviews

Thirteen health care providers were included based on the principle of saturation (62) For purposes of this study, 2 nurses and one doctor were interviewed at both the Nakuru Provincial

General Hospital & Machakos Level 5 Hospital. At the Kenyatta National Hospital, 4 Registered Nurses, 2 residents, and 1 counsellor were selected for participation in the study.

# 3.6 SAMPLING METHOD

Convenience sampling was employed to recruit patients to complete the questionnaires. Purposive sampling was used in recruitment of participant in the key informant interviews.

#### 3.7 CASE DEFINITION

Chronic Renal failure was defined as a glomerular filtration rate <15mL/min/1.73m<sup>2</sup>. The term end-stage renal disease implies CKD that necessitates RRTs like hemodialysis or renal transplantation.

#### 3.8 PARTICIPANT SCREENING & RECRUITMENT

The principal investigator (PI) and trained research assistants reviewed the daily booking list to ascertain the patient scheduled to be dialyzed for the day. Patients who were eligible were selected to participate in the study. The patients were then be furnished with all the relevant information about the study. They were then taken through the consenting procedure. (See appendix I) Upon receipt of informed consent, patients were enrolled into the study. A simple study proforma was then administered directly to the patient to capture the relevant sociodemographic and clinical characteristics required. (See appendix II)

For the in-depth interviews, key informants were identified by the principal investigator. Sessions were held in private. Consent was obtained from the interviewees before commencing the session. (See appendix IV)

# 3.9 DATA COLLECTION

## 3.9.1 Data collection procedure for Patients

A semi-structured questionnaire, comprising of both open and closed ended questions, to determine patient perceptions on the quality of maintenance hemodialysis service provision was used to collect data.

The questionnaire was interviewer administered, either by the Principal Investigator or a trained research assistant. The research assistant, who is a registered nurse with experience in the dialysis unit, was trained by the Principal Investigator on how to administer the questionnaire.

Each of the questions in the questionnaire was read out in a comprehensible manner to each recruited patient. The answers furnished by the patients were recorded in the questionnaire in the spaces provided.

For patients who lack comprehension of the English language, a Swahili version of the questionnaire was administered, the responses obtained were translated back to English. {See appendix III}

#### 3.9.2 Data collection procedure for Providers

An in-depth interview guide, comprising eight open-ended questions, was used to guide the sessions *(See appendix IV)*. Interview conversations were audio recorded for transcription later. Questions were read out by the interviewer and the respondent allowed sufficient time to answer each question. Interviewer made notes on the responses given by the interviewee. In instances in which audio recordings are not possible, interviewer's notes provided means of capturing interviewee's responses. All interviews were carried out in private

#### 3.10 STUDY TOOLS

A semi-structured questionnaire was used to evaluate the perception of patients. It comprised of both open and closed ended questions (See appendix III). The study tool, in order to suit the purposes of this study, has been operationalized by the investigator with the multiple choice questions being modified from the In-Center Hemodialysis Consumer Assessment of Health Providers and Systems (ICH–CAHPS) questionnaire (*See appendix III*). The questionnaire comprises core topic questions that are grouped into composites as follows:

- i. Doctors' communication and caring (DCC) scale 5 questions
- ii. Quality of dialysis centre and operations (QOC) scale -15 questions
- iii. Providing information to patients (PI) scale 8 questions

The tool has been found to have internal consistency, reliability and validity, by way of psychometric analyses. It has been shown to be valuable in discriminating variation in quality of care among dialysis facilities.(63) According to Wood et al, the ICH CAHPS is a useful and informative tool for the evaluation of patient experiences with dialysis care. (64)

An additional four open ended questions were added at the end of the multi-choice questions, in order to obtain further information from patients concerning their perception of haemodialysis service provision.

A Key informant interview guide comprising eight open-ended questions was used to capture providers' experiences and perceptions on the quality of haemodialysis services. The tool was developed based on relevant literature(49) and with the input of my supervisors (*See appendix IV*). The principle underlying the in-depth interviews is the conventional content analysis, which has been shown to yield valid and reliable results. (50)

# 3.11 INTERNAL CONSISTENCY RELIABILITY

The internal consistency was determined by measuring Cronbach's alpha coefficient. A coefficient of  $\geq 0.7$  is interpreted as an acceptable level of internal consistency. (65)

**Table 1: Internal Consistency Reliability** 

	SUBSCALES	
	DCC	QDC
Average inter-item covariance:	0.31	0.42
Number of items in the scale:	5	12
Scale reliability coefficient (Cronbach's Alpha):	0.76	0.90

The Coefficient  $\alpha$  or Cronbach's alpha was calculated as the measure of internal consistency reliability. The two sub-scales, Doctors' Communication and Caring (DCC) and Quality of Dialysis Centre Care and Operations (QDC) were evaluated for internal consistency reliability.

The Coefficient  $\alpha$  of the 5-item Doctors' Communication and Caring (DCC) domain was found to be 0.76. Whereas that of the 12-item Quality of Dialysis Centre Care and Operations (QDC) was found to be 0.90.

# 3.12 DATA QUALITY CONTROL

Study proforma and questionnaires were provided a unique serial number to avoid duplication of recordings. The data was verified on a weekly basis to ensure completeness following collection.

Data entry was on a continuous basis into a password protected Microsoft Access database.

### 3.13 DATA PROCESSING, STATISTICAL ANALYSIS AND INTERPRETATION

Data derived from the sociodemographic and clinical characteristics was disaggregated by center. Upon demonstration of similarity between the baselines, the data was analyzed together.

The data was coded, cleaned and analyzed using SPSS version 21.0. Descriptive data was presented as percentages for discrete variables, while continuous variables were presented as means and medians.

Each item was scored and subsequently presented as a percentage; there upon comparisons were generated among the three centers.

Inferential statistics were used to test the association between the proportions of positive responses to the various items in each subscale in the different units, using Pearson Chi-square test.

All statistical tests were interpreted at 5% level of significance.

Presentation of this data was done using frequency tables, bar charts and *graphs* (See appendix VI).

Data retrieved from the resource availability checklist was summarized in a table to allow for comparisons between the three different centers.

Data retrieved from the audio recordings was transcribed. Qualitative data was coded through content analysis according to the emerging themes. Unique responses were recorded verbatim

#### 3.14: ETHICAL CONSIDERATONS

This study was carried out upon approval from the Department of Clinical Medicine and Therapeutics (UON) and the Kenyatta National Hospital /University Of Nairobi – Ethics & Research committee (KNH/UON-ERC).

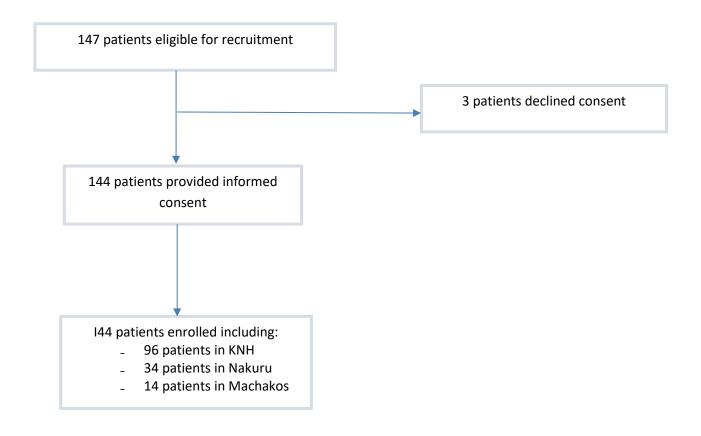
The purpose of the study was then clearly explained to the eligible participants after which informed consent was obtained. (*See appendix I*)

Confidentiality was maintained at all times. An anonymous study-number was assigned to each study subject. This was the sole identification appearing on the study proforma and questionnaire. The subjects reserved the right to withdraw from the study at any point.

Completed proformas and questionnaires were stored securely at all times. These documents will be stored for the prescribed duration following conclusion of the study, and will be destroyed thereafter.

# **CHAPTER 4: RESULTS**

Figure 2: Flowchart of regular maintenance hemodialysis patient recruitment



One hundred and fifty patients with end-stage renal disease on regular maintenance hemodialysis at three centers were screened. One hundred and forty four patients (98%) consented and were enrolled into the study.

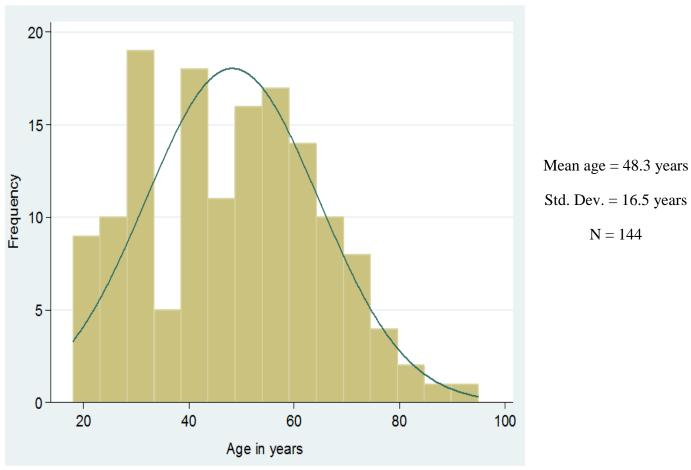
# 4.1 SOCIO-DEMOGRAPHIC AND CLINICAL CHARACTERISTICS OF STUDY POPULATION

Table 2: Baseline characteristics of ESRD patients on maintenance hemodialysis

Characteristics	KNH	Nakuru	Machakos
	(n = 96)	(n = 34)	(n = 14)
	n(%)	n(%)	n(%)
Age			
< 20	2(2)	1(3)	0(0)
20-44	44(46)	11(32)	3(21)
45-64	37(39)	14(41)	7(50)
65 and above	13(14)	8(24)	4(29)
Sex			
Male	55(57)	20(58)	12(86)
Female	41(43)	14(42)	2(14)
Education			
Illiterate	0(0)	2(7)	2(14)
Primary	25(26)	9(26)	4(29)
Secondary	47(49)	13(38)	5(36)
Tertiary	24(25)	10(29)	3(21)
Sources of funds for haemodialysis			
Salary	5(4)	2(5)	2(10)
Personal business/farming	3(3)	3(8)	3(15)
Family contribution	15(13)	2(5)	1(5)
Donations	4(4)	0(0)	0(0)
Private Insurance	3(3)	1(3)	1(5)
NHIF	82(73)	30(79)	13(65)
<b>Duration on dialysis</b>			
<12 months	55(57)	14(41)	4(29)
12-23 months	19(20)	4(12)	2(14)
24-35 months	10(10)	6(18)	2(14)
>36 months	12(12)	10(29)	6(43)

Baseline characteristics of ESRD patients on maintenance hemodialysis were disaggregated by center and were found to be similar. Note that a proportion of study participants had more than one source of funding.

Figure 3: Age distribution of ESRD patients on maintenance hemodialysis

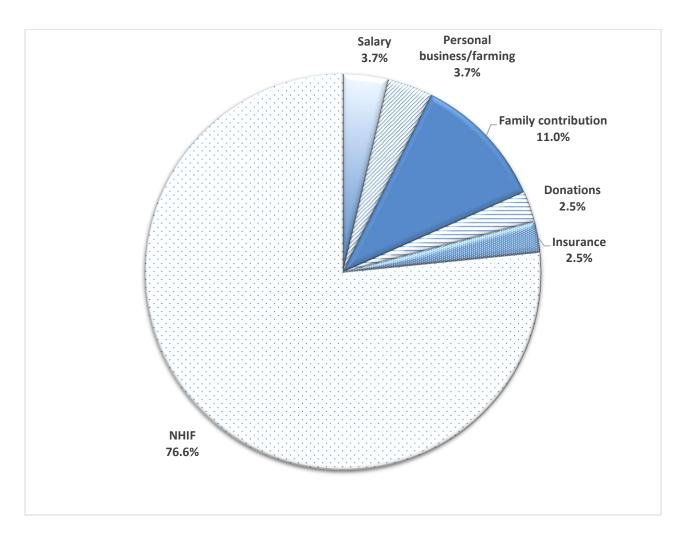


Std. Dev. = 16.5 years N = 144

One hundred and forty four patients with end-stage renal disease receiving regular maintenance hemodialysis, aged between 18 and 95 years, participated in the study. There were eighty nine males (61.8%) and fifty five females (38.2%), with a female-tomale ratio of 1:1.62. The mean age of the participants was  $48.3 \pm 16.5$  years.

Majority of the study participants were literate (97.2%). 45.8% had attained secondary level education, while 25.7% had attained tertiary level education.

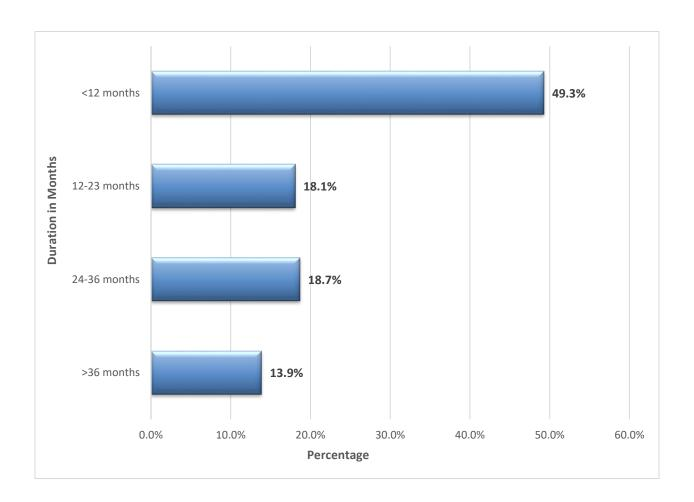
Figure 4: Sources of funds for regular maintenance hemodialysis



NHIF - National Health Insurance Fund

The pie chart above (*fig.4*) shows the proportion of the various sources of funding for hemodialysis among the study participants. Approximately three quarters (76.6%) of the study participants had medical cover provided by the National Health Insurance Fund.

Figure 5: Duration on maintenance hemodialysis

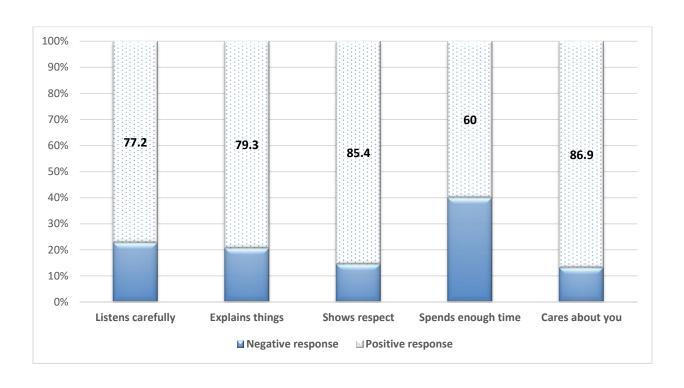


The mean duration of dialysis among study participants was  $20.8 \pm 25.9$  months. Approximately half of the study participants (49.3%) having been on regular dialysis for a period of less than 12 months. The least amount of study participants (13.9%) had been on regular maintenance hemodialysis for a duration of >36 months.

Majority of the participants (70.8%) attended regular hemodialysis at the participating dialysis unit.

#### 4.2 PATIENTS' RESPONSES TO THE THREE SUBSCALES

Figure 6: Responses to items in the Doctors' Communication and Caring (DCC) subscale



In the 5-item Doctors' Communication and Caring Domain (DCC), the positive response, i.e. always & usually, was selected most frequently to each question in the domain. Notably, 86.9% responding doctor cares about me, 85.4% responded doctor shows respect, 79.3% responding doctor explains things and 77.2% responding doctor listens carefully.

A comparatively lower proportion of study participants responded negatively i.e. sometimes or never, notably 40% in response to doctor spends enough time, 22.8% in response to doctor listens carefully, and 20.7% in response to doctor explains things.

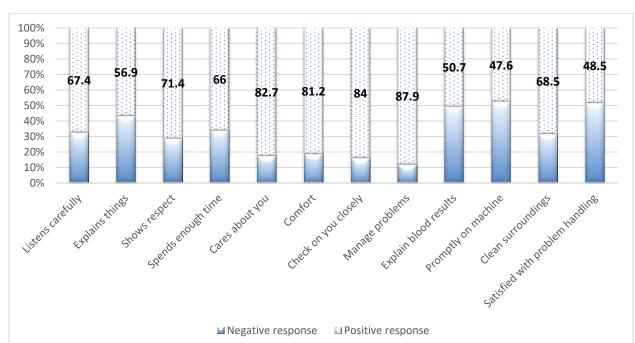


Figure 7: Response to items in the Quality of Dialysis Center Care and Operations (QDC) Subscale

In the 12-item Quality of Dialysis Center Care and Operations (QDC) the most frequent responses to the items in the composite are as follows:

According to 87.9% of the study participants, the dialysis center staff managed problems that arose during dialysis. When asked on whether the dialysis center staff checked on them as closely as they would have wanted during dialysis, 84% responded positively. Among the respondents, 82.7% and 81.2% claim that the dialysis center staff cared about them and made them feel as comfortable as possible during dialysis sessions, respectively. In response to the item, within the last 3 months how often did you get put on the dialysis machine within 15 minutes of your appointment time, 52.5% of the study participants responded negatively. 51.5% of study participants were not satisfied with problem handling, while 49.3% claimed that blood test results were not explained.

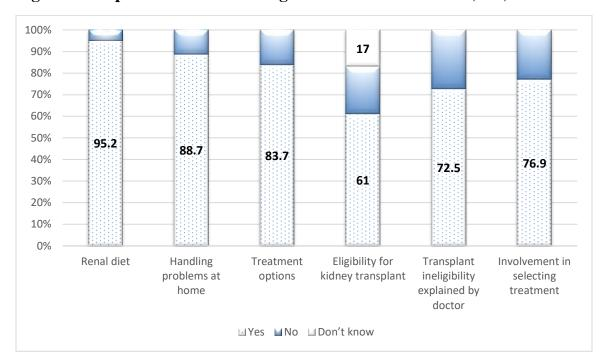


Figure 8: Responses in the Providing Information to Patients (PIP) Subscale

Among study participants, 95.2% responded positively when asked whether dialysis center staff informed them on the appropriate diet within the past 3 months. When asked whether the dialysis center staff ever told them what to do if they experienced a health problem at home, 88.7% of respondents were positive. When asked if the kidney doctors and dialysis center staff informed them as much as they would have wanted about the treatment options that are right for them, 83.7% responded positively.

Among the study participants, 22% responded negatively when asked whether they were suitable candidates for renal transplant, with 17% lacking knowledge. Among the study participants who were not suitable candidates for kidney transplant, 27.5% report that the kidney doctor and the dialysis center staff failed to informed them why they were not eligible for kidney transplant. When asked whether they were involved as much as they wanted in choosing the treatment for kidney disease that was right for them at initiation 23.1% responded negatively.

# 4.3 COMPARISON OF THE PROPORTION OF POSITIVE RESPONSES IN EACH SUBSCALES IN THE PARTICIPATING FACILITIES

Pearson's chi-squared test was performed to assess the relationship between the positive responses generated from individual items in each of the three subscales in the three dialysis centers, i.e. Nakuru, Machakos and KNH. The results are as shown in tables 3, 4 & 5 below:

Table 3: Proportion of positive responses to items in the Doctors' Communication and Caring (DCC) subscale

Item	KNH (%)	Nakuru (%)	Machakos (%)	Total (n = 144)	P value
Listens carefully	70.8	93.2	82.4	77.2	0.026
Explains things	75.0	86.1	85.3	79.3	0.178
Shows respect	80.2	95.4	88.2	85.4	0.09
Spends enough time	46.9	90.9	76.5	59.3	< 0.001
Cares about you	84.4	94.3	85.3	86.9	0.191

In response to the items pertaining to doctors listen carefully and spending enough time with patients in the last 3 months, there was a higher proportion of positive responses in Nakuru & Machakos compared to KNH, overall.

There was no significant difference between the centers with regards to doctors explaining things in a way that was easy to understand, showing respect to patients, and doctors caring about patients.

Table 4: Proportion of positive responses to items in the Quality of Dialysis Center Care and Operations (QDC) subscale

Item	KNH (%)	Nakuru (%)	Machakos (%)	Total (n = 144)	P value
Listens carefully to you	51	96	100	67.4	< 0.001
Explains things	38.5	92.4	91.2	56.9	< 0.001
Shows respect	58.3	90.8	97.0	71.4	< 0.001
Spends enough time	51	93.7	94.1	66.0	< 0.001
Cares about you	76	93.9	94.0	82.7	0.011
Comfort while undergoing dialysis	72.9	94.7	97.1	81.2	< 0.001
Check on you closely during session	78.1	93.7	94.1	84.0	0.021
Manage problems	83.3	82	93.1	87.9	0.08
Explain blood results	33.3	92.3	84.8	50.7	< 0.001
Promptly on machine	25.3	85.7	94.1	47.6	< 0.001
Cleanliness of surroundings	52.1	100	100	68.5	< 0.001
Satisfaction with care	44.4	60	66.7	48.5	0.657

Overall proportion of positive responses to the items in the subscale were higher in Nakuru & Machakos compared to KNH.

No significant difference was noted between the centers with regards to satisfaction with care and in the management of problems arising during dialysis.

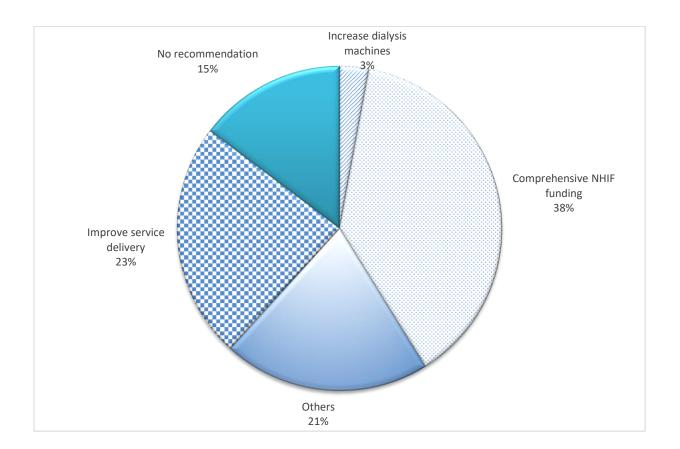
Table 5: Proportion of positive responses to items in the Providing Information to Patients (PIP) subscale

Item	KNH (%)	Nakuru (%)	Machakos (%)	Total (n = 144)	P value
Renal diet	96.9	92.3	94.1	95.8	0.684
Handling problems at home	88.5	100	84.8	88.7	0.341
Treatment options	78.1	92.9	88.2	83.7	0.366
Eligibility for renal transplantation	60.4	42.9	66.7	61.0	0.301
Transplant ineligibility explained by doctor	28.1	96.2	88.9	72.5	0.290
Involvement in selection treatment option	70.8	85.7	82.4	76.9	0.043

There was no significant difference between the units with regards to the items in the providing information to patients subscale. The exception was in response to the item, in the past 12 months, were you as involved as much as you wanted in choosing the treatment for kidney disease that is right for you, a significant difference exists between the centers.

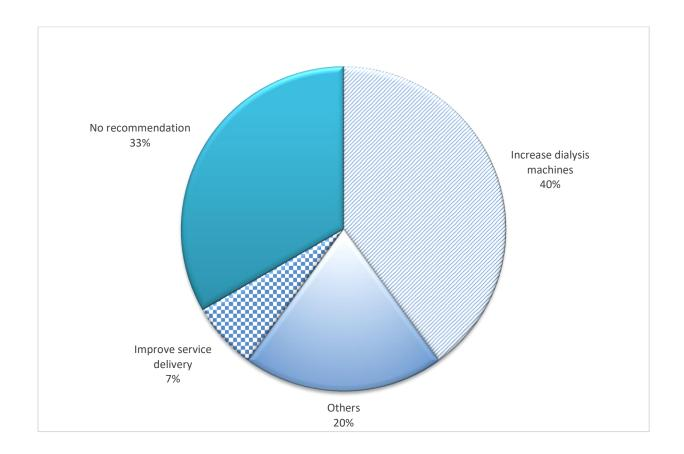
# 4.4 REPRESENTATION OF PATIENTS' RECOMMENDATIONS FOR IMPROVEMENT IN HAEMODIALYSIS SERVICES

Figure 9: Patients' recommendations for improvement in haemodialysis services in Machakos



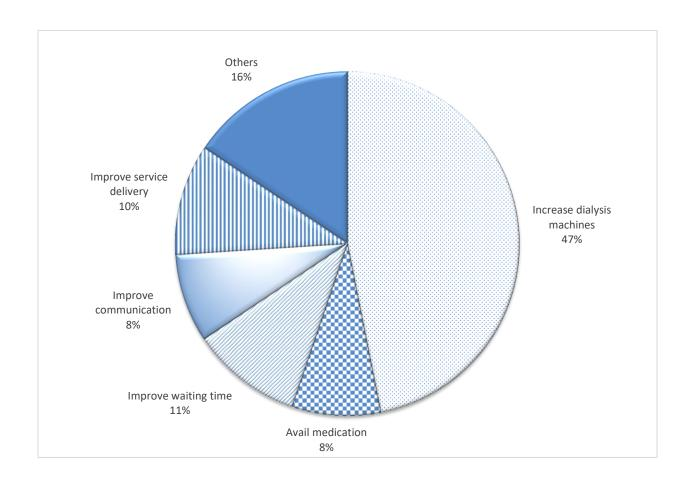
The pie chart above (fig.9) shows the proportion of the various recommendations among study participants on maintenance haemodialysis in Machakos. 38% recommended comprehensive NHIF funding, whereas 23% recommended improvement in service delivery. The category classified as 'Others' includes: Increase in staff, improve in communication, improve in waiting time and avail medication (21%).

Figure 10: Patients' recommendations for improvement in haemodialysis services in Nakuru



The pie chart above (fig.10) shows the proportion of the various recommendations among study participants on maintenance haemodialysis in Nakuru. 40% recommended an increase in dialysis machines, whereas 33% of those on regular maintenance haemodialysis had no recommendations. The category classified as 'Others' includes: Increase in staff, improve in communication, improve in waiting time and avail medication (20%).

Figure 11: Patients' recommendations for improvement in haemodialysis services in KNH



The pie chart above (*fig.11*) demonstrates the proportion of the various recommendations among the study participants on maintenance dialysis at the KNH. 47% recommended an increase in the number of dialysis machines, while 11% recommended an improvement in waiting time. Others (16%) includes: Comprehensive NHIF funding, increase in staff and no recommendations.

# 4.5 CHECKLIST FOR RESOURCE AVAILABILITY

Table 6: Checklist for comparison of resource availability in the three settings

	KNH	NAKURU	MACHAKOS
STAFFING:			
No. of Doctors			
<ul> <li>Nephrologist(s):</li> <li>Urologist(s):</li> <li>Vascular surgeon(s):</li> <li>Physician(s) and Medical</li> </ul>	6 20 3	1 0 0	0 0 0
Officer(s):	3	1	5
No. of Registered Nurses:	59	9	7
PATIENTS:			
No. of chronic patients on regular maintenance hemodialysis:	96	71	26
STAFF-TO-PATIENT RATIO:			
Overall staff-to-patient ratio:	1:2	1:4	1:3
Doctor-to-patient ratio:	1:10	1:35	1:9
Nurse-to-patient ratio:	2:3	1:8	1:3
DIALYSIS CENTER FACILITIES:			
No. of Dialysis Stations:	28	27	6
No. of Operational Machines:	11	14	6
Facility for Chronic HBV patients:	2	1	1

	KNH	NAKURU	MACHAKOS
FREQUENY OF HAEMODIALYSIS:			
No. of 3 sessions/ week:	3	0	0
No. of 2 sessions/ week:	40	65	26
TRANSPLANTATION:			
No. of patients on waiting list:	12	16	1
No. of Kidney Transplant Recipients:	151	13	0

The water assessment report of the three facilities was as follows:

At the Kenyatta National Hospital there were two water plants in working order. Water samples done bimonthly. In the Nakuru Renal Unit the water plant was in working order. At the Machakos Renal Unit, the water plant was in working order. The filters are changed on a monthly basis.

### 4.6 RESULTS OF KEY INFORMANT INTERVIEWS

Thirteen health care providers were recruited into this section of the study. They included 4 doctors, 8 nurses and 1 counsellor. The section is divided into two subsections:

- Challenges experienced in delivery of care to patients on hemodialysis
- Proposed strategies to overcome the challenges

Themes that arose from the interviews were coded and thematic analyses was conducted under each subsection.

# 4.6.1 CHALLENGES EXPERIENCED IN DELIVERY OF CARE TO PATIENTS ON HEMODIALYSIS

Under this subsection 15 themes arose as indicated in table 6 below:

Table 7: Challenges encountered in health service provision to patients on maintenance hemodialysis

Main Themes	Frequency (n=13)	Percentage
Financial constraints	7	53.8
Patient burden	6	46.2
Shortage of staff	5	38.5
Organizational constraints i.e. fixed operating hours	4	30.7
Equipment malfunction/ breakdown	3	23.1
Shortage of equipment	3	23.1
Infrequent hemodialysis	3	23.1
Auxiliary Services such as blood transfusion services	2	15.4

### **\*** Financial constraints

It is implicit that hemodialysis places an enormous financial burden on patients, and is not sustainable unless a NHIF scheme is in place.

Excerpt 1 – The Nursing Officer In-charge in Machakos Renal Unit, a specialised nephrology nurse worked in the unit for a duration of one year and three months.

".....First off, is the issue of cash payment poses to our patients. Indeed the NHIF scheme exists, but some of our patients are not benefactors as they don't have the slightest idea what NHIF is, as they come from remote areas. In some cases, they end up missing out on dialysis because they cannot afford the costs and they are not on the NHIF scheme....."

### **❖** Patient burden

The issue of a high patient burden has consistently come up in majority of the interviews. It poses a significant challenge to the work force.

Excerpt 2 – The Nursing Officer In-charge in KNH Renal Unit, a specialized nephrology nurse who has worked in the unit for a duration of fourteen years ".....working hours and the patient burden have been factors all the while I have been here, we have a large clientele. You would find that one nurse is taking care of several patients, to the extent that the nurses were unable to take any breaks. Currently due to opening of centres in many counties, we are getting a relief because the number of patients have now reduced, and therefore we hope in future

to serve our patients optimally....."

# **❖** Shortage of staff

A sufficient number of nurses is mandatory in order to adequately meet the demand for timely services.

Excerpt 3 – The Nursing Officer in Machakos stationed in the unit for one year.

".....There are times you find that you are only one or two nurses on the floor. That causes unnecessary delays. By way of example, we have 5 functioning machines. If I'm alone on the floor, it may take up to an hour for me to disconnect and reconnect patients on all the machines as compared if there were 2 or 3 nurses available to handle the same work load....."

### **❖** Organizational constraints i.e. fixed operating hours

The long hours required to meet the demands of renal units take a toll on dialysis centre staff, especially in units that lack provision to cater for emergency cases.

Excerpt 4 – The Deputy Nursing Officer In-charge in Nakuru Renal Unit, a specialised nephrology nurse who has worked in the unit for a duration of five years.

".....The other challenge is emergencies that can occur at all odd hours. We do not have the provision for night duty in this renal unit. So you can find a situation where you, as a member of staff may be called upon to remain behind up to 10 pm. In these instances you are still expected to attend to clients the following day....."

# **\*** Equipment malfunction/ breakdown

The frequent break down of dialysis machines causes unnecessary delays in hemodialysis and inconveniences both staff and patients alike.

<u>Excerpt 5</u> – The Nursing Officer In-charge in Nakuru Renal Unit, a specialised nephrology nurse who has worked in the unit for a duration of six years.

".....We also experience frequent breakdown of dialysis machines, on occasion patients are scheduled for dialysis when machines are not functioning, and this causes a problem due to rescheduling of these patients...."

# **Shortage of equipment**

Shortage of machines hampers service delivery and requires to be addressed.

Excerpt 6 – The Nursing Officer in Machakos stationed in the unit for one year.

".....Shortage of machines for hemodialysis was an issue in the past, perhaps not as big an issue now....."

# **❖** Infrequent hemodialysis

Inappropriate frequency of hemodialysis is experienced due to high patient burden and shortage of dialysis machines.

<u>Excerpt 7</u> – Nephrology nurse stationed at the KNH Renal Unit for past ten years.

".....mostly patients are to be dialyzed twice a week in KNH, because of the shortage of the machines and the patient burden it becomes difficult to meet this obligation in some cases, so that they may end dialyzing once....."

# 4.6.2 PROPOSED STRATEGIES TO OVERCOME CHALLENGES IN THE PROVISION OF HEMODIALYSIS SERVICES

Under this subsection 11 themes arose as indicated in *table* 7 below:

Table 8: Proposed strategies to overcome challenges encountered in the provision of maintenance haemodialysis

Proposed strategies	Frequency (n=13)	Percentage
Training of staff	8	61.5
Creation of schedules and rotas	7	53.8
Administrative interventions	6	46.2
Increase in dialysis machines	6	46.2
Creating awareness on the importance of health insurance	5	38.5
Counselling services	5	38.5
Referral Services	3	23.1
Transplantation services	2	15.4
Fostering teamwork	2	15.4
Improve waiting time	2	15.4
Peritoneal dialysis as an alternative	1	7.7

# **❖** Training of staff

On the job training of nurses will alleviate the existing shortages.

Excerpt 1– The Nursing Officer In-charge in Nakuru Renal Unit, a specialized nephrology nurse who has worked in the unit for a duration of six years.

".....As for the human resource, there is not much that can be done currently, we are aware that a shortage exists all over the country, so even as we request for additional untrained nurses to join us with the intention of training them on the job, we do understand that it is difficult....."

#### **\*** Creation of schedules and rotas

Formulation of rotas and schedules allows for proper organization of services.

<u>Excerpt 2</u> – The Deputy Nursing Officer In-charge in Nakuru Renal Unit, a specialized nephrology nurse who has worked in the unit for a duration of five years.

".....We plan the patient's dialysis sessions so that only booked patients can be allowed to receive dialysis on any given day. Those who experience problems are allowed to call. We plan our duty rota and formulate call lists....."

### **\*** Administrative interventions

Subsidies and waivers offer a relief especially regarding aspects of care not covered by NHIF.

Excerpt 3 – The Nursing Officer In-charge in Nakuru Renal Unit, a specialized nephrology nurse who has worked in the unit for a duration of six years.

"....With regards to the issue of payments, the management initially subsidized the costs when the patients raised issues, we can now say that it is almost entirely sorted out due to the NHIF....."

# **Creating awareness on the importance of health insurance**

The acquisition of a NHIF cover is key in alleviating the enormous financial burden from patients on regular hemodialysis.

Excerpt 4 – Renal nurse specialized in counselling stationed at KNH for the past nine years

"....I now actively enquire and encourage patients to have an NHIF cover to enable the patient to go through dialysis without the challenge of payment. I go to the extent of allaying any fear the family may have by encouraging them to take up an NHIF cover....."

# **!** Increase in dialysis machines

Excerpt 5 – Renal nurse stationed at KNH for the past five years

"....Increase the number of machines. An increase in the number of staff so that patient can receive haemodialysis without delays. Third is the availability of the items for haemodialysis in constant supply so that patients are not sent to procure for elsewhere...."

# **\*** Counselling services

Counselling is essential in order to increase understanding of the chronic nature of the disease and to increase compliance to treatment plan.

<u>Excerpt 6</u> – The Nursing Officer In-charge in KNH Renal Unit, a specialized nephrology nurse who has worked in the unit for a duration of fourteen years

".....What we have put place as a unit is to increase the number of counsellors in the unit such that we can start talking to these patients right from the renal and diabetic clinic before they present to the renal unit. We also involve the family members in the counselling which has proven beneficial in the understanding of the kidney disease and compliance to the treatment plan..."

#### **CHAPTER 5: DISCUSSION**

We report on the findings of the first local study evaluating perceptions on maintenance hemodialysis services among 144 patients and 13 healthcare providers within three settings: The Kenyatta National Hospital, Nakuru Provincial General Hospital and Machakos Level 5 Hospital. The three centers, consisting of an established and two emerging centers, were representative of the entire population of patients on maintenance hemodialysis in Kenya. The baseline socio-demographic and clinical characteristics of the study participants were found to be similar, therefore the study findings from the three centers were analyzed collectively.

In this study, the mean age of the patients on maintenance hemodialysis was  $48.3 \pm 16.5$  years. This finding compares favourably with that of studies in the same population and setting. Kamau et al in a study on the determinants of Health-Related Quality of Life of end-stage renal disease patients on maintenance hemodialysis, reported a mean age of  $44 \pm 13.98$  years.(19) The finding of male predominance of 61.8 % was in keeping with other studies carried out in a similar population and setting.(19,66)

An assessment of the level of education among patients with end-stage renal disease undergoing regular maintenance hemodialysis revealed that the majority were literate (97.2%). This finding was in line with to other studies carried out in KNH (19,66).

Three-quarters (76.6%) of the study participants had a medical cover provided by NHIF and is explained by the fact that NHIF settles a significant proportion of the cost of hemodialysis.

According to this study, the mean duration on hemodialysis was found to be  $20.8 \pm 25.9$  months among study participants. Approximately half (49.3%) of the population had been on dialysis for a period less than 12 months. This is similar to studies carried out in the same patient population.(19) Dantoye et al, in a single-center 7 year experience with ESRD care in Nigeria, attributed this finding to a high drop-out rate from hemodialysis care through non-compliance or death.(67)

The findings of this study demonstrate that a significant proportion of study participants had a positive perception, as depicted by the response always or usually, to the items in the Doctors' Communication and caring (DCC) subscale, ranging between 60% and 86.9%. The negative perception, as depicted by responses sometimes and never, to the DCC subunit ranged between 13.1% and 40%. Accordingly, Farley et al in a case study of a successful quality improvement intervention using the ICH-CAHPS in the US (68), demonstrated the proportion of negative perception to the DCC subunit ranging between 18% and 33%. The overall positive perception is an indicator that doctors' communication, as well as care rendered to patients on maintenance hemodialysis has a bearing on patient perception on the quality of care received.

The positive perception, as depicted by responses usually and always, to the items in the Quality of Dialysis Center care and Operations (QDC) subscale ranged widely between 47.6% and 87.9%. Conversely, the negative responses, depicted by the response sometimes and never, ranged between 12% and 52.5%. This indicates mixed perception among study participants to certain aspects of dialysis center staff communication and

operations. Delays in connecting to machine stood out with 52.5% of study participants responded negatively. In an audit of waiting time in the KNH Renal Unit, delays to the timely provision of hemodialysis was attributed to the shortage of the number of dialysis machines available, as well as the rising patient burden. Both these factors resulted in an increase in waiting time.(29)

Similarly, a mixed response was drawn when study participants were asked if they were satisfied with the manner in which dialysis center staff handled problems that arose during dialysis. This was similar to Ndambuki et al (26) who, in a study on the level of patient perception and satisfaction with renal nursing services in KNH, found a mixed response, from neutral to satisfied, when patients were asked whether they were satisfied with renal nurse handling of problems that arose in dialysis, as well as explanations offered for delays and attitude whilst handling complaints. This was attributed to the demand on the nursing staff due to the high patient burden, but also due to a lack of motivation among dialysis center staff, according to the findings of that study.(26)

Majority of study participants were positive when asked about the provision of information on various aspects of care. In reference to eligibility for kidney transplantation, in our study 61% of respondents were eligible for kidney transplantation. Kwalima et al (25) in a study on the barriers to access of hemodialysis services in KNH, found that 64% of respondents were willing to procure kidney transplant in KNH. The reasons cited were affordability, ease of follow up and confidence in the skill level of the specialists involved.

Despite the overall positive response to the items in the Doctors' Communication and Caring subscale, Nakuru and Machakos performed better than KNH with regards to doctors spending enough time with the patients in the last 3 months. The reasons for this finding are beyond the scope of this study.

In the Quality of Dialysis Center care and Operations (QDC) subscale, Nakuru and Machakos performed better when compared to KNH in areas of staff explaining things in a manner that was easy to understand, explanation of blood test results and connecting to dialysis machine within 15 minutes of patient's arrival in the renal unit. This was similar to the findings of another study conducted within the KNH Renal unit. (26)

Recommendations for the improvement of hemodialysis services varied in the different facilities. The call for comprehensive NHIF cover to extend beyond dialysis-related costs, to include purchase of dialysis catheter and medication is in a bid to further alleviate financial burden from patients undergoing regular maintenance hemodialysis. Additional costs associated with hemodialysis act as a barrier to access of this vital service. In line with this, a study carried out in KNH demonstrated that occasionally items required for dialysis would ran out, forcing patients to source the items outside the hospital.(25) This poses an additional burden on these patients. Naicker et al (57) points out that costs associated with hemodialysis are prohibitive and as a result self-funded end-stage renal disease patients in Sub-Saharan Africa are unable to sustain hemodialysis for more than 6 months. Half of the study participants in KNH, and two fifths of those in Nakuru, recommended an increase in dialysis machines. Correspondingly a study carried out in

KNH concluded that an increase in the number of dialysis machines would improve the overall perception of the quality of hemodialysis services. (26)

The number of staff in the different cadres was an important consideration in our study.

The total number of nephrologists in Kenya currently stands at twenty nine. According to Bello et al (69), in a study on the challenges and opportunities in care on CKD patients in Europe, Kenya ranks among the lowest countries in the world having <1 nephrologist per million population. Comparisons drawn from other countries of nephrologists per million population include: Italy 53, the United states 28, the United Kingdom 8, both Tunisia and Egypt 7, Rwanda 0.20 and Uganda 0.15. This finding highlights the challenges attendant to growing a substantial nephrology work force including the high cost of specialist training and the inequitable distribution of the work force within resource limited settings.

According to the 2014 World Development Indicators published by the World Bank (17), the number of Kenyan nurses per 1000 population was 0.9. This fell below the world standard that stood at 3.3 per 1000 population. In our study two aspects stand out, firstly the shortage of skilled renal nurses and secondly the inequitable distribution between the facilities. It should however be noted that at the time of the audit the KNH Renal unit was under renovation with a significant proportion of the patient population referred to external facilities for continuation of hemodialysis.

Financial constraints were deemed to be one of the main challenges to the provision of hemodialysis services. Although a popular option, NHIF coverage is not 100%, meaning

that there is still a proportion of the dialysis population who are self-sponsored. According to Naicker et al (53) majority of self-sponsored patients in Sub-Saharan Africa are unable to sustain dialysis for a duration exceeding 6 months. In this regard, the proposed strategy is to create awareness of the benefits of a NHIF scheme and to seek administrative interventions such as subsidies and waivers for additional treatment related costs that are not covered by the NHIF.

The rising patient burden coupled with the shortage of both staff and equipment places undue strain on hemodialysis service delivery. According to Ndambuki et al (26) the number of dialysis machines in operation at that time barely met the patient demand, except in instances that patients opted to dialyze in external facilities or defaulted. The proposed strategies to mitigate the issue of resource availability include improving organization within the units by use of schedules and rotas, fostering strong teamwork, technical support to ensure that the available machines remain in good working condition and on job training of staff.

It is noteworthy that some of the interventions recommended in this study are ongoing with an additional seventeen dialysis units having been constructed and set to commence providing services.(7)

### **5.1 CONCLUSION**

In this study patient and provider perceptions, as well as an assessment of resource availability were focal to the evaluation of the quality of maintenance hemodialysis services. Patient perception to the quality of services was positive overall. The aspects of care perceived negatively included: waiting time, explaining aspects of care and blood results in a way that is easy to comprehend and concerning the amount of time doctors spent with the patient. The recommendations proposed by patients included: increase in dialysis machines, comprehensive NHIF funding, improvement in service delivery and improvement in waiting time.

The perception of providers was that financial constraints, patient burden and shortage of staff hampered service delivery. The recommendations made in this regard included: financial interventions such as NHIF, capacity building to cater for rising patent burden, referral and transplantation services.

The implications of this study are that the participation of patients and providers in the evaluation of the quality of maintenance haemodialysis services offers valuable insight into the unique challenges faced and potential improvement strategies, it should therefore be encouraged.

### **5.2 RECOMMENDATIONS**

- Sensitize the staff on the report and set strategies for improvement in maintenance hemodialysis service delivery.
- ii. Creation of awareness of NHIF scheme, especially in the rural areas and implementing appropriate administrative interventions to increase access to hemodialysis services.
- iii. Address patient concerns by increasing machines, training more staff to cater for the high patient burden & allocating more specialists.

#### **5.3 LIMITATIONS**

- Due to time constraints the study design selected permits for an assessment at one
  point in time. A longitudinal design would be suitable to allow for a follow up
  assessment as an exact measure of improvement.
- ii. Response bias was anticipated because the questionnaire was interviewer administered. The principal investigator and research assistants sought to minimize this by making no attempt to expound on or clarify any of the questions.

#### REFERENCES

- 1. Daugirdas J, Depner T, Inrig J, et al. KDOQI Clinical Practice Guideline for Hemodialysis Adequacy: 2015 Update. Am J Kidney Dis. 66(5):884–930.
- 2. Bamgboye E. Hemodialysis: management problems in developing countries, with Nigeria as a surrogate. Kidney Int Suppl. 2003 Feb;(83):S93–5.

- 3. Lozano R, Naghavi M, Foreman K, et al. Global and regional mortality from 235 causes of death for 20 age groups in 1990 and 2010: a systematic analysis for the Global Burden of Disease Study 2010. Lancet. 2012 Dec 15; 380(9859):2095–128.
- 4. Hamer R, El Nahas A. The burden of chronic kidney disease. BMJ. 2006 Mar 11;332(7541):563–4.
- 5. Anand S, Bitton A, Gaziano T. The gap between estimated incidence of end-stage renal disease and use of therapy. PloS One. 2013; 8(8):e72860.
- 6. Bamgboye E. End-stage renal disease in sub-Saharan Africa. Ethn Dis. 2006;16(2 Suppl 2):S2-5 9.
- 7. Managed Equipment Service project on course. MINISTRY OF HEALTH [Internet]. [cited 2017 Sep 8]. Available from: http://www.health.go.ke
- 8. Coresh J, Selvin E, Stevens L, et al. Prevalence of Chronic Kidney Disease in the United States. JAMA. 2007; 298(17):2038.
- 9. Coresh J, Astor B, Greene T, et al. Prevalence of chronic kidney disease and decreased kidney function in the adult US population: Third National Health and Nutrition Examination Survey. Am J Kidney Dis. 2003; 41(1):1–12.
- 10. Chadban S, Briganti E, Kerr P, et al. Prevalence of kidney damage in Australian adults: The AusDiab kidney study. JASN. 2003; 14(7 Suppl 2):S131–8.
- 11. Nugent R, Fathima S, Feigl A, et al. The Burden of Chronic Kidney Disease on Developing Nations: A 21st Century Challenge in Global Health. Nephron Clin Pract. 2011;118(3):c269–77.
- 12. Codreanu I, Perico N, Sharma S, et al. Prevention programmes of progressive renal disease in developing nations. Nephrol Carlton Vic. 2006 Aug;11(4):321–8.
- 13. Atkins R. The epidemiology of chronic kidney disease. Kidney Int Suppl. 2005 Apr;(94):S14–8.
- 14. Sumaili E, Cohen E, Zinga C, et al. High prevalence of undiagnosed chronic kidney disease among at-risk population in Kinshasa, the Democratic Republic of Congo. BMC Nephrol. 2009;10:18.
- 15. Srinath K, Shah B, Varghese C, et al. Responding to the threat of chronic diseases in India. Lancet Lond Engl. 2005 Nov 12;366(9498):1744–9.
- 16. Rajapurkar M, John G, Kirpalani A, et al. What do we know about chronic kidney disease in India: first report of the Indian CKD registry. BMC Nephrol. 2012;13:10.
- 17. World Bank. World development indicators 2014 [Internet]. Washington: World Bank Publications; 2014 [cited 2016 Mar 15]. Available from: http://public.eblib.com
- 18. Mushi L, Marschall P, Fleßa S. The cost of dialysis in low and middle-income countries: a systematic review. BMC Health Serv Res [Internet]. 2015 Jun [cited 2016 Mar 15];15(1).

- 19. Kamau E, Kayima J, Otieno CF. The Determinants of Health Related Quality Of Life of patients on maintenance haemodialysis at Kenyatta National Hospital, Kenya. East Afr Med J. 2014 Oct;91(10):368–74.
- 20. Bello BT. Identifying the Barriers to Achieving Sustainable Dialysis Programs in Sub-Saharan Africa: Nigeria as a Reference Point. J Nephrol Ther. 2014;4:186.
- 21. Naicker S, Eastwood J, Plange-Rhule J, et al. Shortage of healthcare workers in sub-Saharan Africa: a nephrological perspective. Clin Nephrol. 2010 Nov;74 Suppl 1:S129–33.
- 22. Katz I, Gerntholtz T, Naicker S. Africa and nephrology: the forgotten continent. Nephron Clin Pract. 2011;117(4):c320–7.
- 23. Mullan F, Frehywot S, Omaswa F, et al. Medical schools in sub-Saharan Africa. Lancet. 2011 Mar 26;377(9771):1113–21.
- 24. World Development Indicators | The World Bank [Internet]. [cited 2016 Mar 29]. Available from: http://wdi.worldbank.org/table/2.12
- 25. Kwalima J. Barriers to access of quality renal replacement therapy in end-stage renal disease patients at the Kenyatta national hospital. IOSR-JNHS.2015;4(16):24-31.
- 26. Ndambuki J. The level of satisfaction and perception on quality of nursing services in renal unit Kenyatta National Hospital. OJN. 2013;13:186-94.
- 27. Groenewegen P, Kerssens J, Sixma J, et al. What is important in evaluating health care quality? An international comparison of user views. BMC Health Serv Res. 2005 Feb 21;5(1):16.
- 28. Shaller D. Patient-Centered Care: What Does It Take? The Commonwealth Fund no. 1067 Oct 2007 [Internet]. [cited 2016 Mar 29]. Available from: http://www.commonwealthfund.org/
- 29. Performance Audit Report of the Auditor-General Specialized Healthcare at Kenyatta National Hospital | Blog | Kenya Devolution Hub [Internet]. [cited 2016 Mar 29]. Available from: http://devolutionhub.or.ke/
- 30. International Alliance of Patients' Organizations | A global voice for patient-centred healthcare [Internet]. [cited 2016 Mar 29]. Available from: https://www.iapo.org.uk/
- 31. Institute of Medicine (U.S.), editor. Crossing the quality chasm: a new health system for the 21st century. Washington, D.C: National Academy Press; 2001. 337 p.
- 32. Epstein R, Fiscella K, Lesser CS, et al. Why the nation needs a policy push on patient-centered health care. Health Aff Proj Hope. 2010 Aug;29(8):1489–95.
- 33. Stewart M, Brown J, Donner A, et al. The impact of patient-centered care on outcomes. J Fam Pract. 2000 Sep;49(9):796–804.
- 34. Engelhardt K. [Patient-centered medicine: a physician's challenge]. Dtsch Med Wochenschr 1946. 2010 Aug;135(33):1618–20.

- 35. The Beryl Institute Improving the Patient Experience [Internet]. [cited 2016 Mar 29]. Available from: http://www.theberylinstitute.org/
- 36. Al-Abri R, Al-Balushi A. Patient Satisfaction Survey as a Tool Towards Quality Improvement. Oman Med J. 2014 Jan 15;29(1):3–7.
- 37. Boulding W, Glickman S, Manary M. Relationship between patient satisfaction with inpatient care and hospital readmission within 30 days. Am J Manag Care. 2011 Jan;17(1):41–8.
- 38. Wiig S, Storm M, Aase K, et al. Investigating the use of patient involvement and patient experience in quality improvement in Norway: rhetoric or reality? BMC Health Serv Res. 2013;13:206.
- 39. Manary M, Boulding W, Staelin R, et al. The patient experience and health outcomes. N Engl J Med. 2013 Jan 17;368(3):201–3.
- 40. LaVela S, Gallan. Evaluation and measurement of patient experience. PXJ. 2014 April;1(1):28-36.
- 41. Bleich S. How does satisfaction with the health-care system relate to patient experience? Bull World Health Organ. 2009 Apr 1;87(4):271–8.
- 42. WHO | World Health Organization [Internet]. [cited 2016 Mar 29]. Available from: http://www.who.int/en/
- 43. Cronin J, Taylor S. Measuring Service Quality: A Reexamination and Extension. J Mark. 1992 Jul;56(3):55.
- 44. Wisdom J, Creswell J. Mixed Methods: Integrating Quantitative and Qualitative Data Collection and Analysis While Studying Patient-Centered Medical Home Models | Agency for Healthcare Research and Quality. February 2013. AQHR Publication No.13-0028-EFMixed Methods.
- 45. In-Center Hemodialysis CAHPS (Official) > Home [Internet]. [cited 2016 Mar 29]. Available from: https://ichcahps.org/
- 46. Consumer Assessment of Healthcare Providers and Systems | cahps.ahrq.gov [Internet]. [cited 2016 Mar 29]. Available from: https://cahps.ahrq.gov/
- 47. Agency for Healthcare Research & Quality [Internet]. [cited 2016 Mar 29]. Available from: http://www.ahrq.gov/
- 48. NQF: Home [Internet]. [cited 2016 Mar 29]. Available from: http://www.qualityforum.org/Home.aspx
- 49. Boyce MA. Conducting in-depth interviews: A Guide for Designing and Conducting In-Depth Interviews for Evaluation Input. Pathfinder International. May 2006
- 50. Hsieh H-F, Shannon S. Three Approaches to Qualitative Content Analysis. Qual Health Res. 2005 Nov 1;15(9):1277–88.
- 51. Kenya GO. Constitution of kenya: adapted, 6th may, 2010. [S.l.]: Lulu Com; 2013.

- 52. Grodin MA, editor. Health and human rights in a changing world. New York, NY: Routledge; 2013. 647 p.
- 53. Naicker S. End-stage renal disease in sub-Saharan and South Africa. Kidney Int Suppl. 2003 Feb;(83):S119–22.
- 54. Were AJ, McLigeyo SO. Cost consideration in renal replacement therapy in Kenya. East Afr Med J. 1995 Jan;72(1):69–71.
- 55. Moosa M, Kidd M. The dangers of rationing dialysis treatment: the dilemma facing a developing country. Kidney Int. 2006 Sep;70(6):1107–14.
- 56. Khanna U. The Economics of Dialysis in India. Indian J Nephrol. 2009;19(1):1.
- 57. Naicker S. End-stage renal disease in Sub-Saharan Africa. Kidney Int Suppl. 2013 May;3(2):161–3.
- 58. The Kenya health sector strategic and investment plan KHSSP 2003-2017 [Internet]. [cited 2016 Mar 29].
- 59. Vision2030 | Home [Internet]. [cited 2016 Mar 29]. Available from: http://www.vision2030.go.ke/
- 60. National Health Sector Strategic Plan NHSSP II 2005-2010 [Internet]. [cited 2016 Mar 29].
- 61. Dohoo I, Martin W, Stryhn H. Methods in epidemiologic research. Charlottetown: VER; 2012. 890 p
- 62. Mason M. Sample Size and Saturation in PhD Studies Using Qualitative Interviews. Forum Qualitative Sozialforschung / Forum: Qualitative Sozial Research 11(3), Art.8
- 63. Weidmer B, Cleary P, Keller S, et al. Development and Evaluation of the CAHPS (Consumer Assessment of Healthcare Providers and Systems) Survey for In-Center Hemodialysis Patients. Am J Kidney Dis. 2014 Nov;64(5):753–60.
- 64. Wood R, Paoli C, Hays R, et al. Evaluation of the Consumer Assessment of Healthcare Providers and Systems In-Center Hemodialysis Survey. Clin J Am Soc Nephrol. 2014 Jun 6;9(6):1099–108.
- 65. Landis J, Koch G. The measurement of observer agreement for categorical data. Biometrics. 1977 Mar;33(1):159–74.
- 66. Mutiso J. Knowledge, attitudes and practices on measures to retard disease progression among chronic kidney disease patients at Kenyatta National Hospital. MMed dissertation 2012.
- 67. Dantoye A. A single-center 7-year experience with end-stage renal disease care in Nigeria-a surrogate for the poor state of ESRD care in Nigeria and other sub-Saharan African countries: Advocacy for a global fund for ESRD care program. International Journal of Nephrology Vol. 2012.
- 68. Farley D, Wiseman S, Quigley D. Improving Interactions with Patients in a Dialysis Facility. Agency for Healthcare Research Quality.
- 69. Bello, Aminu K et al. Effective CKD care in European countries: Challenges and opportunities for health policy. Am J Kidney Dis; 65(1):15-25.39

### APPENDIX I: CONSENT FORM

# AN EVALUATION OF MAINTENANCE HEMODIALYSIS SERVICE PROVISION IN RESOURCE LIMITED SETTINGS: A QUALITY OF CARE SURVEY

#### **Part I: Information Sheet**

#### Introduction

My name is Dr. Kariuki. I am doing to study to evaluate the services you receive in the Renal Unit at [The Facility] I seek your participation in this study because you undergo hemodialysis in this unit. Make sure you thoroughly read this form and feel free to ask any questions/ clarifications at any point, before going ahead and taking part in the study.

#### What is study about?

In carrying out this study, I want to understand your experience and perception of the hemodialysis service provided at the [The Facility]. This information is important as it informs the staff and administrators of the Renal Unit whether or not you are content with the service delivery. Your contribution to this study will assist in the effort of improving of service delivery in the Renal Unit.

#### What we will ask you to do

If you accept to participate in the study we will give you a structured questionnaire containing 32 questions to help us know more about you and your experience while undergoing dialysis at the renal unit.

## **Voluntary Participation**

Your participation in this research is entirely voluntary. It is your choice whether to participate or not. If you choose not to participate all the services you receive at this center will continue and nothing will change.

#### **Risks**

There is a risk that you may share some personal information by chance, or that you may feel uncomfortable talking about some of the topics. However, we do not wish for this to happen. You do not have to answer any question or take part in the survey if you feel the question(s) are too personal or if talking about them makes you uncomfortable

#### **Benefits**

The benefit you will derive is that your opinion on the provision of hemodialysis as a service will be taken into account. Your participation is likely to help us find out more about ways to improve hemodialysis services and patient care.

#### Reimbursements

You will not be provided any incentive to take part in the study.

## Confidentiality

The information obtained from of this study will be kept private. In the event that we publish the results obtained we will not include any information that will make it possible to identify you. The records will be kept in a secure lock cabinet/ password protected computer only the researchers will have access to the records.

#### Who to Contact

If you have any questions, you can ask them now or later. If you wish to ask questions later, you may contact any of the following: Dr. Kariuki, Resident, Department of Clinical Medicine and Therapeutics, University of Nairobi, Mobile No. 0732767121. Alternatively, contact the Chairperson KNH/UoN/ERC Tel. No. +2542726300 Ext 44102.

## **Part II: Certificate of Consent (This section is mandatory)**

I have read the foregoing information, or it has been read to me. I have had the opportunity to ask questions about it and any questions I have been asked have been answered to my satisfaction. I consent voluntarily to be a participant in this study

Print Name of Participant		
Signature of Participant		
Date		
Day/month/year		
If illiterate <sup>1</sup>		
Print name of witness	Thumb print of participant	
Signature of witness		
Date		
Day/month/year		
Statement by the researcher/person taked I confirm that the individual has not been of	9	consent has been given
freely and voluntarily. A copy has been pr		
Print Name & Signature of Researcher/	person taking the consent	
Date	_	
Day/month/year		

<sup>&</sup>lt;sup>1</sup> A literate witness must sign (if possible, this person should be selected by the participant and should have no connection to the research team). Participants who are illiterate should include their thumb print as well.

# APPENDIX II: STUDY PROFORMA

# **GENERAL INFORMATION**

1.	Study serial Number:	er:		
2.	I.P. NO:			
3.	Telephone contact:			
4.	Home address:			
5.	Age:			
6.	Sex: Male □ Fema	ale 🗆		
7.	Education level: None   Primary   Secondary   Tertiary			
8.	3. Sources of funds for hemodialysis: Salary □ Personal business/farming □ Family contributions □ Donations □ Insurance □ Other (Specify):			
CLI	NICAL CHARACTER	RISTICS		
10.	Aetiology of CKD		Diabetes	
			Hypertension	
			Diabetes and Hypertension	
			Glomerulonephritis	
			HIV	
			Obstructive Uropathy	
			Polycystic Kidney Disease	
			Unspecified cause	
			Other (Specify):	
10	. Is this your regular dial	ysis center? Yes	s at KNH? (Months/Years)  No  Tunneled catheter  Non-tunneled catheter	

# APPENDIX III: STUDY TOOL

# AN EVALUATION OF MAINTENANCE HEMODIALYSIS SERVICE PROVISION IN RESOURCE LIMITED SETTINGS: A QUALITY OF CARE SURVEY

# **Your Doctors**

These are doctors most involved in your dialysis care now. This includes doctors that you see in the dialysis unit and at the renal clinic.

1.	In the last 3 months, how often did your doctors listen carefully to you?	
	¹□ Never	
	<sup>2</sup> Sometimes	
	<sup>3</sup> □ Usually	
	<sup>4</sup> □ Always	
2.	In the last 3 months, how often did your doctors explain things in a way that was easy for you to understand?	
	¹□ Never	
	<sup>2</sup> Sometimes	
	<sup>3</sup> □ Usually	
	<sup>4</sup> □ Always	
3.	In the last 3 months, how often did your doctors show respect for what you had to say?	
	Never	
	<sup>2</sup> Sometimes	
	<sup>3</sup> □ Usually	
	<sup>4</sup> □ Always	
4.	In the last 3 months, how often did your doctors spend enough time with you?	
	<sup>1</sup> Never	
	<sup>2</sup> Sometimes	
	<sup>3</sup> Usually	
	<sup>4</sup> □ Always	

5.	In the last 3 months, how often did you feel your doctors really cared about you as a person?		
	¹□ Never		
	<sup>2</sup> Sometimes		
	<sup>3</sup> □ Usually		
	<sup>4</sup> Always		
The	e Dialysis Center Staff		
	the next questions, dialysis center staff does <u>not</u> include doctors. Dialysis center staff ns nurses, technicians, dietitians, and social workers at this dialysis center.		
6.	In the last 3 months, how often did the dialysis center staff listen carefully to you?		
	<sup>1</sup> Never		
	<sup>2</sup> Sometimes		
	<sup>3</sup> ☐ Usually		
	<sup>4</sup> □ Always		
7.	In the last 3 months, how often did the dialysis center staff explain things in a way that was easy for you to understand?		
	¹□ Never		
	<sup>2</sup> Sometimes		
	<sup>3</sup> □ Usually		
	<sup>4</sup> □ Always		
8.	In the last 3 months, how often did the dialysis center staff show respect for what you had to say?		
	¹□ Never		
	<sup>2</sup> Sometimes		
	<sup>3</sup> □ Usually		
	<sup>4</sup> □ Always		
9.	In the last 3 months, how often did the dialysis center staff spend enough time with you?		
	<sup>1</sup> Never		
	<sup>2</sup> Sometimes		
	<sup>3</sup> □ Usually		
	<sup>4</sup> □ Always		

10.	In the last 3 months, how often did you feel the dialysis center staff really cared about you as a person?		
	<ul> <li>Never</li> <li>Sometimes</li> <li>Usually</li> <li>Always</li> </ul>		
11.	In the last 3 months, how often did dialysis center staff make you as comfortable as possible during dialysis?		
	<ul> <li>Never</li> <li>Sometimes</li> <li>Usually</li> <li>Always</li> </ul>		
12.	In the last 3 months, did dialysis center staff keep information about you and your health as private as possible from other patients? $^{1}\square  Yes$		
	$^{2}\square$ No		
13.	In the last 3 months, did you feel comfortable asking the dialysis center staff everything you wanted about dialysis care?		
	$ \begin{array}{ccc}  & \text{Yes} \\  & \text{2} & \text{No} \end{array} $		
14.	In the last 3 months, how often did dialysis center staff check you as closely as you wanted while you were on the dialysis machine?		
	Never Sometimes		
	3 Usually 4 Always		
15.	In the last 3 months, did any problems occur during your dialysis?		
	Yes $ \begin{array}{ccc} ^{1} & \text{Yes} \\ ^{2} & \text{No} \rightarrow \text{If No, Go to Question 17} \end{array} $		

16.	5. In the last 3 months, how often was the dialysis center staff able to manage problems during your dialysis?		
	<ul> <li>Never</li> <li>Sometimes</li> <li>Usually</li> <li>Always</li> </ul>		
	se remember that for these questions, dialysis center staff does <u>not</u> include doctors. ysis center staff means nurses, technicians, dietitians, and social workers at this dialysis er.		
17.	In the last 3 months, did dialysis center staff talk to you about what you should eat and drink?		
	$^{1}\square$ Yes $^{2}\square$ No		
18.	In the last 3 months, how often did dialysis center staff explain blood test results in a way that was easy to understand?		
	<sup>1</sup> Never		
	<sup>2</sup> Sometimes <sup>3</sup> Usually		
	<sup>4</sup> □ Always		
19.	Has dialysis center staff ever told you what to do if you experience a health problem at home?		
	$ \begin{array}{ccc} ^{1} \square & \text{Yes} \\ ^{2} \square & \text{No} \end{array} $		
The	e Dialysis Center		
20.	In the last 3 months, when you arrived on time, how often did you get put on the dialysis machine within 15 minutes of your appointment or shift time?		
	<sup>1</sup> Never		
	<sup>2</sup> Sometimes		
	<sup>3</sup> ☐ Usually <sup>4</sup> ☐ Always		
	•		

41.	in the last 5 months, now often was the diarysis center as clean as it could be:
	¹□ Never
	<sup>2</sup> Sometimes
	<sup>3</sup> □ Usually
	4 Always
	Li Aiways
Tre	eatment
ques	next few questions ask about your care in the last 12 months. As you answer these stions, think only about your experience at [FACILITY NAME], even if you have not a receiving care there for the entire 12 months.
22.	You can treat kidney disease with dialysis at a center, or kidney transplant, or with peritoneal dialysis. In the last 12 months, did your kidney doctors or dialysis center staff talk to you as much as you wanted about which treatment is right for you?
	¹ Yes
	$^{2}\square$ No
23.	Are you eligible for a kidney transplant?
	<sup>1</sup> $\Box$ Yes → If Yes, Go to Question 25
	<sup>2</sup> No
	3 I don't know → If Don't Know, Go to Question 25
24.	In the last 12 months, has a doctor or dialysis center staff explained to you why you are not eligible for a kidney transplant?
	¹ Yes
	2  No
25.	In the last 12 months, were you as involved as much as you wanted in choosing the treatment for kidney disease that is right for you?
	¹ Yes
	$2\square$ No
26.	In the last 12 months, were you ever unhappy with the care you received at the dialysis center or from your kidney doctors?
	¹ Yes
	$^{2}$ No → If No, don't respond to 27 & 28

27.	In the last 12 months, did you ever talk to someone on the dialysis center staff about this? <sup>1</sup> Yes <sup>2</sup> No $\Rightarrow$ If No, don't respond to 28			
28.	In the last 12 months, problems?  1 Never 2 Sometimes 3 Usually 4 Always	how often were you satis	sfied with the way they handled these	
29.	What is your view on	the care received from d	octors in the dialysis unit?	
	•••••	•••••	•••••••••••••••••••••••••••••••••••••••	
30.	What is your view on unit?	the care received from st	taff (nurses, nutritionists) in the dialysis	
31.	Do you feel adequately informed about your current condition and the treatment you are undergoing?		urrent condition and the treatment you	
	Yes	No 🗆	I don't know 🗆	
32.	•	•	sis, what do you feel is the aspect that ement would you want to be made?	

Thank you for your participation.

### APPENDIX IV: IN-DEPTH INTERVIEW GUIDE

I want to thank you for taking the time to meet with me today.

My name is Dr. Kariuki, and I would like to talk to you about your experiences in the provision of hemodialysis at this facility. Specifically, as one of the components of our overall program evaluation we are assessing program effectiveness in order to capture lessons that can be used in future interventions. The interview should take less than 20 minutes. I will be taping the session, as well as taking down some notes, because I don't want to miss any of your comments. Because we're on tape, please be sure to speak up so that we don't miss your comments. All responses will be kept confidential. This means that your interview responses will only be shared with research team members and we will ensure that any information we include in our report does not identify you as the respondent. Remember, you don't have to talk about anything you don't want to and you may end the interview at any time. Are there any questions about what I have just explained?

Are you willing to participate in this	interview? Yes	No 🗆
Interviewee	Signature	Date

- 1. What is your assigned role and duties in this dialysis unit?
- 2. How long have you been working in this unit?
- 3. What challenges do you experience in day to day care of patients on hemodialysis?
- 4. How do you overcome the challenges?
- 5. Do factors such as work shift hours, patient burden and working conditions affect the quality of care you provide to hemodialysis patients? If so, how?
- 6. In your opinion what gaps exist in the care of individuals undergoing hemodialysis?
- 7. What measures would you like put in place to improve the quality of care given to patients on hemodialysis at this facility?
- 8. Is there anything more you would like to add?

I'll be analyzing the information you and others gave me and submitting a draft report to the organization in two months. I'll be happy to send you a copy to review at that time, if you are interested.

## Thank you for your time

# APPENDIX V: CHECKLIST FOR RESOURCE AVAILABILITY

<u>Staff</u>	
Number of Doctors:	
Number of Nurses:	
Number of dialysis stations:	
Number of operational machin	es
Number of chronic patients:	
Staff to patient ratio:	
No. on 3 sessions/week:	
No. on 2 sessions/week:	
Vascular access (number)	
AV Fistula:	
Grafts:	
Catheters:	
Auxiliary facilities	
Water assessment report	
Facility for Chronic HBV patie	ents Yes $\square$ No $\square$
<u>Transplantation</u>	
Number on waiting list	
Number of transplants	