# PERSONNEL RECORDS SYSTEM FOR PAMBA ENGINEERING LIMITED

THE SYSTEM WAS DEVELOPED AS PARTIAL FULFILMENT FOR THE REQUIREMENTS OF THE POSTGRADUATE DIPLOMA

IN COMPUTER SCIENCE

BY

E. B. Ngaiza

INSTITUTE OF COMPUTER SCIENCE

UNIVERSITY OF NAIROBI

**OCTOBER**, 1993



# TABLE OF CONTENTS

CONTENTS	PAGE
CHAPTER ONE: INTRODUCTION AND TERMS OF REFERENCE	
1.0.0 INTRODUCTION	2
1.1.0 PAMBA ENGINEERING LTD. BACKGROUND. 1.1.1 ORGANIZATION STRUCTURE. 1.1.1.1 SUPPLIES DEPARTMENT. 1.1.1.2 GARAGE DEPARTMENT. 1.1.1.3 ENGINEERING DEPARTMENT. 1.1.1.4 COTTON TRAINING DEPARTMENT. 1.1.1.5 FINANCE DEPARTMENT. 1.1.1.6 MANPOWER DEV. AND ADMINISTRATION. 1.1.1.7 DAR-ES-SALAAAM BRANCH. 1.1.1.8 AUDIT SECTION.	
1.2.0 TERMS OF REFERENCE. 1.2.1 PROBLEM DEFINITION. 1.2.2 METHODOLOGY. 1.2.2.1 FACT FINDING. 1.2.2.2 SYSTEM DESIGN. 1.2.2.3 SYSTEM DEVELOPMENT AND IMPLEMENTATION	
CHAPTER TWO: INFORMATION REQUIREMENT ANALYSIS	
2.0.0 INFORMATION REQUIREMENT ANALYSIS	
2.1.0 CURRENT SYSTEM PERFORMANCE. 2.1.1 PERSONNEL RECORDS MANAGEMENT. 2.1.2 UPDATES. 2.1.3 OTHER SYSTEMS INTERLINKED WITH PERSONNEL. 2.1.4 OTHER SYSTEMS NOT YET INTERFACED WITH PERSO	
2.1.5 INPUT TO THE SYSTEM. 2.1.6 INFORMATION FLOW CHART. 2.1.7 OUTPUTS FROM THE SYSTEM. 2.1.8 PERSONNEL REPORTS. 2.1.9 HANDICAPS OF THE CURRENT.	
CHAPTER THREE: SYSTEMS ANALYSIS	
3.0.0 SYSTEMS ANALYSIS	
3.1.0 DESCRIPTION OF THE EXISTING PROBLEM	
3.2.0 ORGANIZATIONAL ANALYSIS. 3.2.1 KEY SUCCESS FACTORS OF PEL. 3.2.2 WEAKNESSES IN COMPUTERIZING ITS ACTIVITIES. 3.2.3 THREATS TO THE COMPUTERISING ITS ACTIVITIES 3.2.4 POTENTIAL STRENGTH IN COMPUTERIZING ACTIVIT 3.2.5 OPPORTUNITIES IN COMPUTERIZING ACTIVITIES.	

# CONTENTS

D	Λ.	$\alpha$	12
r	n	G	ы
		-	-

3	3.3. 3.3. 3.3. 3.3. 3.3. 3.3.	6 STRATEGIC IMPACT OF COMPUTERIZATION430 PLANNED INFORMATION ANALYSIS441 AIMS OF SOLUTION TO THE PROBLEM442 POTENTIAL USERS453 FEASIBILITY STUDY454 SCOPE OF PLANNED SYSTEM485 INPUT TO THE SYSTEM483.3.5.1 SOURCE OF INPUTS TO THE SYSTEM49SYSTEM PROECTION49
3	.3.7 H	HARDWARE AND SOFTWARE REQUIREMENTS
З	.3.8 H	PROCESSING
3	.3.9 8	SYSTEM OUTPUTS
CHA	PTER I	OUR: SYSTEM DESIGN
4.	0.0	SYSTEM DESIGN
	4.1. 4.1. 4.1. 4.1. 4.1.	DATA MODELLING.531 RELATIONS AMONG DIFFERENT ENTITIES554.1.1.1 RELATIONSHIP AMONG DIFFERENTE ENTITIES564.1.1.2 PERSONNEL ENTITY E-R DIAGRAM.583 KEY ATTRIBUTES594 ENTITIES WITH COMPLETE SET OF ATTRIBUTES.605 DATA DICTIONARY656 INPUT AND OUTPUT DESIGN.734.1.6.1 INPUT DOCUMENTS.764.1.6.2 INPUT DOCUMENT77SYSTEM DESIGN METHODOLOGY.79
		1 DATABASE FILES TO BE ACCESSED.       80         4.2.1.1 DATABASE DESIGN.       81         4.2.1.2 DATABASE STRUCTURES.       83         2 DATABASE ACCESS METHODS.       88
CHAP	TER FI	IVE: SYSTEM IMPLEMENTATION
5.	0.0	SYSTEM IMPLEMENTATION
5.	1.0	PROGRAM DEVELOPMENT
5.	2.0	SYSTEM CONTROLS
5.	3.0	FILES AND TYPES OF THEIR EXTENSIONS
5.	4.0	PROGRAM DESIGN DOCUMENTATION

# CONTENTSPAGECHAPTER SIX: CONCLUSION.1186.0.0CONCLUSION.1196.1.0WHAT HAS BEEN DONE SO FAR.1196.2.0WHAT IS REMAINING.1196.3.0PROBLEMS ENCOUNTERED.120

# TABLE OF CONTENTS FOR APPENDICES

# APPENDIX

PAGE

# APPENDIX A

### APPENDIX B

SAMPLE MENUS, SCREEN LAYOUTS AND INPUTS......B1

# APPENDIX C

SAMPLE OUTPUTS.....C1

# APPENDIX D

SAMPLE PROGRAMS.....D1

# APPENDIX E

USER GUIDE MANUAL.....E1

### ACKNOWLEDGEMENT

I wish to express my heartfelt thanks to my Supervisor Dr. Okelo Odongo whose support, guidance and encouragement enabled me to conclude this project.

I would also like to express my sincere appreciation to the Canadian Training For Tanzanian Women without whose sponsorship I could not have pursued this course. Along with the sponsor I wish to thank Mrs M.Mvungi of TFTW, Mr M.J.N.Ntabonwa, Mr E.Kitwala and the administrative staff of Pamba Engineering Ltd for their invaluable support rendered to me throughout the course.

My acknowledgement also go to academic, non academic staff and fellow students of the institute of Computer Science for ideas and knowledge they voluntarily shared with me.

I wish to use this opportunity also to express my deep gratitute to my husband mr B. Ngaiza, my sons Jim and Helmes, and all members of my family who missed me during my stay at Chiromo but whose prayers and support were a great inspiration.

I remain indebted to you all and may God bless you.

CHAPTER ONE

INTRODUCTION AND TERMS OF REFERENCE

# 1.0.0 INTRODUCTION

The purpose of this project is to design and implement the computer based Personnel Records System for the department of Manpower Development and Administration of Pamba Engineering Limited (PEL). In the current system of PEL, most of the required personnel records are not reflected and cannot be easily retrieved.

The proposed system is expected to reveal and rectify this malady. After a detailed interview with PEL management it was evident that a computerised personnel system will be of great help to the management in retrieval of the required information. In this aspect the proposed system will enable the Manpower and Administrative department to be central and active in serving other departments with the required information in the most efficient way for effective management.

# 1.1.0 PAMBA ENGINEERING LIMITED BACKGROUND

Pamba Engineering Limited (PEL) is a medium sized and centralised organisation. PEL is situated in Mwanza town, a Lake Region Zonal town in the western part of Tanzania. PEL is the company that emerged from Tanzania Cotton Marketing Board (TCMB), a parastatal organisation for promotion of cotton growing in the lake region of western part of Tanzania.

PEL was operational since 1989 with an intention of running her business privately, and independent from the mother company, Tanzania Cotton Marketing Board. The company was also under indirect government control on import support. That is, in order to import spares from abroad, the company pays

local currency to the government (treasury) that covers the equivalent amount to be paid in foreign currency by the government. The local currency is normally paid to the government by instalments. So, it is very important that the government approves the purchase order before the company can order from abroad. The main share holders in PEL are public institutions which include Tanzania Cotton Marketing Board and Cotton Unions of Western part of Tanzania.

The broad objective of PEL (The former Central Workshop) was to provide services to the agro based industry especially cotton in the country. That is to provide a wide range of activities with more emphasis on providing engineering repairs and maintenance services, together with replacement of parts for the cotton ginning and oil mill industries in Tanzania. Also PEL generally undertake all such technical services as may be necessary for the operation of those industries. Further the company provides facilities for training of ginnery and oil mill personnel, while repair and maintenance of trucks for cotton haulage ( i.e. from villages to ginneries ) is performed by the Garage department of the company.

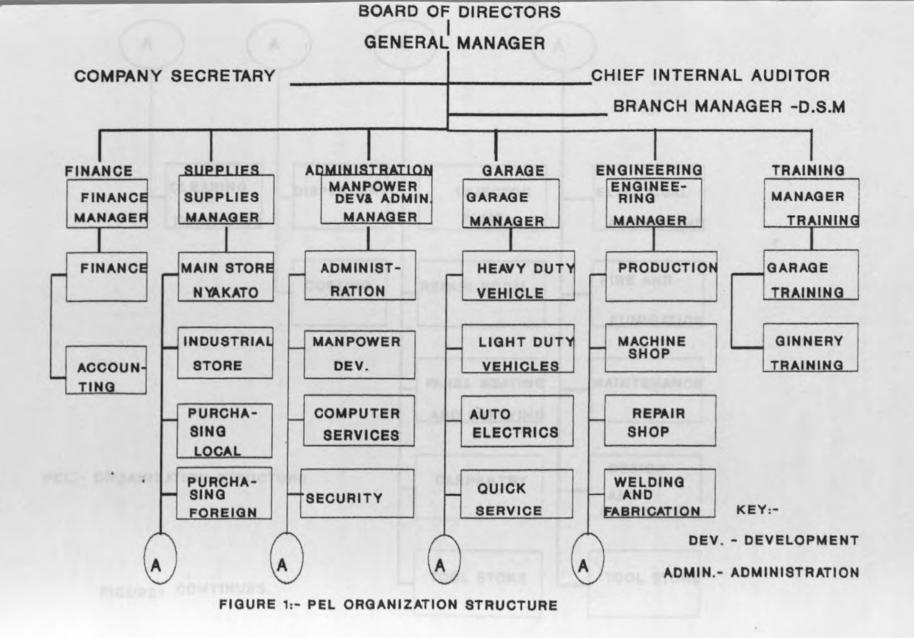
PEL has been the Central Workshop for TCMB since late seventies. The Workshop Manager was by then the head of the department and was reporting to the TCMB Regional Manager.

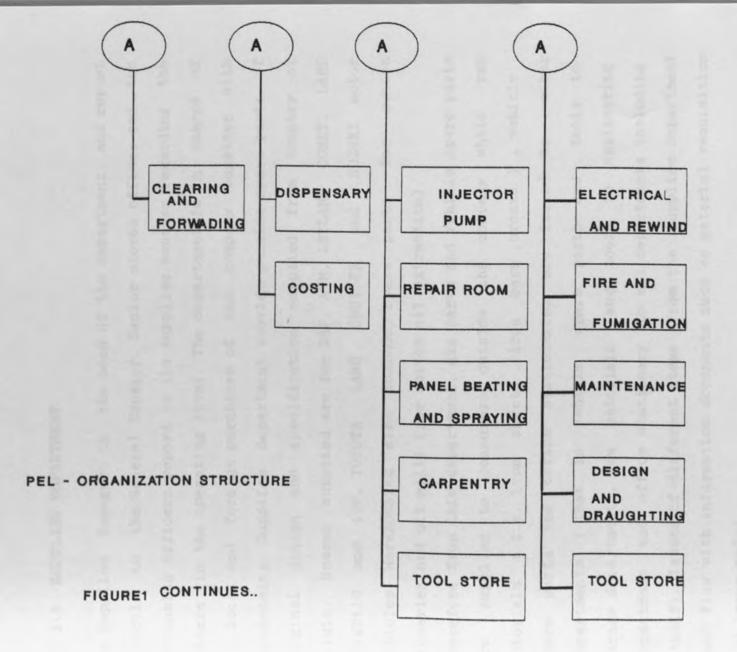
Efforts leading to establishment of PEL started in mid 1980's when Tanzania wanted to establish an organization to help develop the cotton industry in the country. In February 1986, a meeting chaired by the Tanzania Cotton Marketing Board and attended by

representative from cotton co-operative Unions, decided that an engineering company to cater for the cotton ginneries be incorporated. The result was PEL registered on 17th August 1988 with initial authorized share capital of USD 300,000 which has now expanded to USD 4,500,000 reflecting the expanded activities and asset base of the company. PEL is a dynamic new institution and has room for further investment from partners who can add to its corporate success financially and technically.

# 1.1.1 ORGANIZATION STRUCTURE

The organizational system structure appears with a Board of Directors focal point at its apex, who appoint the General Manager as a chief executive officer and the senior management executive staff. Furthermore the organization is divisionalized as six departments and a branch office. The six departments include Garage, Engineering, Supplies, Cotton Training, Manpower Development and Administration, and finance department. The six departments are located in the same region (Mwanza) and a branch office in the capital of the country Dar-es-salaam. PEL currently employ 233 employees. For further details refer to Fig. 1.





5A

# 1.1.1.1 SUPPLIES DEPARTMENT

The Supplies Manager is the head of the department, and report directly to the General Manager. Senior stores officer and two purchasing officers report to the supplies manager regarding the matters in the operating level. The department is in charge of all local and foreign purchases of the company together with warehousing. Supplies department provide genuine spare parts of original design and specification supplied from country of origin. Spares supplied are for DAF, AVM, LEYLAND COMET, LAND ROVER110 and 109, TOYOTA LAND CRUISER and SUZUKI motor vehicles. Warehousing also include spare parts for cotton ginneries and oil mills (for cotton oil extraction).

Therefore from this department, gin parts and vehicle spare parts are supplied to consumers outside the company while raw materials ( i.e. iron sheets , iron bars ,bronze ) , vehicle spare parts and office stationeries are issued to other departments ( that is vehicle spare parts and tools to Garage department , raw materials and tools to engineering department and office stationery to all departments including itself). Issues of different items from the supplies department must flow with information documents such as material requisition and issue notes.

# 1.1.1.2 GARAGE DEPARTMENT

The Garage Manager reports to the General Manager . Under the Garage Manager there is a Garage Engineer and four foremen who reports to the Engineer. The Manager here is being charged with

responsibility of generating revenue. All types of motor vehicle repair and maintenances are being performed by this department. Although it was established only to cater essentially for the cotton unions, it is able to offer services to the business community in general, and public at large. Activities include motor vehicle (trucks) body building (wooden) in carpentry section, injector pump services, engine overhaul, vehicle steam cleaning, panel beating and spraying for all types of motor vehicles, chassis and wheel alignment, gear box and differential overhaul services according to the demand of the customer, wheel balancing, quick service, when one just need a a day's job such as changing oil or greasing also finally vehicle evaluation and inspection including all aspects of automobile engineering.

# 1.1.1.3 ENGINEERING DEPARTMENT

Engineering department is headed by Engineering Manager. Under the department manager are four foremen and the technical unit.

#### A. The production Unit

There are five main areas of operation under this unit. These are:-

# I. Repair shop

This handles general repair jobs and provide engine parts, crank shafts, automobile parts and gin parts in general. This section should operate commercially in order to provide more market share for the department.

# II. Machine shop

There is specialized machinery in this section, mainly for the production of ginnery parts. This is done whenever orders are received from ginneries and oil mills.

# III. Welding and Fabrication

All types of welding work is undertaken. All accessories for ginneris are fabricated in this section . These include complete suction system, motor fans and their housings , large fuel tank for oil tankers and oil carriers are also fabricated.

This section should operate commercially in order to boost the market share for the Engineering department.

# IV. Electrical and Motor rewind

The section undertake motor rewinding works, transformer repairs and repair and maintenance of all types of other electrical

appliances. Motors of up to 100hp can be handled. This section also should be commercialised in order to increase market share for the Engineering department.

# V. Fire and Fumigation

Refilling of fire extinguishers is performed in this section. The section can also undertake fumigation of go-down, particularly cotton go-downs and other large warehouses. This section's activities should operate commercially, that is since the co-operative unions can not provide the service to themselves they will be obliged to use the services and at the same time some other customers will join the business in order to increase market share for the department's activities.

#### B. The Technical Services Unit

department should go commercial.

This is the three manned section under the technical Engineer, but provides important linkman's services. One of its major function is to compile a list of all types of spare parts needed by unions for the ginneries and oil mills. It ensures that this list is sent to the ministry of Industries and Trade where the decision of what spares can be locally manufactured and what spares can be imported is made. The Technical Service Engineer has to retrieve this decision with a government vetted list of spares that can be imported and those which should be bought locally. The Technical Service Engineer has the responsibility to ensure that these are ordered in accordance with the confirmed needs to the unions. Therefore due to the specialisation of services to Cotton cooperative Unions, the engineering Department is facing poor performance. Since the orders from the common customer are not so regular, some machines are idle in most of the time. The

# 1.1.1.4 COTTON TRAINING DEPARTMENT

The department is headed by the Cotton Training Manager. There are two sections within the department, namely Ginnery Training section headed by Ginnery Trainer and Garage Training section headed by Garage Trainer. The two report to the cotton Training Manager.

The department's activities consist of the following: First identification of areas of training needs among the cooperative union employees such as maintenance skills , knowledge and aptitude for ginning staff, vehicle mechanics and management. Secondly decide on courses which are organised into annual training programme, which are introduced to the unions, discussed , adjusted until finally accepted by the unions. Finally , the trainers prepare training materials while the Training Manager organises training venues.

If biases of provision of training to cotton industry personnel persists, the department should not operate as a revenue generating centre. Rather, it should operate as a Research and Development department.

# 1.1.1.5 FINANCE DEPARTMENT

The head of this department is Finance manager. Reporting to the latter include two accountants; one for finance and another for salaries. The Finance department offers support and assistance on the opportunities and profitability of the company.

# 1.1.1.6 MANPOWER DEVELOPMENT AND ADMINISTRATION DEPARTMENT

The head of the department is the Manpower Development and Administrative manager. Responsible to the head of department are Personnel and Administrative officer, Security officer, Systems officer and company medical officer. Objectives of the department includes provision of efficient administrative support services and sound personnel services to other departments in order to achieve or realise company goals. The department also deals with co-ordination of computer services, medical services to employees and family, security matters and public relations.

# 1.1.1.7 DAR-ES- SALAAM BRANCH

The branch office is newly established and is headed by the Branch Manager whose responsibility is to make sure that goods are cleared and forwarded the earliest time possible to avoid payment of demurrage charges. The Branch Manager co-ordinates with the head office concerning clearing and forwarding procedures till the delivery of the goods to the head office. Also facilitate co-ordinating with company's local, foreign suppliers and the government. The Branch Manager is also

responsible for public relations and market promotion . Together with the Branch Manager there is a Stores Officer who reports to the Supplies Manager.

# 1.1.1.8 AUDIT SECTION

The section is an independent one headed by the Senior Internal Auditor. Under Senior Internal Auditor there is an Internal Auditor and an Auditing clerk. The section is charged with internal control. Thus the section is primarily concerned with accounting controls and operational controls of the company.

# Problem justification

The need for the fast retrieval of accurate information relating to the workmanship and personnel records in PEL is critical. The personnel and Administration Manager and all departmental managers need to understand a great deal about the efforts of pursuing personnel policies and equally require speedy performance measurements to help them monitor the scheme they introduce. Management control information in varying forms is conventional and therefore its extension into the field of personnel Management is not surprising. However what is ironic is that the computerised personnel system is helping to persuade employees that they are not viewed as toys on the payroll but are recognised as people with enormous contribution to their work hence highly boosting their job satisfaction and service. The use of computer in the personnel field is thus of growing importance in PEL. After being in

operation the personnel record system is expected to be linked to other systems like the payroll system. Therefore as part of this assignment/project, the current personnel system is to be critically analysed in order to produce a desirable computer design for new personnel records.

# 1.2.0 TERMS OF REFERENCE

- TITLE : Design and implementation of a computerised Personnel Records Sytem for Pamba Engineering Limited (PEL).
- REASONS : To facilitate fast information retrieval and ease management of personnel in PEL.

# 1.2.1 PROBLEM DEFINITION

# Present set up of personnel department

Personnel section is headed by the Manpower Development and Administrative manager. All matters related to personnel welfare together with public relations are being performed by the department.

PEL employees personal particulars are being kept in personal files that are being accommodated by metal files cabinets.

The cabinets are normally locked for security. Formally personal particulars files are to be accessed by the company Chief executive, departmental heads and registry clerks. However misplacement of some personal information on documents and loss of the same has been experienced in the past.

This give rise to lack of information security especially if one incorporate this with lack of information back up. The registry is a section in Manpower Development and Administration department. There are a total of 466 staff personal particulars files kept in the personnel section of which 233 are in general files while and the same number are in confidential files.

Average time required to get information from any of the files for managerial action depends on the nature of information required and the volume of files to go through. For example it may take an average of three months to get staff appraisal report for all employees. Leave processing may take one week. Automating and networking the present system will solve the mentioned problems to a great extent.

Personnel to be covered in the system include:-

- All department heads
- middle cadre staff
- Production staff
- Supporting staff

# 1.2.2 METHODOLOGY

# 1.2.2.1 FACT FINDING

#### Interviews

Among employees interviewed were:-

The Chief Executive (The General Manager), Finance Manager, Manpower Development and Administration Manager, and Manpower Development Officer - The most potential user.

#### Document Review

The review was performed on different documents that originated from the Department of Manpower Development and Administration. Example of documents reviewed include: - (i) Personal Particulars (ii) Annual Appraisal Report Form (iii) Application For Leave (iv) Medical Report Form (v) Manpower Requisition Form (vi) Staff Performance Report Form (for officers confirmed in appointment or Serving on contract) (vii) Confirmation Report Forms (viii) Incentive package deductions. This may seem not to be familiar to the reader. The forms are to be filled on monthly basis indicating names and amounts to be deducted for employees who are not qualified to receive the whole package. The reason for deduction might base on coming late or not coming to work at all due to different authorised or non-authorized reasons. (ix) Personnel Status Report Form. Another document reviewed was Personnel Status Report Form which is normally produced weekly. Own experience

On addition to the above mentioned fact finding methods is the authors experience as an employee of the PEL for over three years.

# 1.2.2.2 SYSTEM DESIGN

In the system design, methodology used were E-R modelling, Data Dictionary and HIPO charts (Hierarchy, Input, Process and Output). See chapter four.

# 1.2.2.3 SYSTEM DEVELOPMENT AND IMPLEMENTATION

System Development and Implementation was performed by using Database Package(dBASE VI)

The following were considered during selection of the package:-

- Easy to use by non computer personnel. That is have got user friendly features which take care of user carelessness.
- Ergonic design like location of command keys.
- To meet user requirement like provision of acceptable interface.

CHAPTER TWO

# INFORMATION REQUIREMENT ANALYSIS

# 2.0.0 INFORMATION REQUIREMENT ANALYSIS

# 2.1.0 CURRENT SYSTEM PERFORMANCE

The responsibility for personnel records system rests with the Manpower Development and Administration department and the registry section. Under the Manpower development and Administration are the following sections:-

- Administration
- Manpower Development (personnel)
- Computer services
- Security
- Dispensary

Both Manpower Development and Administration are headed by Personnel and Administrative Officer, while Computer Services is headed by a systems Officer and Dispensary is headed by the company Medical Officer. The Security section is supposed to be headed by the Security Officer but currently the post is vacant and therefore the Head Security Guard reports directly to the Department Manager. All section heads mentioned above report directly to the Manpower Development and Administrative manager.

Activities are performed as follows:-

Administration

- Repair and maintenance of office machines, furniture and buildings.
- Provide transport services.
- Maintaining industrial relations of PEL staff as well as public relations.

Manpower Development (Personnel)

- Setting and reviewing employment contracts and conditions together with maintenance of personnel records and statistics.
- Introduction of new staff into PEL.
- Conducting performance appraisal for PEL staff.
- To provide training of PEL staff.

# Security

- To provide security and protection of properties.

# Dispensary

- To provide health, safety and cleanliness.

# Computer Service

Computer service is a newly introduced section. Formal activities are yet to be established for this section.

The author recommend the following activities for the section: -

- Carry out training for users and operators.
- To write documentations for operators where necessary and

test their applicability.

- Installing new software package versions
- Tuning up the operating system on PCs for better performance
- Carry out user information requirement analysis whenever the need for new system automation arises, and sell ideas to top management.
- participate in feasibility studies and implementation.
- Ensure corporate database security i.e. access rights in case there is a corporate database.
- Report hardware/software matters to the respective vendors
- participating in IS budgeting preparation.
- Recommending acceptance /rejection /change of new system. Hence participate in performing benchmarks.
- Keep abreast of the changing technology.
- NOTE:- The main objective of Manpower Development and Administration Department is to provide efficient administrative support services and sound personnel services to other departments to achieve and realise the company goals.

As one of employment procedures an employee is required to fill in staff personal particulars form. The required information include the following:-

- (1) Surname
  - (2) Other names
- (3) Date of birth

- (4) Nationality
- (5) Home/district
- (6) Date of employment
- (7) Residential address
- (8) Home address
- (9) Marital status
- (10) Children names, sex and date of birth
- (11) dependants names
- (12) Next of kin name, relationship and address
- (13) Present position/designation, department, section, salary/month
- (14) Nature of employment (permanent/temporary)
- (15) Date promoted
- (16) Basic education last school attended, from, to level attained
- (17) Details of '0' level and 'A' level results
   (Division I, II, III, IV or 0)
- (18) Further education /training college name, from, to, details of qualifications obtained
- (19) Previous employment employer name, last

position held, from, to, finishing salary. As can be observed from above, the current personal particulars form miss some information. For example personnel number (p\_no) which for PEL's case the author suggest that should be represented by an identity card number. The p\_no or any formally recognised personnel number is an important component especially in linking a particular person with other information or systems holding some other personnel related information like payroll, Dispensary and housing.

Name of spouse for married personnel is also important together with the birth date. The former enables the personnel section to incorporate spouse while calculating leave payments (e.g. bus fare).

The latter is for the Dispensary administrative purposes. It is not enough to address the spouse as one of dependants. Dependants should be other relatives apart from wife/husband and children, because the latter are obvious dependants.

Very often staff complain of being forgotten for confirmation or sometimes promotion. Therefore if we can incorporate information on the date due for confirmation, such complaint will be minimized.

The information on education qualification can be summarised into one block/section instead of three sections as currently is. The information on leave is also required because it requires one to go through the files and look for information on the last leave taken before one can process leave for staff. It becomes tedious if leaves to process are so many. Also it is important to know paid and unpaid leave(i.e. when is the staff entitled for

fare and when is not).

Information on acted posts is also vital, for the purpose of appraising an employee's performance.

A personal particular form is to be filled in by a new employee employed under temporary or permanent basis immediately after recruitment. This document is initiated by

the Personnel and Administration Officer who files the document in the personal file of the new employee.

Changes of information about any employee is normally originated by either an employee him/herself, the respective department, or the personnel and administration department. Such information that can be originated by staff include change of marital status, number of children, next of kin information , dependants etc. Such changes in information are to be authorised by the respective department Manager before it can be effected by the Personnel and Administration Department.

# 2.1.1 PERSONNEL RECORDS MANAGEMENT

All files for employees are kept together in the file cabinet according to the respective department order. Handling of files as well as their movements is being done by authorised personnel only. Sometimes the required information is being extracted and sent to where it is required.

It should be noted that no transaction is to take place without authority from responsible person (i.e.head of department) as per the company regulations.

# 2.1.2 UPDATES

As we have already seen before updates of records may originate either from an employee, employee's department or personnel and administration department.

Having updated the records the Personnel and Administration Department files the document for updates and sends the copy of the same to the respective department.

# 2.1.3 OTHER SYSTEMS INTERLINKED

Other systems interlinked with current personnel records system includes:-

- Payroll
- Pension scheme
- Dispensary
- Others

# payroll

The payroll system is computerised only for permanent employed staff. Casual labourers pay system is manual. All payroll adjustments have got to be originated by Personnel and Administration department. Whenever there is need for salary review, a list of all staff is produced by salary section indicating names and basic salaries. However some of the listing have to be done manually.

# Pension Scheme

This is a manual system. Every permanent employed staff is a member of National Provident Fund.

#### Dispensary

The company dispensary may be interested in the employee's details of his/her family in order to know who is eligible for treatment and who is not as per company regulations. These details include the names and ages of the spouse, children and dependents.

#### Others

This includes status of office equipment, vehicle movement and fuel issues. A log book is supposed to be filled for any company vehicle moving from the company for official or private duties. For that matter every company vehicle have got a respective log book. Every head of department is allocated a vehicle. All other vehicles are under personnel and Administration department. Office equipment are allocated

# 2.1.4 OTHER SYSTEMS NOT YET INTERFACED WITH PERSONNEL

#### Training

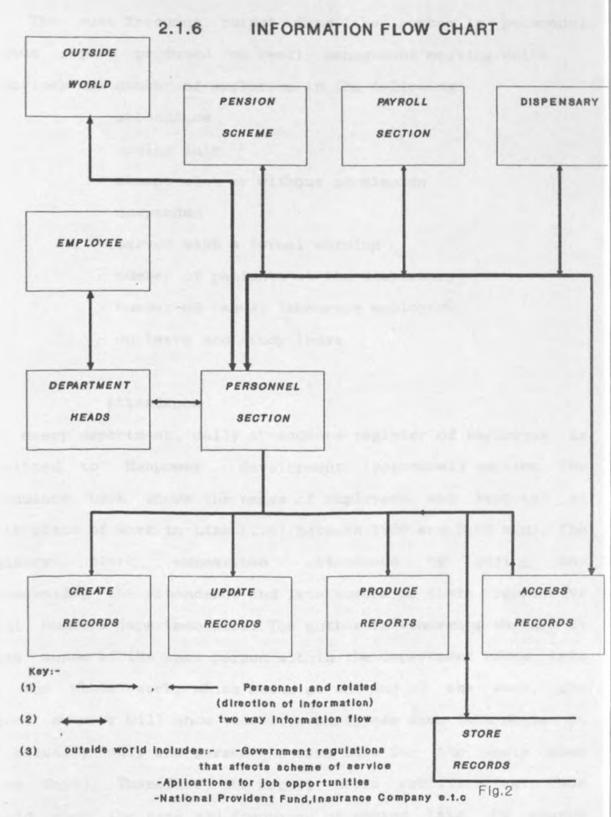
Currently training is being offered to individuals according to ones initiatives or sometimes is to be initiated by the respective department head for his staff. There is no any formal training system. Sometimes Manpower Development and Administration department identifies courses for management staff. Training really is supposed to be interfaced to the personnel records system by accessing personnel numbers(ID-NO) in order to identify staff who are supposed to attend a particular course, for both senior and junior staff depending on the relevance of the course to the over all company and hence corporate objectives.

# Incentive scheme (Package)

This keeps records on each staff on the basis of hours worked monthly i.e.174.5. If an employee worked during that duration he/she is to be given the whole lot of incentive allowance, otherwise the amount is to be deducted accordingly. The system should produce a list of employees and hour worked monthly.

# 2.1.5 INPUTS TO THE SYSTEM

The inputs to the system (personnel records) are mainly in the form of filled forms, usually to be filled by the new employees of PEL for personnel management purposes. Together with the forms are supporting documents which are filed together with the forms. Examples of supporting documents include certificates, staff movement advise, promotions/demotions just to mention a few. Normally employees communicate to Manpower Development and Administration Department through their Department heads, who communicate back to them. Information from outside world include Government Regulations that affects Scheme of Service ( ref. fig.2).



# 2.1.7 OUTPUTS FROM THE SYSTEM

(1) The most frequent output from the system is personnel status report produced for weekly management meeting which comprises the number of employees in the following:-

- attendance
- coming late
- absent with or without permission
- suspended
- served with a formal warning
- number of patients at the dispensary
- number of casual labourers employed
- on leave and study leave

# Attendance

For every department, daily attendance register of employees is submitted to Manpower development (personnel) section. The attendance book shows the names of employees who reported at their place of work in time (i.e. between 1:30 and 8:00 a.m). The registry clerk summarises attendance by adding and representing the attendance and late comers by their respective total numbers departmentwise. The author is wondering whether it makes sense if the same person within the department comes late for the whole week, which means at the end of the week, the report summary will show that five employees came late while it is actually only one person who came late for the whole week (five days). Therefore the report needs rectification. Thus should show the name and frequency of coming late. Of course

preparing the reports manually might be tiresome and costly in terms of stationeries. Therefore automation is the only solution.

#### Absent with or without permission

The summary shows the number of employees during the week, and out of those employees how many got normal permission and how many went for prayer(i.e.moslems on friday). The report is just okay in order to display the total number, as it saves time and stationery. But, for a matter of clarification, there should be a list of names of employees in question because a person might have been permitted for the whole week, whereby the report gives an idea that five people (employees) have been absent with permission. The report is compiled departmentwise.

#### Suspended

The report shows the number of suspended employees. As for other reports, there should be a clarification report which shows name of person/people suspended, date and reason of being suspended.

#### Served with a formal warning

The report shows the number of employees that received letters of warning. Normally the latter originate either from the head of department or Manpower Development and Administration department manager. The report should also show the reason for being warned, date warned, whether the person have already received other letter/letters of warning and how many times. Of course

without forgetting the name of the person warned.

#### Number of patients at the dispensary

The report shows the number of employees that got treated at the dispensary. This also should show names and dates treated and and also costs of treatment. This would help in planning for buying medicines and also adjustment of the medical budget if possible, to be used in the next month/period.

#### Number of casual labourers

This report shows the number of casual labourers that were employed during the week. This should show type of job and amount paid so that at the end of a particular period, the management can try to compare the cost of employing permanently and employing casually for a particular type of job.

#### On leave and Study leave

This report as other previous reports, shows the total number of employees on normal leave and study leave. This report should show the number as well as names and the last day of leave so that remedial actions can be considered when the day an employee is to report back is exceeded. The mentioned above are the common reports that are produced at the moment. Other reports seems to be tedious and time consuming and therefore are not produced though are to be produced. Even the reports mentioned above are currently not produced due to financial constraints.

(2) Information on vacancies per department in order to advertise for new posts. The advertisement is normally prepared by the Manpower Development and Administration department.

(3) Ad-hoc reports requested by departments are also prepared manually by personnel section. For example a list of employees departmentwise, showing names, and educational qualifications. These reports are being extracted from employees personal data.

Tables which are used for reference include:-

- Night allowances

- Incidental allowances

They are being offered in groups of salary scales.

#### Others

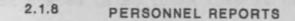
Other reports that are supposed to be produced by the section and the forms to be filled by staff for that matter are available but not yet utilised even once. Therefore the reports are is not yet produced, and these include the following:-

(4) Staff performance report

The report is to be produced at the end of probationary period, which is currently six months. The same report is to be produced annually to facilitate senior officers confirmation . Thus, after confirmation, the staff in question, whether initially employed on contract terms, temporary terms, or on National provident fund terms, is employed permanently .

(5) Staff annual appraisal report

All staff are supposed to be appraised annually in order to promote or get recommended by their respective heads of departments for further training. However, forms had never been offered to staff as supposed to be. Therefore the report had never been produced. This is because it is quite cumbersome to prepare such reports. The section currently employs one person only who is supposed to prepare the reports in question. Therefore they might be time consuming and also very costly in terms of stationery and efforts. Thus the reports are prone to errors. For the reports refer fig.3



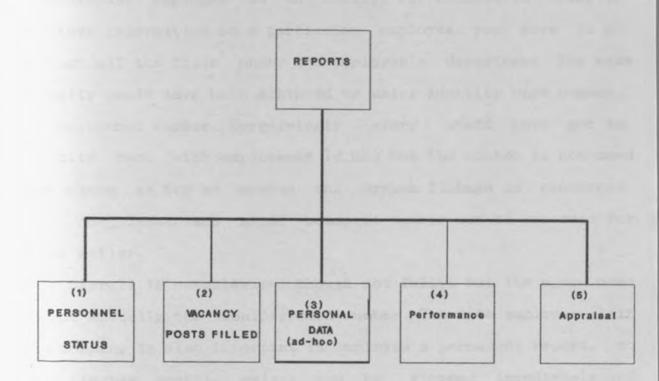


Fig.3

NOTE:-

Capital lettered report - reports currently produced manualy

Small lettered Report - Reports not yet produced/used

## 2.1.9 HANDICAPS OF THE CURRENT SYSTEM

The current system is so loose that it can not uniquely identify a particular employee as an entity. For example, in order to retrieve information on a particular employee, you have to go through all the files under the employee's department. The same actually could have been achieved by using identity card number, or personnel number. Surprisingly every staff have got an identity card (with employment Id\_no) but the number is not used any where as far as system and system linkage is concerned. For non\_Tanzanians staff passport number can be recorded for that matter.

The payroll is computerised though not fully, but the p\_no used is not actually the identity card number. The date employee left the company is also important in employee's permanent record, so that his/her monthly salary can be stopped immediately and effect pension. There should be, cards one per staff to hold permanent records for improved retrieval of personal particulars. Whereby the file (folder) has to be frequently changed in particulars this should be written in pencil though this may have a disadvantage of loosing historical information if not carefully handled.

35

TINIVERSITY OF NAIRODI

# CHAPTER THREE

## SYSTEMS ANALYSIS

#### 3.0.0 SYSTEMS ANALYSIS

#### 3.1.0 DESCRIPTION OF EXISTING PROBLEM

As discussed earlier in the introduction, it is not easy to prepare summary reports about personnel. Preparing the reports is time consuming and expensive since it requires a lot of stationary. Even if prepared this can never represent up to date information. Employees might leave the company, get promoted, join the company etc. but it is not easy to keep track of all these changes and produce a monthly or rather quarterly report on the same.

- (1) flow of information about employees can not be easily traced or retrieved. When fast need for personnel information arises the retrieval is normally done manually after the Personnel Officer or registry clerk have gone through the files.
- Ad-hoc queries can not be efficiently handled. (2) The personnel records system (which is being handled manually), is never in step with payroll system, since the former cannot accommodate changes immediately like salary changes.

Thus immediate salary reviews and promotions are delayed, which results into a personnel system not truly reflecting the current situation and is several weeks out of date. Frequent updating of files would require much more papers which makes files bulky and much more costly to maintain.

- (3) Department managers can not easily access details of their own staff from the personnel department. Obviously this objective is difficult to achieve manually without duplication of information involving a lot of paper work, and recording efforts and the associated problems of reconciliation between records.
- (4) Security and confidentiality levels are not very satisfactory at the moment.

#### 3.2.0 ORGANIZATIONAL ANALYSIS

#### 3.2.1 KEY SUCCESS FACTORS OF PEL

Key success factors, imply critical factors that influence success of the organisation. For the company to be in better competitive position it should anchor its business activities to the key success factors.

These includes the following: -

(1) Delivery schedule of trucks/vehicles and gin/oil mills spare parts. The information regarding delivery of the mentioned machinery should be reliable and therefore efficiently managed. (2) Better quality of staff, product, and services.

With qualified and well trained staff, better quality control methods ; the resultant quality of services will provide PEL with a good basis for locking in customers and therefore explore large market shares.

It is therefore very important to perform frequent staff appraisal in order to have better quality of staff in an operative Personnel System.

#### (3) lower operational costs.

One of the key objectives of any private company is financially viable (profitable) reflecting enormous profits and not losses. Therefore, in order to achieve this while keeping other factors for profit generation constant , operational costs should be kept as minimum as possible. Also product prices should be comparable to market prices.

#### (4) Availability of raw materials.

As a manufacturing company, PEL should not face shortage of raw materials and spares parts. The garage department that utilises vehicle spare parts is more often contributing the highest amount of revenue to the Company. The supplies department should also make good revenue out of spares sold. Further more the Engineering department that consumes raw material is also challenged to become a more income generating department.

(5) Timely processing of invoices and collection of outstanding debts from company debtors.

PEL'S prime customers are Cotton co-operative Unions. Therefore strategies for debt collection should be reinforced, otherwise the company can end up in an enormous amount of bad debts. At the same time efforts for markets penetration as is already in force, should be extended.

#### 3.2.2 COMPANY WEAKNESSES IN COMPUTERISING ITS ACTIVITIES

Computerisation in itself is an expensive activity. The company have no enough funds to computerise its activities on its own. It used to entirely depend on donor support funds. In this aspect computers have been donated under the Cotton Rehabilitation Programme, which in turn decided what to computerise and what not etc. Therefore it is not quite clear as to where the computerisation activity is heading to, now that donors are likely to withdraw at any time. Generally as observed, the level of computerisation is very low. Currently only inventory management and payroll are computerised, using database package and gwbasic respectively.

Final accounts reports, Garage and Engineering work in progress, are presented using spreadsheet package(lotus 1-2-3).

Three other PCs are used mainly for secretarial activities.

#### 3.2.3 THREATS TO THE COMPUTERIZATION

order.

The main threat in company business computerisation is withdrawal of donor support at the time when automation of business is indeed critical. In the neighbourhood, there is a company running similar business and at higher lever of computerisation, and this is another threat.

Though the information section (computer services section) is defined in the organization structure, there is little or no realisation by PEL management that information for internal use is non-depleting. It is not realised that information is inseparable in context from resources but as a major indicator and medium for managing the resources.

In PEL each department, especially finance and supplies are trying to keep track of information related to their responsibilities and duties. Since the concept is diluted by separation, this somehow creates conflict during managing the computer based information systems. At one time the price difference was an example, of the by product of these conflicts, where by the Accounts section provided an invoice which was conflicting from the supplies section on the same registered work

#### 3.2.4 POTENTIAL STRENGTH IN COMPUTERIZING ACTIVITIES

In addition to activities already computerised, the company is also determined to computerised the Accounts manual, Garage/Engineering spare parts consumption, Personnel Records (staff movements) and local purchases. The intention is to computerise all vital activities, hence creating the need for having a corporate database.

Fortunately a consultancy firm is currently performing information analysis, which will culminate towards solving the said problem. Furthermore the company has already trained all computer operators and secretaries, this being an added advantage to computerisation of business activities. The company is now having eight (8) PCs ranging between 286 and 386 - IBM compatibles. This constitute a very big advantage given a good plan for computerisation.

#### 3.2.5 OPPORTUNITIES IN COMPUTERIZING ACTIVITIES

Since the government had emphasised computerisation of business and services among government institutions, parastatal organisations and private companies, quite a number of companies have computerised their activities. These are inter-alia Tanzania Electrical supplies Company Limited (TANESCO), Bank Of Tanzania (Central Bank), National Bank Of Commerce (NBC) and the Treasury. Other major institutions have the computerization process on drawplans to be soon implemented.

Basic computer courses are being offered widely in the country, and opportunities for training in this field are increasingly been widened.

Fortunately all co-operative unions which are shareholders in PEL have acquired computer. PEL is thus obliged to offer computer training courses for users in the Unions.

#### 3.2.6 STRATEGIC IMPACT OF COMPUTERIZATION

Information is currently considered as a source of power that improves and speed up the decision making process of managers.

In PEL however the decision making process is unstructured, hence subject to risks. The importation of spare parts and fluctuations in exchange rates and prices are examples of main risks. The company sometime sets selling prices of imported spare parts or even for locally supplied items/spare parts, without involving actual reflectors due to inflation.

The resulting losses may be prevented by improved risk management emanating from good decisions.

There is need of having forecasting model of prices for the future which reflect the decision of buying at risk. This forecasting model of a spot price in future has a strategic impact because it gives the organization the ability to reduce risk while making good decisions.

Increase of prices without carefully calculating risks involved have many negative impacts e.g. putting off a number of good

customers as is now the case in PEL. Hence rapid analysis of information system may greatly reduce the said risks.

#### 3.3.0 PLANNED INFORMATION ANALYSIS

#### 3.3.1 AIMS OF SOLUTION TO THE PROBLEM

The project objective was to develop a computerised personnel system for PEL. The expected computerised system will:-

- (1) Store personal details of employees and enable modifications or addition to historical data held against a person on the file. E. g valuable historic characteristics to be held by the system like employee Identity card number(p-no), salaries and accommodation status.
- (2) Enhance file security and also information/data security by the use of backups and passwords respectively in order to restrict data and therefore information accessibility.
- (3) Be able to produce the list of all staff by department, showing for each employee a synopsis of the information held on the master file in order to make it easy for departmental heads access details of their own staff from personnel section.
- (4) Ease access to personnel records and processing within a minimum time.

#### 3.3.2 POTENTIAL USERS

(1) Manpower Development and Administration department Personnel section

- To be used for Personnel management as follows: -

- Recruitment

- Staff appraisal and promotions

- Training

Dispensary

- Staff treatment entitlement

(2) Finance department

- To be used by payroll section

(3) Department heads

#### 3.3.3 FEASIBILITY STUDY

#### Economic Feasibility Study

Benefits

The new system is expected to deliver reports that were difficult to get and time consuming. Department managers will be able to access information of their employees in a minimum time duration. However it requires full dedication from personnel section people who are responsible for data entry. In order to achieve this, the database should be designed to replace the manual work.

Generally dBase as a fourth generation language it is easy to use for non computer personnel with little experience in dBase. Furthermore, by using dBase in computerisation the company will benefit from the following:-

- Data duplication will be minimized or rather eliminated.

- Data access is improved. The improvement is actually performed by the database management system (DBMS).

A database management system(DBMS) consist of a collection of interrelated data and a set of programs to access that data. The collection of data is usually referred to as the database. The primary goal of a DBMS is to provide an environment that is both convenient and efficient to use in retrieving information from and storing information into the database.

DBMS also provide basic function in order to support various higher level software components. These components, mostly built-in applications. They are subdivided into the following categories:-

- Data communication
- Data dictionary
- Data representation

- Application generation just to mention a few.

With database package, when performing updates it is to be done once by Database Administrator (DBA).

Data security and integrity are easily implemented by database

package. These are to be under the control of DBA. Another important feature of dBase is that of data independence. Thus with data independence, there is separation of structural information and the data from the program which manipulate ,use data, and the provision for multiple views.

Furthermore other benefits include:-

- Improved Personnel Management
- -Enhance more security and hence confidentiality to the Personnel Information
- \_ Provide ease in keeping track of staff movement

#### Technical feasibility

In order to have Personnel Records System running in PEL, Installation of dBASEIV package is required. Together with this, a person conversant with dBASEIV is required, who will take full responsibility regarding data entry, updating and presentation of reports. The company is currently training computer operators.

#### Organizational feasibility

As already mentioned earlier in section 3.2.1 part two (2). The system will contribute in achieving one of the Key Success Factors. Further support Management decision making.

#### 3.3.4 SCOPE OF PLANNED SYSTEM

In order to deliver a meaningful system this system will be limited only within a defined scope. The limitation is due to the allocated time for this assignment. Thus the output of the system are limited to be delivered from the personnel data stored which is on personal particulars form. The daily reports on personnel status will remain manual. therefore the personnel system will be expanded in the near

future in order to incorporate the following applications:-

- Training
- Pensions
- Dispensary
- Integration with Payroll
- incentive scheme

#### 3.3.5 INPUT TO THE SYSTEM

The following will form input to the system: -

(1) Person number/ Id number (or passport number for non Tanzanian), (2) Surname and Other names, (3) Date of birth, (4) Place of birth;, (5) Sex;(6) Nationality;(7) Home/ District (8) Home address;(9) Residential address; (10) Marital status (11) Name of spouse, (12) Number of children, names, sex, ages (13) Number of dependants, names, relationship, address, (14) Next of kin name, address, relationship;(15) Medically fit (y/n); (16) Nature of handicap ; (17) Appointed date; (18) Medical exam form number;(19) Designation, scale, basic salary/year; (20) Department, section; (21) Nature of employment

(permanent, contract, temporary, none of the three ); (22) Date due for confirmation; (23) Date last promoted; (24) Education qualification (college/school name, certificate name, award date, grade); (25) Previous employer's name, last position held, from,to, qualifications; (26)Date of retirement; (27) Last day of service; (28)Date contract expiry(contract or temporary basis); (28)Pay increment ; (29) Leave (type,from,to); (30) Housing code(housing allowance, house by the company,none of the two); (31) House number; (32) Date of work permit; (33) Date of expiry; (34) Acted posts(from,to) The above mentioned personal particulars require frequent updates whenever there is a change in any staff personal particulars file.

#### 3.3.5.1 SOURCE OF INPUTS TO THE SYSTEM

- To be originate by the staff immediately after employment
- From other departments/sections like promotions
- From administration department/personnel

#### 3.3.6 SYSTEM PROTECTION

Software and equipment protection that will be applied in PEL can be classified as follows:-

#### Physical protection (security)

A computer and its software are vulnerable to damage from many hazards. These include thieves, intruders, disaffected members of staff and people who just can not resist playing with every piece of equipment they come across. Also natural disasters are to be considered as well. These includes fire, water, heat, dust, damp, magnetic fields and power supply.

Following measures will be considered in order to provide physical security:-

(1) To provide means for keeping people out, in order to protect property and to deal in some way with fire. These means are things such as lockable doors and windows, receptionist/security guards at the entrance, fire and intruder alarms, together with fire extinguishers.

In PEL there are small computers only, that do not have their own special premises. Therefore, it will not be practical to provide special physical protection for the computer, and instead, protective measures are to be applied for the building as whole. Notes: If the cost of fixing an alarm system is higher than the cost of replacing the computer if it is stolen, or damaged, this protection is not justified.

(2) Magnetic storage media (diskettes and disks) are vital components in operating a computer system in PEL.

Therefore they need to be locked. They also need protection of a suitable environment and should be stored in the same conditions of temperature and humidity as a computer on which they will be used. These should be kept away from un authorised users in a lockable fire-proofed box or cabinet. Also backup information should be kept in the neighbourhood.

#### Access security

The theft of data via copying or reading is just as much as it is physical theft. To prevent that, access control will be exercised. System authorised users are supposed to use passwords in order to access the system.

#### 3.3.7 HARDWARE AND SOFTWARE REQUIREMENTS

- IBM compatible personal computer with hard disk and preferably 3.5<sup>--</sup> and 5.25<sup>--</sup> diskette drive and respective peripherals. An intel 80286 and above are of much more advantage.
- Database management package (dBase IV)
- Word processing (word star/wordperfect)
- Spreadsheet package (lotus 1-2-3)

#### 3.3.8 PROCESSING

This will involve the delivery of up-to-date reports from the stored data. The report should originate from validated data.

#### 3.3.9 SYSTEM OUTPUTS

Normally the report is expected to be produced as demanded. For example a department manager might ask for the list of his / her people on bio-data basis. The envisaged reports to be produced are as follows:-

- Employee personal details
- Confirmations
- leave report
- Age report
- Bio-data
- \_ Expected dates for promotion
- Retirements
- Number of posts filled/vacant per dept
- Breakdown of number of personnel in each grade

## CHAPTER FOUR

## SYSTEM DESIGN

#### 4.0.0 SYSTEM DESIGN

#### 4.1.0 DATA MODELLING

Before proceeding any further, following is an important technique of data analysis called Entity-Relationship modelling. The entity relationship (E\_R) data model is based on perception of a real world which consist of a set of basic objects called entities and relationships among these objects. It was developed in order to facilitate database design by allowing the specification of an enterprise scheme. Such scheme represents the overall logical structure of the database.

In order to make the product user friendly, more emphasis here will be on the use of relational models.

#### Why relational modelling

Relational models are considered to be easy to follow for any non computer personnel, since the relational is the conceptual file and not the storage file(but not all conceptual files are relations).

Moreover, the relational model does not depend on the way the data can be accessed from storage media. The relational model is not machine based, be it main frame, minicomputer, or microcomputer. In each case the model remains the same. Therefore this adds an advantage of flexibility for future changes.

This type of modelling will start by identifying entity and relationship types and then use these to construct a framework into which attributes may be slotted. This model reflect how

personal data exist and also how data items relate to each other. An entity is not data itself but something about which data should be kept. Here the aim therefore is to define entities that enables one to describe this system.

After entities and their relationship, normalisation of data is to be performed in order to eliminate redundancies within the system and also remove repeated groups (e.g. previous employment)

A model for the proposed personnel system is shown below. Relationship is indicated by using numbers and letters of the alphabet, for example the relationship between an employee and children is 1-n (one to many).

d hadden did in account hand, by the All-table

#### 4.1.1 RELATIONSHIP AMONG DIFFERENT ENTITIES

- (1) An employee is related to the Department through department \_code.
- (2) Department is related to section through department\_code.
- (3) Department is related to established post through department\_code.
- (4) An employee is related to the spouse, next of kin, child, dependant and previous employer through personnel number(p\_no).
- (5) An employee is related to designation and salary scale through personnel number and designation number.
- (6) An employee is relate to education qualification through personnel number (p\_no) (ref. the following diagram).
- (7) An employee is related to leave through Personnel number (p\_no).
- (8) An employee is relate to Medical Record through employee number and Medical Form number.
- (9) An employee is related to Acting Posts through personnel number (p\_no).

Other input will include adjustments of the above particulars. In the near future the NPF (National Provident Fund numbers can be accommodated by the system). For further details refer figures 4.1.1.1 and 4.1.1.2.

4.1.1.1 RELATIONSHIP AMONG DIFFERENT ENTITIES CONTINUES...

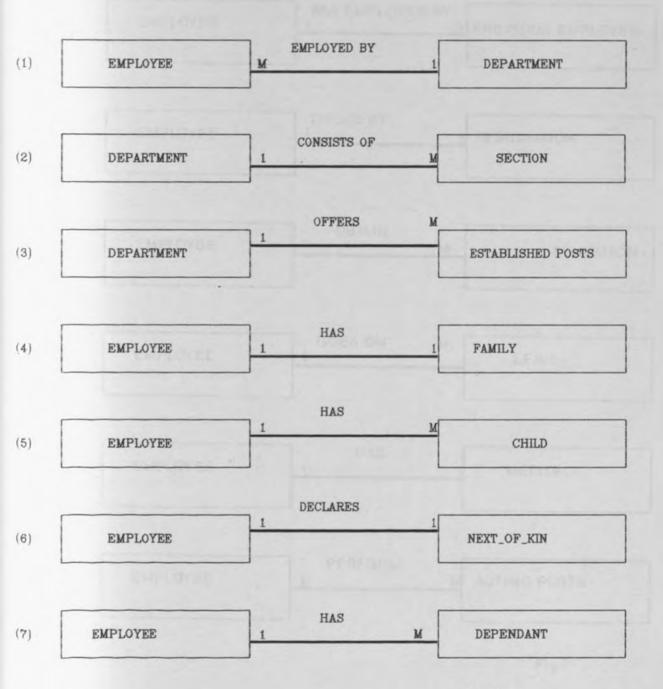
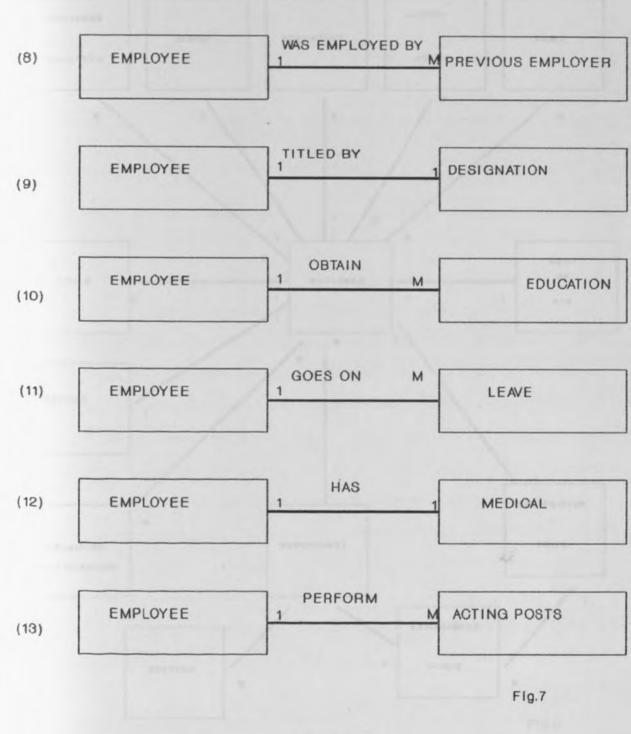
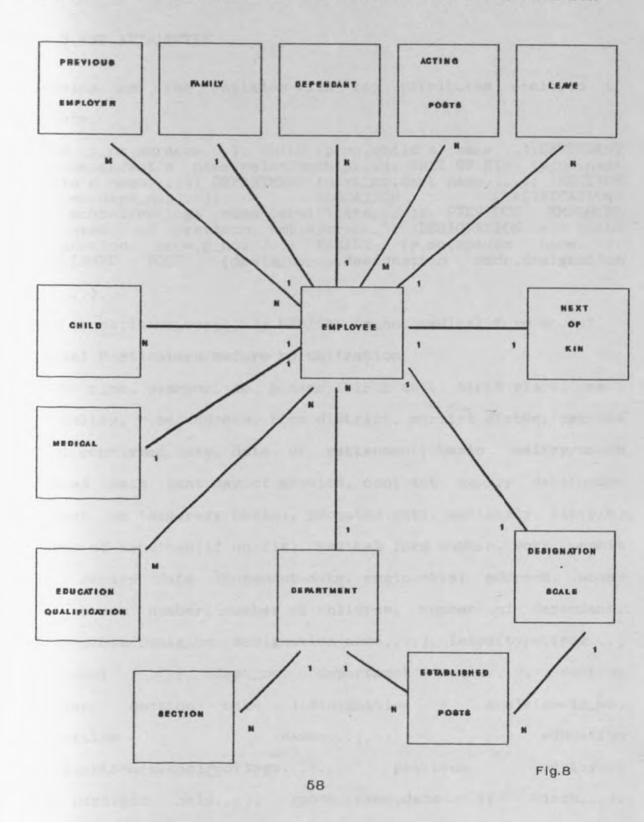


Fig.6

## RELATIONSHIP AMONG DIFFERENT ENTITIES CONTINUES ...



4.1.1.2



#### 4.1.3 KEY ATTRIBUTES

Following are the entities with key attributes enclosed in brackets.

PERSON (p\_no,surname...); CHILD (p\_no,child's name...);DEPENDANT (p\_no,dependant's name,relationship...); NEXT OF KIN (p\_no,next of kin's name,...); DEPARTMENT (dept\_no,dept name,...); SECTION (sect\_no,dept\_no,...); EDUCATION QUALIFICATIONS (p\_no,school/college name,certificate,...); PREVIOUS EMPLOYER (p\_no,name of previous employer,...); DESIGNATION + SCALE (designation name,p\_no,...); FAMILY (p\_no,spouse name...); ESTABLISHED POSTS (desig\_no\_no,designation code,designation

name,...).

LEAVE (p\_no,leave\_type...); MEDICAL (p\_no, medical form no...), Personal Particulars before normalization

PERSON( p\_no, passport\_no, p\_name, birth date, birth place, sex, nationality, home address, home district, marital status, service terms, confirmed date, date of retirement, basic salary/month , engaged date, last day of service, contract expiry date (under contract or temporary basis), promoted date, medically fit(y/n), nature of handicap(if un-fit), Medical form number, work permit date, expiry date, increment date, residential address, house code, house number, number of children, number of dependant, acting posts(desig\_no, designation name,...), leave(type,from...) department ( dept\_no, department name...), section name...), designation + scale(desig\_no, (sect\_no, section designation name,...), education qualification(school/college...), previous employer( name, position held...), spouse(name, date of birth...), children(name, date of birth...), dependant(name, relationship...), next of kin(name, address...).

#### 4.1.4 ENTITIES WITH COMPLETE SET OF ATTRIBUTES (Key attributes have been underlined)

PERSON (<u>P no</u>, Passport\_no(for non\_citizen) p\_name, sex, birth date, birth place, nationality, home district, home address ,marital status, confirmed date, highest level of education attained, department\_code, medically fit (y/n), nature of handicap, medical form number, increment date, promoted date, home address, terms of service, contract expiry date(under contract or temporary basis), engagement date, last day of service, retirement date , housing code, house number, residential address, salary(p.m.), work permit date(noncitizen) , expiry date (non-citizen), number of children, number of dependants, designation + scale(desig\_no, designation name...), spouse( name, date of birth...),next of kin(name, address...), father's name, mother's name)).

CHILD (p no, child's name, sex, birth date).

DEPENDANT (<u>p no, dependant name</u>, dependant relationship, dependant address).

DEPARTMENT (<u>dept no</u>, dept name, number of sections). SECTION (<u>sect no</u>, <u>dept no</u>, sect\_name, number of employees).

```
EDUCATION QUALIFICATION(p_no,school/college name,certificate name,award date, pass grade).
```

PREVIOUS EMPLOYER (<u>p no, name</u> of employer, last position held, from, to, salary).

ACTING POSTS (p no, p code, post name, from, to).

LEAVE (p no, surname, leave nature, from, to)

ESTABLISHED POSTS(<u>Designation-code</u>, department-code, designation total posts, filled posts).

Since 4.1.4 above does not have repeating group, it is already in the first normal form. Thus a relation is said to be in the first normal form if there are no repeating groups in the relation.

#### Second normal form(2NF)

The relation is said to be in the second normal form (2NF), if it is in the first normal form and every non-key attribute is fully dependent on the key attribute.

PERSON (<u>p\_no,p\_name</u>, birth date, birth place, sex, nationality, home district, home address, marital status, salary(p.m.), terms of service, confirmed date, highest level of education attained (education qualifications) promoted date, department code, salary p/m, increment date, retirement date, house code, house number, contact expiry date, work permit date, expiry date,). CHILD (p no, child name, sex, age); PERSON'S FAMILY (p no, name of wife/husband,number of children,number of dependants, residential address); NEXT OF KIN (next of kin name, p no, next of kin address, next of kin relationship); DEPENDANTS (dependant name.p no dependant relationship, dependant address); DEPARTMENT (dept no,, dept name, number of sections, name of department head); SECTION (sect no, dept no, sect name, number of employees, section head); DESIGNATION + SCALE (designation name, p no scale, engagement date, promoted date, last day of employment, department code, department name, section code, section name ); PREVIOUS EMPLOYER (pervious p\_name, p\_no, last position held, from, to);

LEAVE (<u>leave name</u>, <u>p no</u> from, to); ACTING POSTS (<u>des code, p no</u>, des\_name, from, to).

MEDICAL(form no, p no, medical fit(y/n), nature of handicap).

#### Third normal form

The following represent relations in the third normal form (2NF). The relation is said to be in the third normal form if it is in the second normal form and there is no transitive dependence among non\_key attributes.

PERSON (<u>p no.p name</u>, birth date, birth place, sex, nationality, home district, home address, marital status, salary(p.m.), terms of service, confirmed date, highest level of education attained (education gualifications) promoted date, department code, salary p/m, increment date, retirement date, house code, house number, contact expiry date, work permit date, expiry date,)

DEPARTMENT (<u>dept no</u>, dept \_ name, number of sections, name of department head)

SECTION (<u>sect no</u>, <u>dept no</u>, <u>sect\_name</u>, <u>number</u> of employees, <u>section</u> head)

DESIGNATION (des no, p no, scale, engagement date, promotion
 ,last day of service, dept\_no, dept\_name,
 sect\_no, sect\_name,retirement day);

CHILD (p no, child name, sex, date of birth);

FAMILY (<u>p no</u>, name of wife/husband, birth date of wife/husband, number of children, number of dependants, residential address);

NEXT OF KIN (<u>next of kin name, p no</u>, next of kin address, next of kin relationship);

DEPENDANT (<u>dependant name, p no</u>, dependant relationship, dependant address);

PREVIOUS EMPLOYERS(previous emp name, p no, last position held, from, to).

ACTED POSTS(desg code, p no, des\_name, from, to)

MEDICAL(form no, p no, medical fit(y/n), nature of handicap)

### 4.1.5 DATA DICTIONARY

During the design of the Data Dictionary, the reference was made to the following database locations:-

ATABASE NAME	L	DCATION	
PERSON		PE	
DESIGNATION SECTIONS		DE SE	
LEAVE		LE	
EDUCATION EST_POST		ED ES	
DEPARTME CHILD		DM CH	
FAMILY NXT_OF_K		FA NX	
ACT_POST		AP	
MEDICAL PREV_EMPL		me pr	
DEPENDANT		DP	

NAME	DESCRIPTION	ALIASES	TYPE	LENGTH	LOCATION
PERSONNEL NUMBER	A UNIQUE NUMBER THAT IDENTIFIES AN EMPLOYEE	P_NO	NUMERIC	6	PE,DE,DP,SE,ED NX,PA,ME,PR CH,FA
PASSPORT NUMBER	IT IS APPLICABLE FOR NON_CITIZEN	PASSPOR_NO	CHARACTER	9	PE
SURNAME	LAST NAME	SURNAME	CHARACTER	15	PE
FIRST NAME	EMPLOYEE'S FIRST NAME	F_NAME	CHARACTER	15	PE
SECOND NAME	EMPLOYEE'S SECOND NAME	S_NAME	CHARACTER	15	PE
SEX	EMPLYEE'S GENDER	SEX	CHARACTER	1	PE
BIRTH DATE	EMPLOYEE'S DATE OF BIRTH	BIRTH_DATE	DATE	8	PE
BIRTH PLACE	EMPLOYEE'S PLACE OF BIRTH	BIRTH_PLAC	CHARACTER	20	PE
NATIONALITY	EMPLOYEE'S NATION OF ORIGIN	NATIONALIT	CHARACTER	22	PE
ADDRESS	EMPLOYEE'S HOME ADDRESS	HOME_ADDR	CHARACTER	44	PE
HOME DISTRICT	EMPLOYEE'S HOME DISTRICT	HOME_DISTR	CHARACTER	10	PE
MARITAL STATUS CODE	EMPLOYEE'S MARITAL STATUS CODE(M,S,W, OR D) REF 4.1.6	MARST_CODE	CHARACTER	1	PE
ERVICE TERMS	EMPLOYEE'S EMPLOYMENT TERMS (P.C.OR T) REF.4.1.6		CHARACTER	1	PE
CONFIRMATION DATE	EMPLOYEE'S DATE FOR CONFIRMATION	CONFR_DATE	DATE	8	PE

NAME	DESCRIPTION	ALIASES	TYPE	LENGTH	LOCATION
CONFIRMATION DATE	EMPLOYEE'S EDUCATION QUALIFICATION	EDUC_QUAL	CHARACTER	40	
DEPARTMENT CODE	ENPLOYEE'S DEPARTMENT CODE	DEPT_NO	CHARACTER	5	PE,DE,DM
BASIC SALARY	EMPLOYEE'S BASIC SALARY (ANNUAL)	BASIC_SAL	NUMERIC	12	PE
DATE OF	EMPLOYEE'S (DUE) DATE FOR INCREMENT	INCRME_DAT	DATE	8	PE
HOUSE CODE	EMPLOYEE'S HOUSING STATUS (H.C.OR N)	HOUSE_CODE	CHARACTER	1	PE
HOUSE NUMBER	EMPLOYEE'S HOUSE NUMBER IF STATUS="C"	HOUSE_NO	CHARACTER	11	PE
CONTRACT EXPIRY DATE	EMPLOYEE'S CONTRACT EXPIRY DATE IF SERVICE TERMS="C"	CON_EX_DAT	DATE	8	PE
WORK PERMIT DATE	EMPLOYEE'S DATE THAT WORK PERMIT BEGINS	WOR_PEMDA	DATE	8	PE
EXPIRY DATE	EMPLOYEE'S DATE FOR WORK PERMIT EXPIRY IF NOT CITIZEN	EXP_DATE	DATE	8	PE

NAME	DESCRIPTION	ALIASES	TYPE	LENGHT	LOCATION
DESIGNATION TITLE	EMPLOYEE'S TITLE OF EMPLOYMENT	DESIG_NAME	CHARACTER	29	DE
SCALE_CODE	EMPLOYEE'S SALARYSCALE CODE	SCALE_CODE	NUMERIC	2	DE
ENGAGEMENT DATE	EMPLOYEE'S DATE OF ENGAGEMENT TO WORK	ENG_DATE	DATE	8	DE
RETIREMENT DATE	EMPLOYEE'S (DUE) DATE FOR RETIREMENT	RETIRE_DAT	DATE	8	DE
DATE PROMOTED	EMPLOYEE,S(DUE) DATE FOR PROMOTION	PROMOT_DAT	DATE	8	DE
DATE LEFT	DATE ON WHICH AN EMPLOYEE LEFT THE COMPANY	LEFT_DATE	DATE	8	DE
SPOUSE NAME	THE NAME OF WIFE /HUSBAND OF AN EMPLOYEE	SPOUSE_NAM	CHARACTER	25	FA
SPOUSE BIRTH DATE	EMPLOYEE'S WIFE /HUSBAND DATE OF BIRTH	S_BRTH_DAT	DATE	8	FA
NUMBER OF CHILDREN	EMPLOYEE'S NUMBER OF CHILDREN	NO_OF_CHILD	NUMERIC	2	FA
OF NUMBER DEPENDANTS	EMPLOYEE'S NUMBER OF DEPENDANTS	NO_OF_DEPE	NUMERIC	1	FA

NAME	DESCRIPTION	ALJASES	TYPE	LENGTH	LOCATION
RESIDENCE ADDRESS	EMPLOYEE'S ADDRESS FOR PLACE OF RESIDENCE	RESIDE_ADD	CHARACTER	30	FA
FATHER,S NAME	EMPLOYEE'S FATHER'S NAME	FATHR_NAME	CHARACTER	25	FA
MATHER'S NAME	EMPLOYEE'S MOTHER'S NAME	MOTHR_NAME	CHARACTER ~	25	FA
DATE STARTED ACTING	DATE ON WHICH AN EMPLOYEE STARTED ACTING	ACT_FROM	DATE	8	AP
LAST DATE OF ACTING	DATE ON WHICH AN EMPLOYEE LAST ACTED	ACT_TO	DATE	8	AP
CHILD NAME	EMPLOYEE,S CHILD NAME	CHILD_NAME	CHARACTER	25	СН
CHILD SEX	EMPLOYEE'S CHILD GENDER	CHILD_SEX	CHARACTER	1	СН
CHILD AGE	EMPLOYEE'S CHILD AGE	CHILD_AGE	NUMERIC	2	СН
DEPENDANT SURNAME	EMPLOYEE'S DEPENDANT LAST NAME	DEPEN_SNAM	CHARACTER	25	DP
DEPENDANT'S OTHER NAMES	EMPLOYEE,S DEPENDANT OTHER NAMES	DEPEN_ONAM	CHARACTER	25	DP
DEPENDANT RELATIONSHIP	THE RELATIONSHIP BETWEEN DEPENDANT AND EMPLOYEE	DEPEN_REL	CHARACTER	9	DP

NAME	DESCRIPTION	ALIASES	түре	LENGTH	LOCATION
DEPENDANT ADDRESS	EMPLOYEE'S DEPENDANT CURRENT ADDRESS	DEPEND_ADD	CHARACTER	35	DP
SCHOOL/ COLLEGE	NAME OF SCHOOL OR COLLEGE FROM WHICH AN EMPLOYEE WAS AWARDED CERTIFICATE	SCH_COLLEG	CHARACTER	15	ED
CERTIFICATE NAME	EMPLOYEE'S TITLE OF CERTIFICATE	CERT_NAME	CHARACTER	20	ED
AWARD DATE	EMPLOYEE'S DATE OF CERTIFICATE AWARD	AWARD_DATE	DATE	8	ED
GRADE	THE GRADE OBTAINED BY THE EMLOYEE	GRADE	CHARACTER	9	ED
POSTS AVAILABLE	TOTAL POSTS AVAILABLE FOR THE PARTICULAR DESIGNATION	TOT_POSTS	NUMERIC	2	TP
POSTS FILLED	POSTS ALREADY FILLED	FIL_POSTS	NUMERIC	3	TP
NAME OF NEXT OF KIN	EMPLOYEE,S NEXT OF KIN'S NAME	NEK_NAME	CHARACTER	29	NE
NEXT OF KIN ADDRESS	CURRENT ADDRESS FOR EMPLOYEE'S NEXT OF KIN	NEK_ADDR	CHARACTER	35	NE

NAME	DESCRIPTION	ALIASES	TYPE	LENGTH	LOCATION
NEXT OF KIN RELATION	EMPLOYEE'S RELATIONSHIP WITH NEXT OF KIN	NEK_RELAT	CHARACTER	9	NE
PREVIOUS EMPLOYER NAME	EMPLOYEE'S PREVIOUS EMPLOYER'S NAME	EMP_NAME	CHARACTER	29	PR
POST HELD	EMPLOYEE'S POST POST WHEN WITH PREVIOUS EMPLOYER	Post_Held	CHARACTER	9	PR
THE LAST DATE FOR THE ABOVE POST	DATES WHEN AN EMPLOYEE WAS GIVEN THE ABOVE MENTIONED POST	POS_HLD_FR	DATE	8	PR
TYPE ON LEAVE	TYPE OF LEAVE TAKEN BY EMPLOYEE	LEAVE_TYPE	CHARACTER	20	LE
DATE ON WHICH LEAVE COMMENCE	THE DAY AN EMPLOYEE WENT ON LEAVE	LEAVE_FROM	DATE	8	LE
LAST DAY WENT ON LEAVE	THE LAST DAY ON WHICH THE ABOVE MENTIONED LEAVE ENDS	LEAVE_TO	DATE	8	LE
DEPARTMENT NAME	THE NAME OF DEPARTMENT	DEPT_NAME	CHARACTER	20	DM,DE
DEPARTMENT HEAD SURNAME	DEPARTMENT HEAD'S LAST NAME	HED_SURNAME	CHARACTER	15	DM

NAME	DESCRIPTION	ALIASES	TYPE	LENGHT	LOCATION
DEPARTMENT HEAD FIRST NAME	DEPARTMENT HEAD'S OTHER NAMES	HED_ONAME	CHARACTER	25	DM
NUMBER OF SECTIONS	NUMBER OF SECTIONS IN THE DEPARTMENT	NO_OF_SECT	NUMERIC	2	DM
SECTION NAME	THE NAME OF SECTION	SECT_NAME	CHARACTER	20	SE
SECTION CODE	SECTION CODE	SECT_NO	CHARACTER	4	SE
SECTION HEAD SURNAME	SECTION HEAD LAST NAME	SHED_SNAME	CHARACTER	15	SE
SECTION HEAD OTHER NAMES	SECTION HEAD'S OTHER NAMES	SHED_ONAME	CHARACTER	25	SE

## 4.1.6 INPUT AND OUTPUT DESIGN

#### Input Forms

An input form in other words represent an input screen for an employee record. Though the Author had represented field by empty boxes, (refer pages 76 & 77 ) the actual formats are represented as follows:-

Key type

A

X

!

9

Representation

Alphabetic character

Any character

Any character, but if alphabetic should be in upper case . .

# Code design

Code design helps in minimizing the space to be occupied by input data. Hence minimum storage space to be declared by input data. Also an Author do not want to diverge from the payroll for example like Personnel number. But P\_no here reflects personnel number (i.e. identity card number) and not the one used by the payroll. For that matter the personnel number is supposed to introduced to the Payroll in order to be linked to the Personnel system.

#### - Marital status code

This is a one character code for four types of marital status (i.e. married, single, divorced and widowed).

#### - Designation + scale code

This will be introduced in order to make reporting easy like when one wants to have information about the established posts on particular department, and check for over staffing or under staffing (i.e. managerial, senior, middle cadre and junior staff) to be represented by their scale codes.

### - Department code

This was to be adapted from the Payroll. But the code which is currently linking the Department to the Payroll system, is actually the account number for the respective Department. For that matter, the Author had introduced a five character Department code.

The system is to be interlinked to the Payroll system in the near future. Therefore personnel number is to be adapted from the current Payroll system which is computerised. However the Author does not agree with the current payroll number used (p/no).Well, p/no can be there,but the personnel number should be used by Payroll and a personnel systems.

#### - Employment terms code

This is a single digit alphabetic, to represent permanent,on contract, and temporary employment(P,C,T, respectively)

- Housing code

This is a single character alphabetic to represent the following:-

'H' - house allowance

'C' - housed by the company

'N' - none of the above

- Section code

It is four characters code. The first two characters are picked from the Department initials while last two from section initials.

## PAMBA ENGINEERING LIMITED

.

# PERSONAL PARTICULARS FORM 1

PERSONNEL_NO:	PASSPORT_NO(FOR NON_CITIZEN):	
SURNAME:	FIRST NAME:	
SECOND NAME:	SEX(F/M): BIRTH DATE:(DD/MM/YY	L
BIRTH PLACE:	NATIONALITY;	
HOME DISTRICT:	HOME ADDRESS:	
RESIDENTIAL ADDRESS,		
NO_OF_CHILDREN:	MARITAL STATUS CODE: NO_OF_DEPEN	DANTS
NAME OF SPOUSE:	DATE OF BIRTH(DD/MM/YY);	
NEXT OF KIN NAME:	RELATIONS	(IP)
ADDRE88:		
DESIGNATION:	CODE:	SCALE:
DUCATION QUALIFICATIO	DNS:	
DEPARTMENT CODE	SECTION CODE:	
EMPLOYMENT TERMS O	CODE(P.C.T)I BASIC SALARY(P.M):	
	76	Fig.4

4.1.6.1

4.1.6.2

# PAMBA ENGINEERING LIMITED PERSONAL PARTICULARS FORM 2

HOUSING CODE: HOUSE	NUMBER:
APPOINTED DATE(DD/MM/YY):	(DUE)CONFIRMATION DATE:
MEDICALLY FIT(Y/N): (IF UN	FIT)HANDICAP NATURE:
MEDICAL FORM_NO:	IGHEST ED.LEVEL(SCHOOL/COLLEGE):
	D DATE:D(DD/MM/YY) GRADE:
PREVIOUS EMPLOYER:	LAST POST HELD:
FROM:	TO: SALARY(P.M):
DATE OF RETIREMENT:(DD/MM/YY):	LAST DAY OF SERVICE:
ACTING POST NAME:	
ACTING POST FROM:	ACTING POST TO:
STUDY LEAVE FROM:	PAID LEAVE FROM:
STUDY LEAVE TO:	PAID LEAVE TO:
FOR NON_CITIZEN	FARE PAID LEAVE:
DATE OF WORK PERMIT:	DATE OF CONTRACT EXPIRY:
DATE OF EXPIRY(DD/MM/YY)	Fig.5

## Output Design

The output for Personnel system is expected to be both on screen display and as a printed report(according to user specification).

#### Screen Design

The input from Personnel System is not different from the input form so that the report/information is meaningful.

and Sappling. The torit harp many int Ingold to the

nonter de complete sur of HIRC during contraction in the

and there have be of chart in the hypothal with package

## 4.2.0 SYSTEM DESIGN METHODOLOGY

The design documentation is to be performed using HIPO (Hierarchy plus Input, process, output) technique .

H (Hierarchy) chart:

This is a tree - like representation of all the processes. It shows what must be done before what and also shows how to get to different destinations. Relationship between different activities are also shown.

IP(Input Process Output) chart:

The IPO chart takes the hierarchy chart, break it into Input, Process and Outputs. The input part shows the **Inputs** to the system, the **Output** part shows the output from the system while the **Process** part shows processes including conditional statements and branching.

A series of different HIPO charts taken together, constitute a valuable documentation and design aid (instead of using bubble charts and data flow diagrams).

The higher lever of HIPO charts is used when considering the overall system. A complete set of HIPO charts (often called a package) is constructed on top down design principles, so that each level of chart in the package is a sub-set of the level above.

There are three levels of chart in the typical HIPO package:-The visual table of contents, overview diagrams and detail

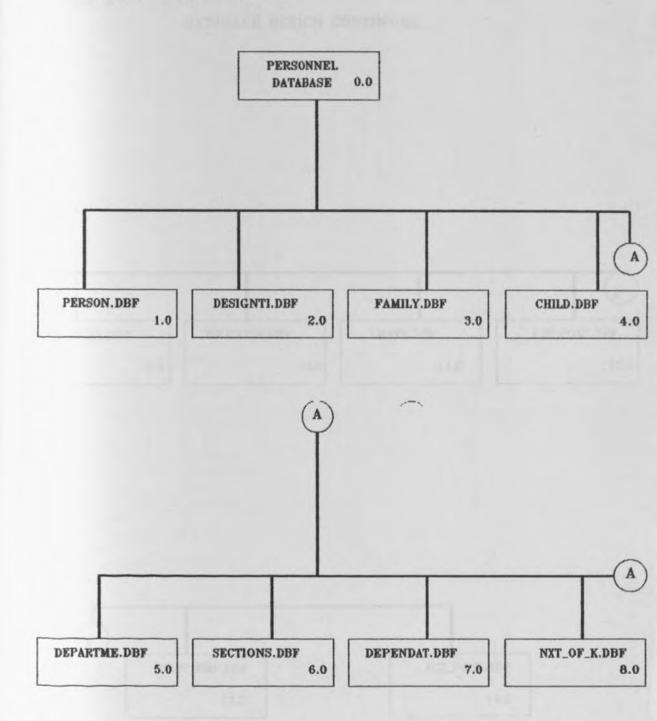
diagrams.

## 4.2.1 DATABASE FILES TO BE ACCESSED

- Person records file
- List of Departments and corresponding posts
- Personnel master
- Family database
- Leave database
- Child database
- Medical database
- Next of kin database
- Dependant database
- Designation database
- Section database
- Acting posts database
- Previous employment database

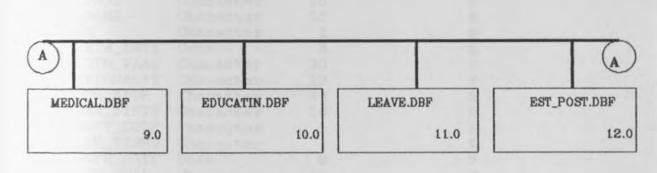
Following are the database mentioned above.

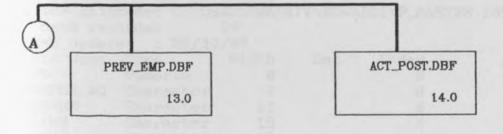
# 4.2.1.1 DATABASE DESIGN



Elaboration on each of the database structures will follow on the next pages

DATABASE DESIGN CONTINUES ...





Elaboration on each of the database structures will follow next page

# 4.2.1.2 DATABASE STRUCTURES

	ure for data of data rec			IV\EDWA	RDI\PERSON	DBF
Date o	f last updat	e : 19/10	/93			
	Field Name			Dec	Index	
1	P_NO	Numeric	6		N	
2	PASSPOR_NO	Character	9		N	
3	SURNAME	Character	15		N	
4	F_NAME	Character	15		N	
	S_NAME	Character	15		N	
6	SEX	Character			N	
7	BIRTH_DATE	Date	8		N	
8	BIRTH_PLAC	Character	20		N	
9	NATIONALIT	Character	22		N	
10	HOME_ADDR	Character	44		N	
11	HOME_DISTR	Character	10		N	
12	MARST_CODE	Character	1		N	
13	SERV_TERMS	Character			N	
14	CONFR_DATE	Date	8		N	
15	EDUC_QUAL	Character	40		N	
16	DEPT_NO	Character	5		N	
17	INCRME_DAT	Date	8		N	
18	BASIC_SAL	Numeric	12	2.	N	
19	HOUSE_CODE	Character	1		N	
20	HOUSE_NO	Character	11		N	
21	CON_EX_DAT	Date	8		N	
22	WOR_PEM_DA	Date	8		N	
23	EXP_DATE	Date	8		N	
** Tot	al **		277			

Structure for database: C:\USER\DBASEIV\EDWARDI\P\_MASTER.DBF Number of data records: 29 Date of last update : 20/10/93

Da	ite o	I last updat	e : 20/10	/90		
Fi	eld	Field Name	Type	Width	Dec	Index
	1	P_NO	Numeric	6		N
	2	PASSPOR_NO	Character	9		N
	З	SURNAME	Character	15		N
	4	F_NAME	Character	15		N
	5	S_NAME	Character	15		N
	6	SEX	Character	1		N
	7	BIRTH_DATE	Date	8		N
	8	BIRTH_PLAC	Character	20		N
	9	NATIONALIT	Character	22		N
	10	HOME_DISTR	Character	10		N
	11	HOME_ADDR	Character	44		N
	12	MARST_CODE	Character	1		N
	13	CONFR_DATE	Date	8		N
	14	EDUC_QUAL	Character	40		N
	15	DEPT_NO	Character	5		N
	16	DEPT_NAME	Character	20		N
	17	SECT_NO	Character	4		N

	18	SECT_NAME	Character	20		N	
	19	BASIC_SAL	Numeric	12	2	N	
		INCRME_DAT		8		N	
	21	RETIRE_DAT	Date	8		N	
	22	HOUSE_CODE		1		N	
	23	HOUSE_NO		11		N	
	24	CON_EX_DAT	Date	8		N	
	25	WOR_PEM_DA	Date	8		N	
	26	EXP_DATE	Date	8		N	
	27	DESIG_NO	Character	7		N	
	28	DESIG_NAME	Character			N	
		SCALE_CODE		2		N	
		ENG_DATE		8		N	
	31	SERV_TERMS	Character	1		N	
		PROMOT_DAT		8		N	
		LEFT_DATE		8		N	
		SPOUSE_NAM				N	
	35	S_BRTH_DAT	Date	8		N	
	36	NO_OF_CHLD	Numeric	2		N	
		NO_OF_DEPE		1		N	
		RESIDE_ADD	Character			N	
**	Tota	al **		452			
Str	ucti	are for data	base: C:\US	ER\DBASE		RDI\FAMILY.	DBF
		of data rec		0			
		f last updat		/93			
Fie	ald	Field Name	Type	Width	Dec	Index	
	1	P_NO	Numeric	6		N	
		SPOUSE_NAM				N	
	З	S_BRTH_DAT	Date	8		N	

	2	SPOUSE_NAM	Character	25	IN
	З	S_BRTH_DAT	Date	8	N
	4	NO_OF_CHLD	Numeric	2	N
	5	NO_OF_DEPE	Numeric	1	N
	6	RESIDE_ADD	Character	30	N
	7	FATHR_NAME	Character	25	N
	8	MOTHR_NAME	Character	25	N
**	Tot	al **		123	

	ure for data of data rec			IV\EDWA	RDI\DESIGNTI	.DBF	
Date of last update : 20/10/93							
Field	Field Name	Type	Width	Dec	Index		
1	DESIG_NO	Character	7		N		
2	P_NO	Numeric	6		Y		
3	DESIG_NAME	Character	29		N		
4	DEPT_NO	Character	5		N		
5	SCALE_CODE	Numeric	2		N		
6	DEPT_NAME	Character	20		N		
7	SECT_NO	Character	4		N		
8	SECT_NAME	Character	20		N		
9	ENG_DATE	Date	8		N		
10	RETIRE_DAT	Date	8		N		
11	PROMOT_DAT	Date	8		N		
12	LEFT_DATE	Date	8		N		
** Total ** 126							

Structure for data Number of data rec Date of last updat	ords: e : 24/09	15 /93			NS.DBF
Field Field Name	Type	Width	Dec	Index	
1 SECT_NO	Chanatan	A	Dec	N	
2 DEDT NO	Character	-4 E		IN NI	
1 SECT_NO 2 DEPT_NO 3 SECT_NAME 4 EMPLOYEES 5 SHED_SNAME 6 SHED_ONAME	Character	D		N	
3 SECT_NAME	Character	20		N	
4 EMPLOYEES	Numeric	3		N	
5 SHED_SNAME	Character	15		N	
6 SHED_ONAME	Character	25		N	
** Total **		73			
Structure for data Number of data rec Date of last updat Field Field Name	ords: e : 30/09 Type	9 /93 Width	Dec	Index	ME.DBF
1 DEPT_NO	Character	5		N	
2 DEPT_NAME	Character	20		N	
3 NO_OF_SECT	Numeric	2		N	
4 HED_SURNAM	Character	15		N	
5 HED_ONAMES	Character	25		N	
** Total **				OL N PRODAC	
Structure for data Number of data rec Date of last updat	ords: e : 11/10	10 /93			IN.DBF
Field Field Name	Type	Width	Dec	Index	
1 P NO	Numeric	6		Y	
1 P_NO 2 SCH_COLLEG	Character	15		N	
3 CERT_NAME	Character	20		N	
4 AWARD_DATE	Date	8		N	
				N	
5 GRADE ** Total **	Character	57		N	
Structure for data Number of data rec Date of last updat	ords:	0			_K.DBF
Field Field Name	Type	Width	Dec	Index	
1 NEK_NAME	Character	29		N	
2 P_NO	Numeric	6		N	
3 NEK_ADDR	Character	35		N	
	Character	9		N	
-	unaracter.			LV	
** Total **		80			

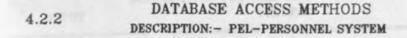
Date of last updat Field Field Name			Dec	Index	
1 DESIG_NO				N	
2 P_NO	Numeric	6		N	
3 DESIG_NAME	Character	29		N	
4 ACT_FROM	Date	8		N	
5 ACT_TO	Date	8		N	
6 COMMENTS	Memo	10		N	
** Total **		69			
Structure for data	base: C:\US	ER\DBASE	IV\EDWA	RDI\CHILD.D	BF
Number of data rec	ords:	9			
Date of last updat	e : 17/09	/93			
Field Field Name				Index	
1 P_NO				N	
2 CHILD_NAME	Character	25		N	
3 CHILD_SEX	Character	1		N	
4 CHILD_AGE	Numeric	2		N	
** Total **		35			
Structure for data	abase: C:\US	ER\DBASE	IV\EDWA	RDI\DEPENDA	T.DBF
Number of data rec	ords:	0			
Date of last updat					
Field Field Name	Type	Width	Dec	Index	
1 DEPEN_SNAM				N	
2 DEPEN_ONAM				N	
3 P_NO				N	
4 DEPEN_REL	Character	9		N	
5 DEPEN_ADD				N	
** Total **		91			

Number	of data rec	ords:	0			
Date o	f last updat	e : 10/09	/93			
Field	Field Name	Type	Width	Dec	Index	
1	EMP_NAME	Character	27		N	
2	P_NO	Numeric	6		N	
3	POS_HELD	Character	9		N	
4	POS_HLD_FR	Date	8		N	
5	POS_HLD_TO	Date	8		N	
** Total **			59			

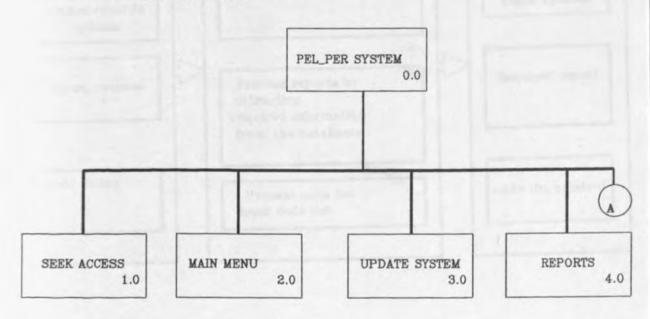
Number of dat		6	SIV/EDWA	RDI\EST_POST.DBF
Field Field	Name Type	Width	Dec	Index
1 DESIG	_NO Charac	cter 7		N
2 DEPT_1	NO Charac	cter 5		N
3 DESIG	_NAME Charac	cter 29		N
4 TOT_PO	OSTS Numeri	ic 3		N
5 FIL_P	OSTS Numeri	ic 3		N
** Total **		48		

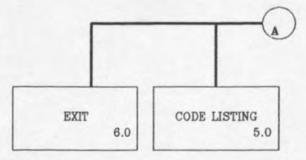
Structure for data	base: C:\US	ER\DBASE	IV\EDWA	RDI\MEDICAL	.DBF	
Number of data records: 0						
Date of last updat	e : 10/09	/93				
Field Field Name	Type	Width	Dec	Index		
1 MEDFORM_NO	Character	7		N		
2 P_NO	Numeric	6		N		
3 MED_FIT	Logical	1		N		
4 HANDICAP	Character	22		N		
** Total **		37				

				IV\EDWA	RDI\EDUCATIN.DBF				
Number of data records: 10									
Date of last update : 11/10/93									
Field Fie	eld Name	Туре	Width	Dec	Index				
1 P_N	10	Numeric	6		Y				
2 SCH	L_COLLEG	Character	15		N				
3 CEF	RT_NAME	Character	20		N				
4 AWA	RD_DATE	Date	8		N				
5 GRA	DE	Character	7		N				
** Total *	<b>*</b>		57						
3 CEF 4 AWA 5 GRA	RT_NAME ARD_DATE ADE	Character Date	20 8 7						



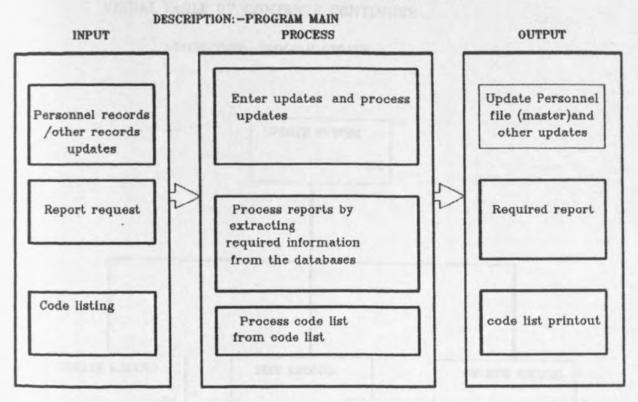
The following strategy was used during program design to access the database





## DIAGRAM 0.0:-

Visual Table of Contents For PEL\_PERSONNEL SYSTEM



#### DIAGRAM 0.0:-

- An overview diagram of a simplified PERSONNEL RECORDS PROCESSING main procedure

### DESCRIPTION:-PROGRAM UPDATE

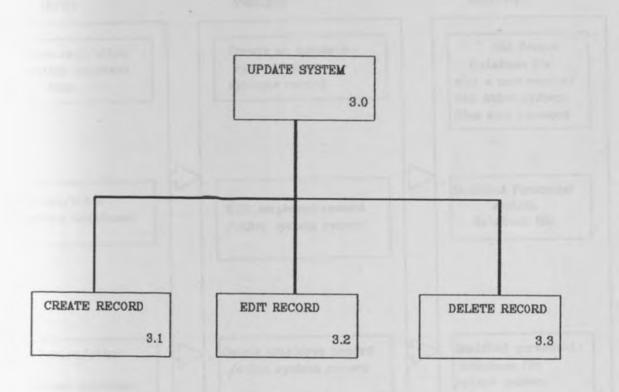


DIAGRAM 3.0:- Visual Table Of Contents for Procedure-Update

### DESCRIPTION:-UPDATE PROGRAM

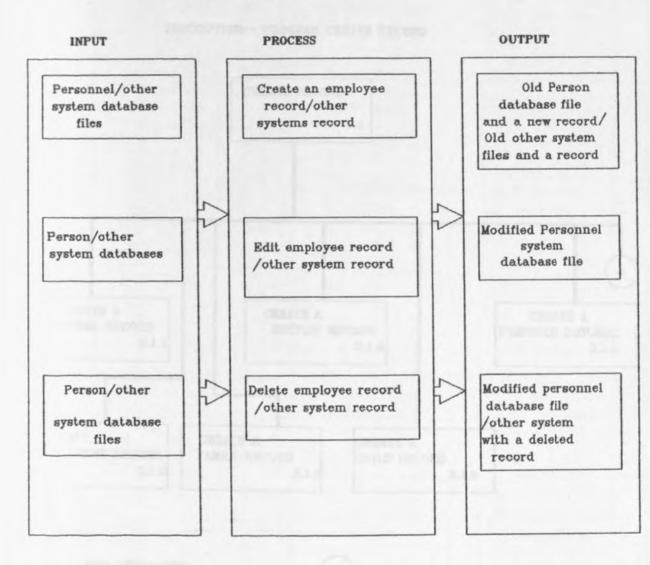
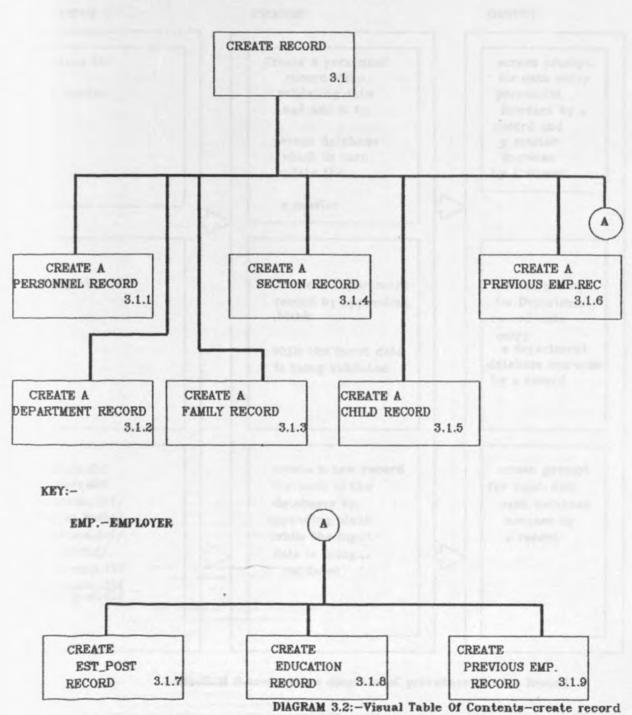
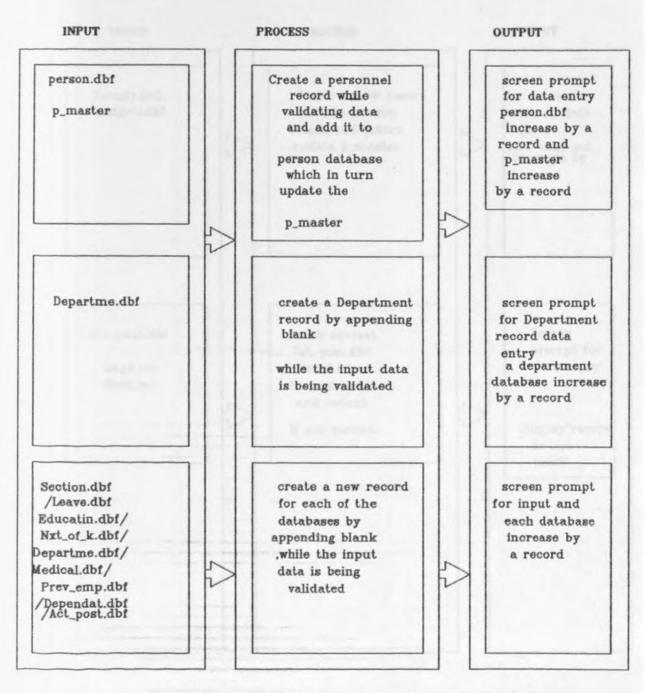


Diagram 3.0:-Overview diagram of procedure - Update



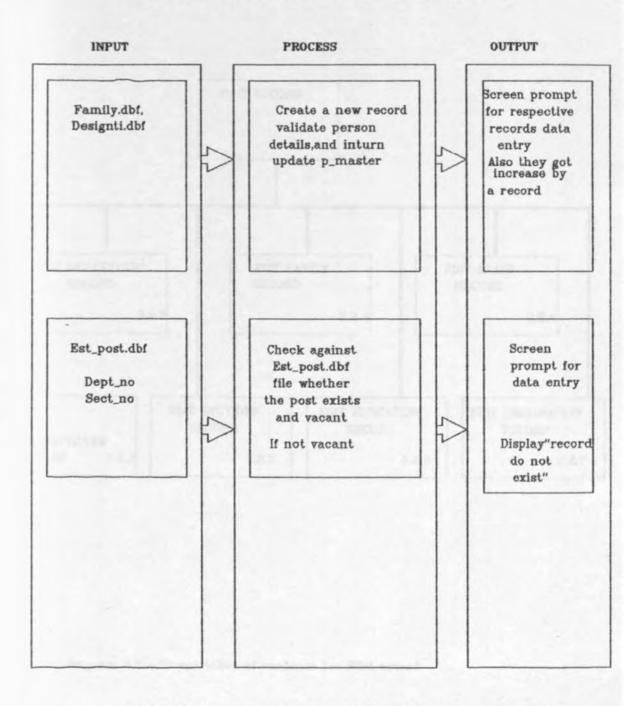
DESCRIPTION:- PROGRAM CREATE RECORD

#### DESCRIPTION: CREATE RECORD PROGRAM



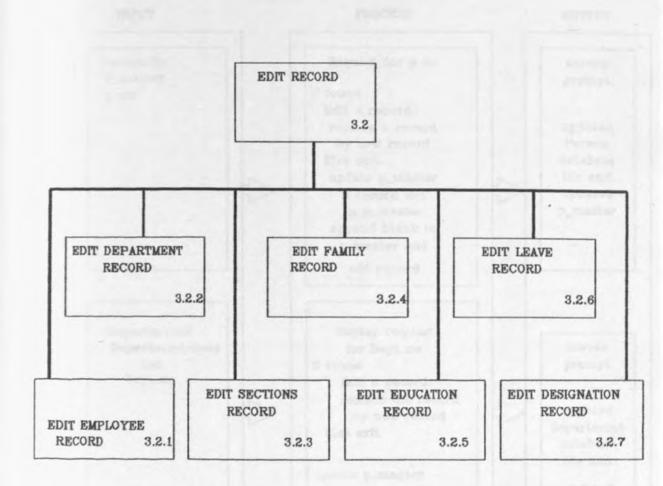
#### DIAGRAM 3.1:-Overview diagram of procedure-Create Record

# VISUAL TABLE OF CONTENTS CONTINUES... DESCRIPTION:- CREATE RECORD PROGRAM CONTINUES...





### DESCRIPTION:- PROGRAM EDIT RECORD



Dagram 3.2:- Visual table of contents for Edit record

95

#### **DESCRIPTION:- PROGRAM EDIT RECORD**

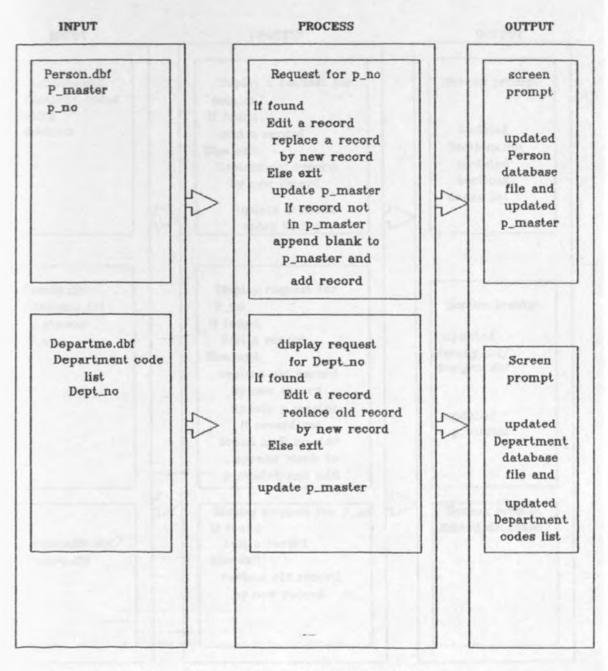



Diagram 3.2:- Overview diagram of Procedure- Edit Record

### DESCRIPTION:- PROGRAM EDIT RECORD CONTINUES ...



Dagram 3.2:- Overview diagram of procedure - Edit Record



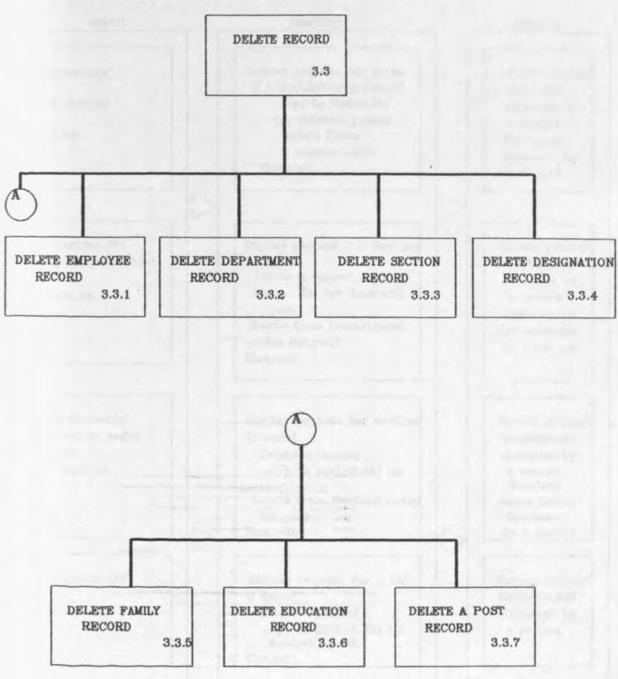


Diagram 3.3:- Visual table of contents - Delete Record

## DESCRIPTION:- PROGRAM DELETE RECORD

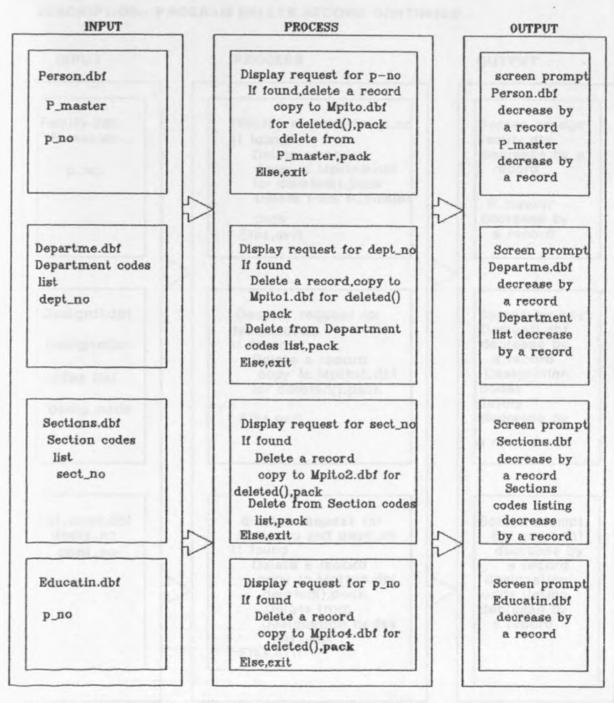


Diagram 3.3:- Overview diagram of Procedure - Delete Record

DESCRIPTION - PROGRAM DELETE RECORD CONTINUES ...



PROCESS

OUTPUT




Diagram 3.3:- Overview diagram of Procedure - Delete Record

# VISUAL TABLE OF CONTENTS CONTINUES... DESCRIPTION:- PRODUCE REPORTS

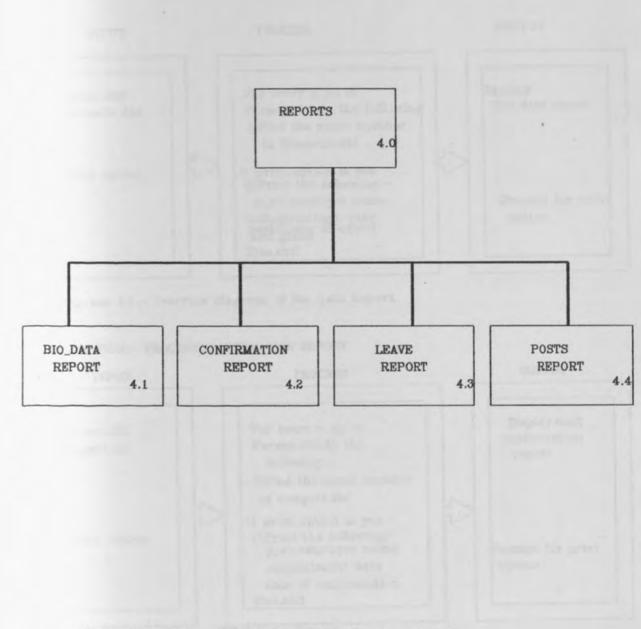


DIAGRAM 4.0:- Visual table of contents- Produce Reports

DESCRIPTION:- PROCESS BIO\_DATA REPORT

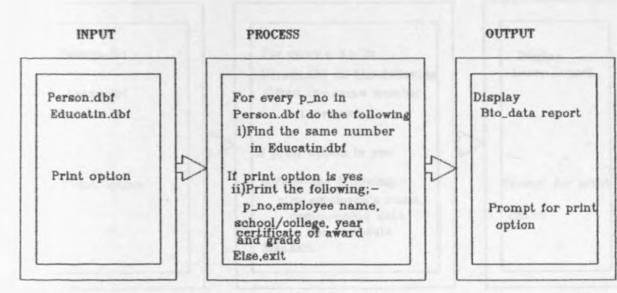


Diagram 4.1 :- Overview diagram of Bio\_data Report

DESCRIPTION:- PROCESS CONFIRMATION REPORT

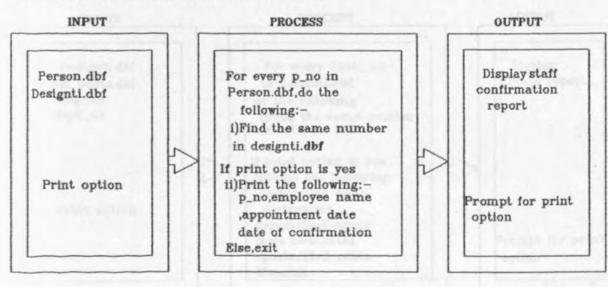


Diagram 4.2:- Overview diagram of Confirmation Report

## DESCRIPTION:- PROCESS LEAVE REPORT

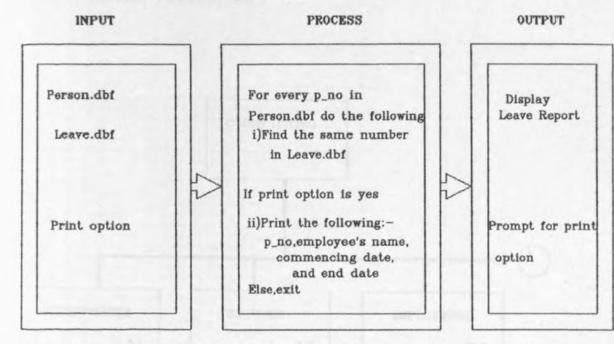


Diagram 4.3:-Overview diagram of Leave Report

DESCRIPTION:- PROCESS POSTS REPORTS

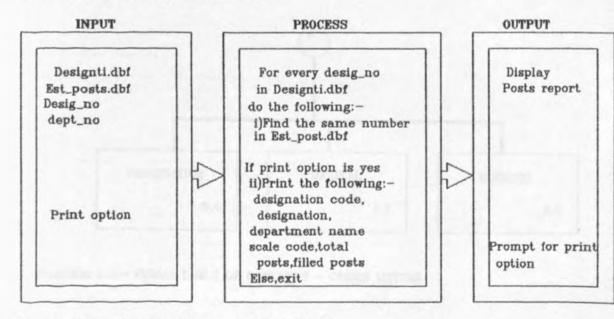


Diagram 4.4:- Overview diagram of Posts Report

## DESCRIPTION:- CODES LISTING

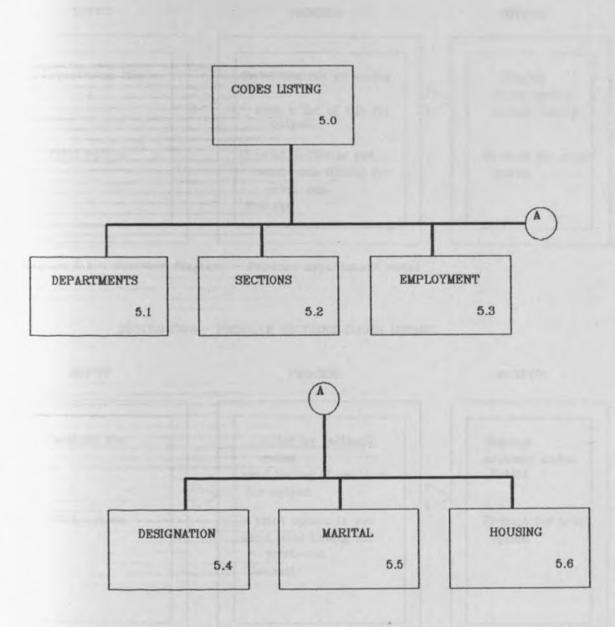


DIAGRAM 5.0:- VISUAL TABLE OF CONTENTS - CODES LISTING

DESCRIPTION:- PRODUCE DEPARTMENTS CODES LISTING

INPUT

## PROCESS

#### OUTPUT

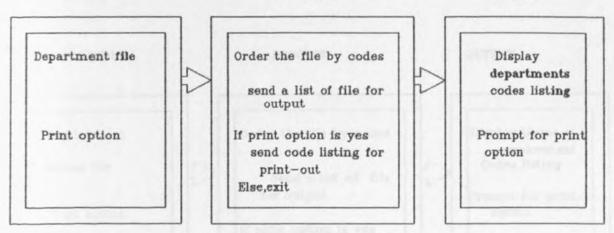


Diagram 5.1:- Overview diagram - Produce department codes

DESCRIPTION:- PRODUCE SECTIONS CODES LISTING

INPUT

#### PROCESS

#### OUTPUT

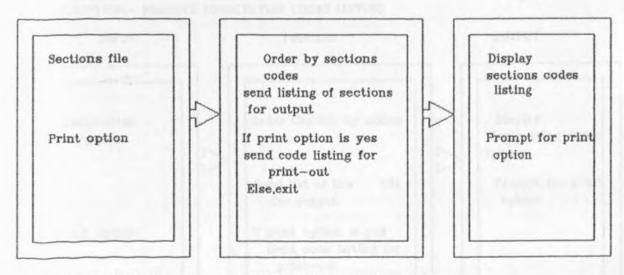


Diagram 5.2:- Overview diagram - Produce sections codes

DESCRIPTION:- PRODUCE EPMLOYMENT TERMS CODES LISTING

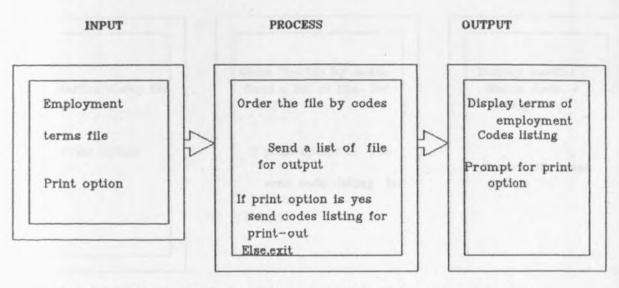


Diagram 5.3:-Overview diagram-Produce employment terms codes list

DESCRIPTION:- PRODUCE DESIGNATION CODES LISTING

INPUT

PROCESS

OUTPUT

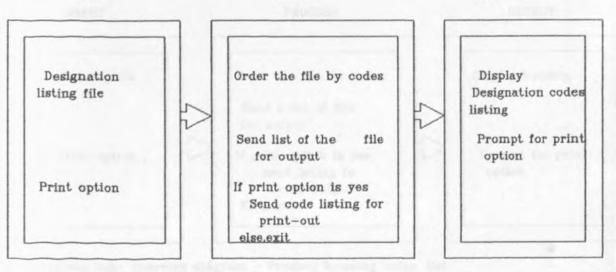


Diagram 5.4:- Overview diagram - Produce designation codes list

#### DESCRIPTION:- PRODUCE MARITAL STATUS CODES LISTING

INPUT

PROCESS

OUTPUT

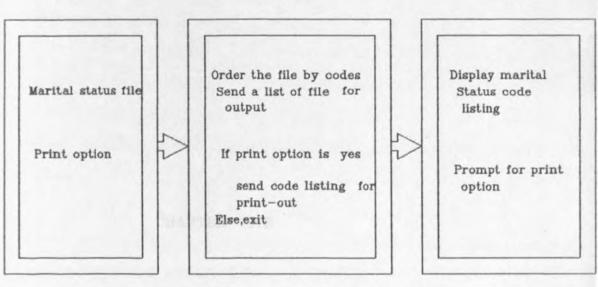


Diagram 5.4:- Overview diagram -Produce marital status codes list

## DESCRIPTION:- PRODUCE HOUSING CODES LISTING

INPUT

#### PROCESS

OUTPUT

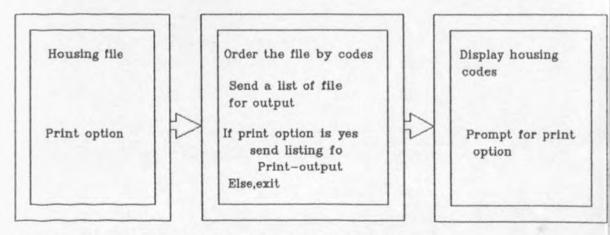


Diagram 5.6:- Overview diagram - Produce housing codes list

UTOTTE LETGRITISMATICAL

L'UNDER STREET, STREET

CHAPTER FIVE

# SYSTEM IMPLEMENTATION

the my set and toos one marry the over all risks

#### 5.0.0 SYSTEM IMPLEMENTATION

#### 5.1.0 PROGRAM DEVELOPMENT

The language chosen was dBASEIV. Factors for the choice are as follows:-

- Database systems are designed to manage large bodies of information. The management of data involves both the definition of structures for storage of information, and the provision of mechanism for the manipulation of information.

- Having designed the database, it means duplication of data is minimized.

- with a database, there is no need of voluminous paper files prepared by hand. Hence, accurate and up to-date information is available on demand at any time.

- The computer can retrieve and change data much faster than a human can. Moreover, ad-hoc queries can be answered quickly with no need for time consuming searches.

It can form a good start for centralized database (corporate database).

The software package (dBASEIV) is capable of interfacing with other software packages (spreadsheet, and wordprocessor)

The coding approach was "top- down", whereby the over all system is controlled by one program. Each program that is being called by the main program, have got sub-programs each of which is an element of the calling program (second level). The main calling module was the first one to be developed, followed by the second level (called by the main module), and finally third level (called by second level modules).

#### 5.2.0 SYSTEM CONTROLS

In order to make sure that the resulting report for the system are not errorneous, validation of input is being performed during data entry. An example for such validation is character and picture checks. Such validation includes data type checks and range checks. Condition for editing a given field are also included. For example, if 'employment (service) terms' is equal to 'contract', the user is not prompted to edit 'increment date' field. Also for the new data to be created, the system checks whether the same record is already in the database. Before editing the record, the system checks whether the personnel number exists in the database. If does not exist, the message is displayed to inform the user that 'the record does not exist'. Before master can be updated, the system checks whether the record exists, if not, the new record is being create. system protection is already discussed (ref.3.3.6).

## 5.3.0 FILES TYPES AND THEIR EXTENSIONS

File extensions are being	automatically assigned for every file
created under dBASEIV. Suc	h file extensions are as follows:-
FILE TYPE	FILE EXTENSION
Database file	.DBF
Programs	.PRG
Screen format	.SCR
Index file	. NDX
Format file for screen for	ms .FMT
Report file	.FRM
Query file (view)	.QBE
Executable extensions	.DBO,.FMO,.QBO,
Report program for the rep	.FRO. .FRG

### 5.4.0 PROGRAM DESIGN DOCUMENTATION

The program modules for PEL - Personnel Records System, are represented by the following HIPO chart. They are actually arranged in the way they call each another. (see the following page).

## PROGRAM DOCUMENTATION DESIGN CONTINUES ...

DESCRIPTION:- PEL - PERSONNEL SYSTEM PROGRAMS

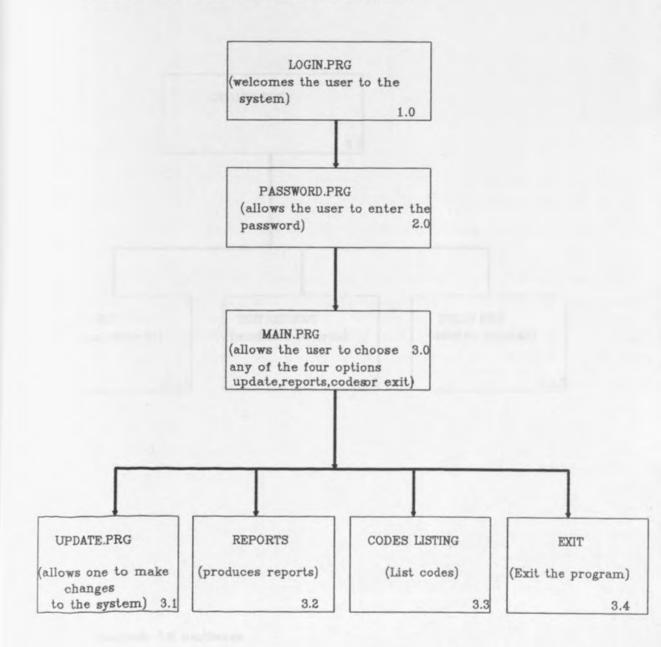


Diagram 3.0:- PEL - PERSONNEL Programs hierarchy

## PROGRAM DESIGN DOCUMENTATION CONTINUES...

DESCRIPTION:- PROGRAM UPDATE (make changes to the system)

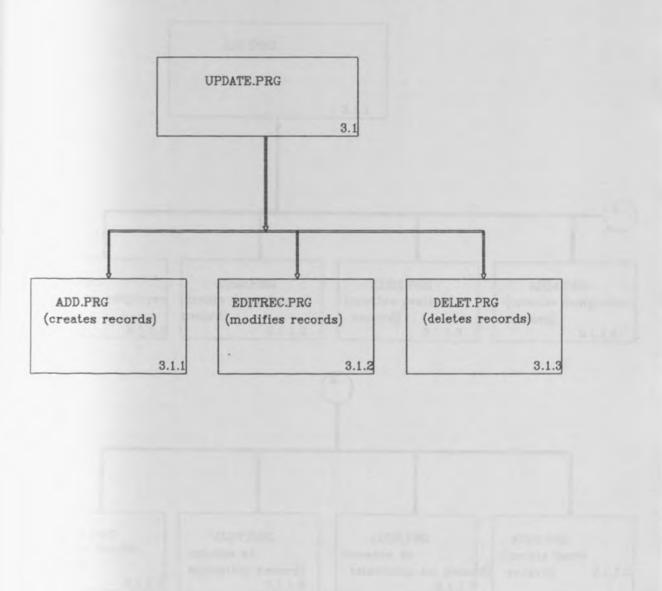


Diagram 3.0 continues...

## PROGRAM DESIGN DOCUMENTATION CONTINUES ...

DESCRIPTION:- PROGRAM ADD (Creates new records)

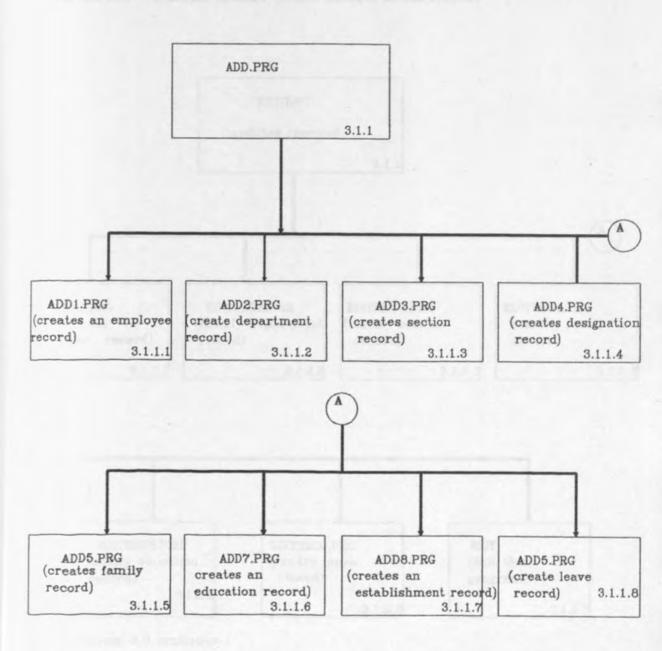


Diagram 3.0 continues ...

PROGRAM DESIGN DOCUMENTATION CONTINUES...

DESCRIPTION:- PROGRAM EDITREC (makes changes to the system)

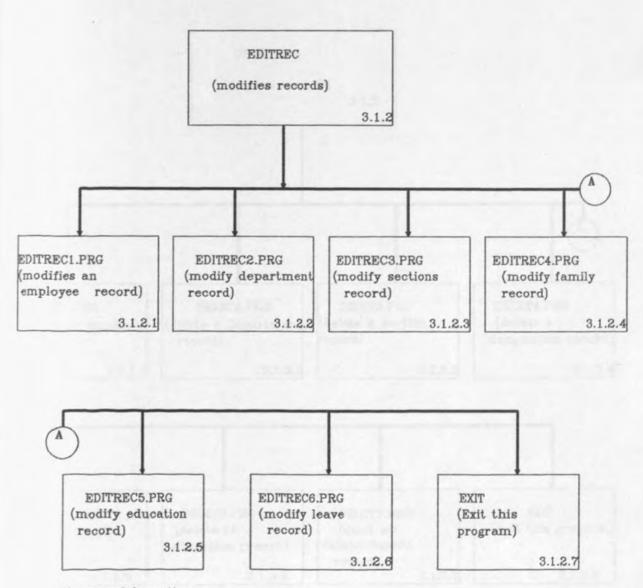


Diagram 3.0 continues...

## PROGRAM DESIGN DOCUMENTATION CONTINUES...

DESCRIPTION:- PROGRAM DELET (Delete records)

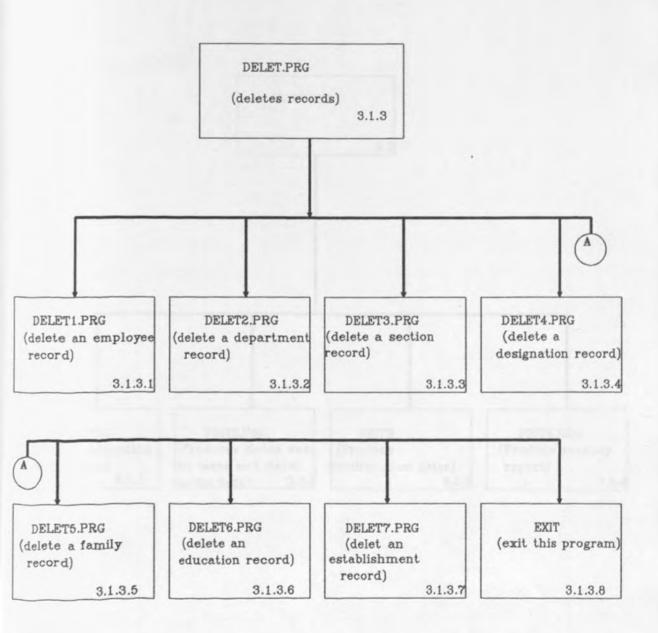


Diagram 3.0 continues ...

PROGRAM DESIGN DOCUMENTATION CONTINUES ...

DESCRIPTION:- REPORTS

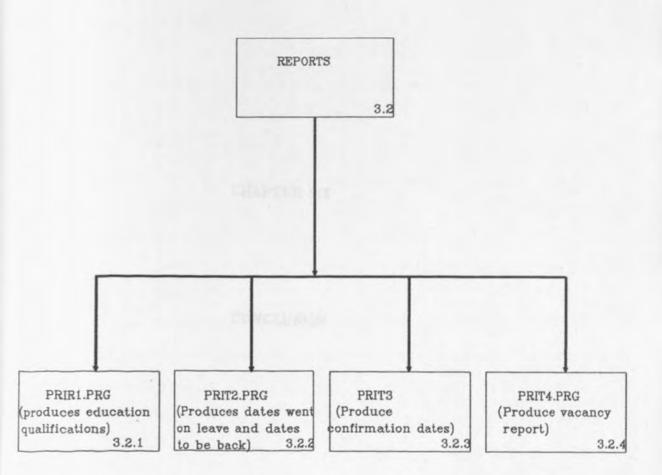


Diagram 3.0 continues ...

LALE COURT OF LALE

CHAPTER SIX

## CONCLUSION

#### 6.0.0 CONCLUSION

As stated earlier, the main objective was to design and implement a computerised Personnel Records System for PEL. This system will be a stepping stone for designing of company (corporate) database.

#### 6.1.0 WHAT HAS BEEN DONE SO FAR

(i) Analysis of the system

(ii) Design and implementation of databases

(iii) Main procedures for updating the system

(iv) Design and implementation of menus

Menus that expected to be clear to the user (see appendix), have been designed and implemented. Thus from the main menu you can select any procedure that you want to run (ref.procedures in 5.4)

## 6.2.0 WHAT IS REMAINING

(i) To add another option/ procedure for viewing databases.

(ii) To write more programs, as required by the system especially for reports production.

(iii) To train staff on how to use the system and run the system with them.

(iv) Data verification is required before one can enter data to the system. Also good source documents, that can minimise input errors is expected to be used. These will help in preparation of meaningful reports.

(v) Interlinking the system with other systems is expected to be performed in the future. Such systems to be interlinked include:-Dispensary, Pension scheme, Payroll and Incentive scheme.

#### 6.3.0 PROBLEMS ENCOUNTERED

Problems the author faced during system development were as follows:-

#### Information gathering

The personnel officer who is incharge of Personnel section was

newly employed, and he has been there only for three months. The registry clerk who would have helped, was on leave.

#### Programming language used

The author had never developed a system using dBASEIV package before, and neither does she had any knowledge of dBASE. Therefore much time was used to debug programs. Running out of disk space was another problem that was frequently encountered, as the result of the said problem, some of the programs were being corrupted.

Allocated time for the project

The time was not enough for the project to be completed.

#### Funds

There were no funds allocated for the project, so I had to use money from my own pocket for travelling to and back from Tanzania. Moreover, I had to buy stationaries like diskettes and others, required for the project.

UNIVERSITY OF NAIROBI CHIROMO L IBRARY

## APPENDICES

## APPENDIX A

INPUT FORMS USED IN THE MANUAL SYSTEM

APPENDIX A

## INPUT FORMS USED IN THE MANUAL SYSTEM

T <b>V</b>	AUDIT	GN1	TRAINING	SUFFILES	FILLNCE	ENGINEERING	GARAGE	ADITIN.	DEPATC' EWT
									EMPLOYEE
									LATE CON
			2						NORMAL
all a				-					PRAYER SHON
									TRAINING
									SAFARI
PREPARED : SIGNED BY DATE						-			PATIENTS
PREPARED BY SIGNED BY DATE									EDS
									LEAVE
			1 119						C, LABOURE
									DISMISSED
									SUSPRIDED
							*****		WARNED
-									THEFT CAS
					10-10		-		VISTORS
									REMARKS

## FANDA ENGLISTERING LEGIT.

#### STAFF FEBONAL PARTCUL VS

Late:

Surname				
Date of birth	1.1.1.1	home/district.	*********	
Nationality	······	· //		
Date of Biployment				•
Residential Adress				
	**********	***********	*****	
Home Address:				
	************	***********		
Meritual Status:		interition (to	rried/Single	)

CHITER . TH	8th2	TWAR OF BUETH	
and the second second from	and the surger of		
	all interesting	1.1	havene
e manine a state and			
eren er er er	R. A Supple as	- 4	
Carlot and the second and the	And a children Maryan .		19
	Stratter Parts in		

DEPENDAITS

Next of Kin

A2

S. S. Stand States

PRESENT POGLICION, COM	tion, tou	DEP. REH	TWE			ST LARY DRAWN	
				SEC	•	93. P.H.	
TATE THEP BE OF EMPORIES SECONFILT AMANERT TERS:	OB.	DATE		20000000			
			12	1.4.5			8
Last School Aleren	1	rou		<u>70</u>	Terv	el Attained	1
****************							
•••••••••••••••••••••••••••••••••••••••	•••••	·······		и <u>Ул 2 А</u> СІ			
	•••••			и <u>Ул 2 А</u> СІ			
	•••••			<sub>н</sub> Ул 2 АСІ	. 10216	of Qualificat:	
College	Froi	1. 1. 1. 1. 1. 1. 1. 1. 1. 1. 1. 1. 1. 1		"A" 5 763	Det-11s obtaine	of Qualificat:	ions
College	Froi	1 1		"A" % 701	Det-11.	of Qualificat	1on8
College	Froi	1		"A" % 701	Det-11.	of Qualificat:	1ons

中にない

Service of

1

「「「「「「」」

. . . . . . . .

· merely .

24.

.

1 1

-. .

1

.....................

..........

나송기

A3

.....

\*\*\*\*\*\*\*\*\*\*\*\*\*\*\*\*\*\*

1

.....

...

\*\* \*\*\*\*\*\*\*\*

## MEDICAL RIFORT FORM

1.

2.

3.

4.

MALE IN FULL
NE/IES/IISS
DATE OF
BIRE
FERSCHAL IEDIGAL
HISTORY
i. Serious illnoss
ii. Accidents
The University for our statements in house entrustering provident
iii. Operations
• • • • • • • • • • • • • • • • • • • •
***************************************
***************************************
PRESETT COUDITION
(a) Circulatory System
(i) Pulse (ii) blood Pressure
(iii) Hart (iv) Vessels
(v) (vi)
(b) Respiratory System
(i) Noce
(111) Lungs (iv)
(c) Vision
(d) Any Evidence of General Diseases
(i) Conorhea
(ii) Syphilis
(11) Aids
(e) Laboratory Tosts
(i) Urine
(ji) Blood Rest

..../2

#### DOCTORS OFINION

## I have examined.

17/17s/19iss. ..... Own handwriting and to the bost of my knowledge. I find that he/she is medically fit/unfit for employment in Pamba Engineering Ltd. He/She ie on treatment/not on treatment be continued.

the second and appendix the protect of the

1 2 1

Dr..... Address.

Signature..... Rubber Stamp.....

A5

		i (i) (i) Jakist		
Shini: 40232			 1 <u>50,0028</u> 721 - 121	·**,
Byth. Tr. T ist	/40/		ant their :	
planet.				
Ponter to try	1,			
5.L "Pis				

9.81.36 L .

Hearth,

## VAT: CONTRACT AND AND A

Tunn formaha halaamifu huwa 'sidila kuda waka ta majmilio ya miasi nita umafanya visiri, hivyo usebhibi telum kasini kasa ta bashe kun

lia minimi valo a tedunu o alla s'in provid te leroni pauturishi nale o vine settetere e tr.

ites a formation of a second and a second se

nor and the second term.

Rev. 1990

D	1.6.4.3.	CT C	TOT I TOO
			• • • • • • • • • •
11 1			

( to ' fit of to durate to ; linet)

1.	tr-/ 12 . firm ch to
	An in L' starnity/ so so don to/ or (
	nio
2:	Tr willing the annual states and an
3.	Intended atry Fore: Care
4.	Controt l'mare
5.	Ouality for (lun one/two/three trevel (islate a appropriate).
6.	Designation:
1.	Spouse:
	Pres. Arth. w2
3.	1:
	2
	3
	4
4.	Gal In the models
5.	I request my lows solary: (a) to be is to be before
	I downt
	(b) be paid into my west Account
	<sup>11</sup> 0

-13 ··· · · · · · WYD OT I do/do not reast and this as liestim: 7 margare bais .... Sign bire: ..... ng man and a sign sign. C: AU. J.T. . . PI . 4 c). b) 'tot lling ..... d yo. c) - Days not counted for la the state ...... therefor la moertine parie ratific, ....... Coys. Therefore he is des for provide your to set d) ••••••••••••••••••••••••• has given towel anread/orch or as for his lowe e) Personnol/ diministrative Cific : Nr. 50% an erent D: \* IATU/zk A8

southers, articles, etc.

#### PAMBA ENGINEERING LIMITED

## STAFF PERFOR ANCS REPORT

#### For the period ..... to ..... to .....

CETTRU POTES:

Read carefully there notes as well as notes before each separate part of this form.

- (i) Complete this form in ink or type compt in the sequence in which it is presented.
- (ii) It should be completed by Officers serving on probation at the ord of six months service.
- (iii) I' should also be completed annually as at the 31st December by all Officers on permanent terms (i.e. Officers confirmed in appointments or serving on contract or provident find terms) as well as Officers serving on temporary terms.
- (iv) Operational service and daily rated employees are not required to complete this form.

7 PT A - PIRSON I AND SERVICE PARTICULARS (to be completed in person by the Officer reported on)

Name (in full)	·····		. Present	Station
Jepertrent i.				
Division	• • • • • • • • • • • • • • • • • • • •		. Section	
Presar+ Substa	ntive Post		••••••	
Basic Salary S	ba	p.	a. Salary	Scale
Date of Birth.	• • • • • • • • • • • • • • • • • • • •	Narital Statu		
Date		* TANZANIAN/NON TA	NZANI AF	1111-
Terre of Sorv	.co	Peric	d served	under the present
			and the second se	

Nature of	wor! on which	engaged during	the	Nature of work preierred:	
reporting	period:				

Dato ..........

Drief Account of any outstanding contribution or achievement e.g. publications, articles, etc

Signature of the Officer being Reported

## PART D-AT ASJECTIC OF FEADO CLAIGE OF TRATING YOU

reported	d by the re-ording officer wh upon and must be femiliar in	do	tri:	1 w	i Ch	12.1	2 110	nic.	01	the	t of	fico	er
park. I the offi shrink f wher thi your sta performa the rope what sto inproved Assess t appropri of the o with any are appl	ainst any tendency to over b do so is both unfair to cers as the Service'. Do not rom giving a low marking is is deserved. Discuss with if their drawbacks. There nee is rated below grading "O orting officer should state by have been taken to by have been taken to be capacities of the officer ate column. Any marking under fficer reported in writing ar a reply received should be att icable to relevant grades only ort below and put the over-al	und ir " id b taph	D D E D C C D C C C C C C C C C C C C C	Bo in Co Co in Co in Co in Co in Co in Co in Co in Co in Co in Co in Co in Co in Co in Co in C Co in C Co in Co in Co in Co in Co Co in Co in Co in Co in Co in Co in Co in Co in Co in Co in Co in Co in Co in Co in Co in Co in Co in Co in Co Co in Co in Co in Co in Co in C Co in C C C Co in C C C Co in C C C Co in C C C Co Co Co Co Co Co Co Co Co Co Co	fax fax fax fax fax fax fax fax	ris bo bo bo bo cuci c ritin	lin biological biological biro signor ng co	tive tin ler ry a 1 ugh tamu t. ffi	c 2 c 2 c 2 c 2 c 2 c 2 c 2 c 2 c 2 c 2	d o b o b c c c c s h d t c t i s h	css X" i he r on f ons ould	notic toget marl	ne ce ther ked*
	harles and	SU	B-F	1.01	Gl	Di	Tis I	11/	II	F.C	T.GF	Z.DIN	IGS
I FLCTORS	SU BAFACTORS										D	E	INA
URA ORA	(a) How well uses be understand his work?				1			-		_			-
PRESSION	<ul> <li>(b) Has he sufficient knowledge to discharge his work efficiently?</li> <li>(c) Has he adequate experience?</li> <li>(a) How does he express in writing?</li> <li>(b) How does he express orally?</li> </ul>					+ + + + + + + + + + + + + + + + + + + +				-			
RFORMANCE	<ul> <li>(a) Is he accurate and neat in his work?</li> <li>(b) Is he prinstaking and thorough in his work?</li> </ul>												
RFORMANCE ALITY	<ul> <li>(a) What is his constant rate of out-put?</li> <li>(b) Can he hardle work?</li> </ul>	-										-	
IUCT AND HITUDE	<ul> <li>(a) Law sound in his observe instructions personal cheracter?</li> <li>(b) How well does he observe instructions and regulations?</li> </ul>									1.00			
	(c) How is his apportance and manyor of approach?		-										-

HATT' F. OFORS	ISTO_PACAVIRE	AB	C	DI	NA	A	B	C	DI	AN 2	
	(b) For loyal and reliable is										
In th	(c) how cood is he in dealing th mblic?		L	1	1	1		_	-	-	
JUDGYIT	<ul> <li>(n) P-calle forcese develops- monta and draw court conc- limits all</li> <li>(b) is its ability to make</li> </ul>										
CREATIVE ASIL'	<ul> <li>c. ick and tight decidence?</li> <li>(a) Can he do in work inde- ponderily?</li> </ul>			+			-		+	+	
	(b) How good is he at creating Criginal idear and taking action?				-		-		-	-	
STIRVISION*	<ul> <li>a) Now good is he at assigning and retting work done?</li> <li>b) Now well can be supervise his staff?</li> </ul>	_		+				-			+ 2
ARTUSTRATION APITITY*	a) Dow cool is he at planning or arising co-ordinating model										
	(1) Is he good at training			1					-	-	
TOTICAL/ FORESTICAL LOTITY*	w good is his technical/ professional knowledge and convertince?										leil.

certify that in my opinion the standard of performance and a fisioncy of the hove mened officer are as mented above and that on the whole

p/she deserves grade

......Signeture .....

P.R.T. SUIT. BILITY FOR PERIAMENT CAREER

B:\_

This part is to be completed only when reporting on an Officer serving on batics at the end of 6 mentils when the question of his confirmation in appointment otherwise has to be considered. Of the markings (a), (b), and (d)bolow, delete thever is inapplicable.

PART D \_ SUITABILITY FOR PROMOTION AND GRANT OF INCREMENT

JOTE :-

- (1) This part should be completed when reporting on Probationery Officer. '
- (2) Part B of this report deals with the Officers qualities and performancein this present grade. Para E in this report asks for his/her suitability for per forming duties in a higher grade and is therefore distinct.

I hereby certify that in my opinion the standard of performance and efficiency of the officer are as stated in Part B and that therefore :-

- (a) the Officer is capable of assuming the duties and responsibilities of the post of..... as speciefica in Part E below and is therefore recommended for promotion to that grade.
  - (h) the Officer is suitable for edvancement within his/her grade by increment and therefore his/her next increment due on..... be granted.
  - (-) the performance of the Officer does not warrant grant of next increment

Date..... Designation...... Signature.....

PART E \_ DESCRIPTION OF DUTIES AND RESPONSIBILITIES OF THE POST TO WHICH THE OFFICER 13 RECONSIDED FOR IRCHCELON

(Only to be completed in the event of the officer being recommended for prepetion)

Title of the Post:

List of Cajor duties and responsibilities

Financial, equipment and material responsibilities

Supervision and training responsibilities

Supervision received from

Regulations and instructions used to accomplish the work

Personal contacts with other organizations diving frequency and brief purpose of such contact

Qualifications required for the post Educational Experience PART F \_ REFORT BY GENERAL MANAGER

#### NOTES:\_

Date ...

This part when completed should be distributed as follows:

- (1) Personal File of the Officer assessed
- (~) Accounts Department
- (3) Personnel/Adminictrative Dent.

I heroby certify that: \*(c)

- I agree with the above markings as follows and have instructed that the increment he\*granted/stopped.
- (b) I disagree with the above markings for the reasons stated below and have instructed that the increment should be \*granted/stopped\*

..... Signature .....

27

General Remarks: (if any)

..... 19 ..... Designation .....

\*Delete whichever is inapplicable

and the

## PANEA ENGINEERING LINTED

ANNUAL MUSE CASE APPEALSAS 70

TA: TO BE COMPLEXED BY PERIOYET

	Name:		
	Nr/Nrs/Niss	(Surname fice')	
		••••••	
3.	Designation:	••••••	
4.	Department/Section	•••••	•••••
5.		employment	
6.		sent Position	
7.	Highest Elucation		
	School/College etc.	••••••	
8.	Professional/achni Qualification(s)	cal	
	••••••		
9.	Acting Appointments	s (if any)	
	Post:	:1'O'I:	'o:

A14

Studies/Examinations currently taking (if any) 10, Date (s): Course/Examination ................ ......... ...... \*\*\*\*\*\*\*\*\*\*\*\*\* Date ..... ..... Signature of employee in the hardware to far a A15

- 2 -

- MET B: TO BE COMPLETED BY HILL OF PREASLINET AND DISCUSSED WITH THE EMPLOYEE
  - 1. Strengths: Indicate specific observations wherein outstanding performance was shown by the employee since the last revie...

2. Areas of improvement: In icoue W. wadnesses shown by the employee

•••••••••	•••••	
		**********

3. Recommendation:

Indicate whether you record and the employee for promotion, navit increase, raining a long plinary action:

Increments to

PEL SS	Tfective
Others	
Date	
	Signature

losition: .....

21

#### JAMTURI YA AUUNGANO HA TANZANIA , FOMU HPF. 24

### ATI YA KUACH ISH WA KAZI LABARI ZA MAJIRI Jing kamili, ... ... ( HERUFI KUBWA) HABARI ZA M TAN ACH ALA. · PUNCH 1841 ... Johini na Muhuri wa Marijiri

A17

THE/epa

### FOMU NPF/B.9

19

A18

## SHIRIKA LA AKIBA YA TAIFA YA WAFANYAKAZI

Tarehe

.

Ofisi ya Akiba Mkoa/Wilaya,

S.L.P. \_

ORODHA YA MICHANGO YA WANACHAMA

lina la Mwanachama		1	
Nambari ya Mwanachama			1
Jina la Mwajiri		1	1
Nambari ya Mwajiri	87 	1	1
Tarehe ya Michango	1	1	
Tarehe ya Michango ilipokoma	autore all fair	1	-
Tarehe ya kuacha kazi	and and the second contract of the		

MWEZI WA	KIASI CHA MICHANGO		NA. YA RISITI	NAMBA YA UANACHAMA ILIYOTUMIKA		
MICHANGO	SHS.	CTS,	(NPF. 16) NA TAREHE	KUTUMA MICHANGO		
	Marya.		*			
	and the state					
	6.P.	1	1.3			
	The second se	······································	Printing and the party and			
	1.1-48	Sector Sector		Les		
		time weet	-	the second second second		
		-	a. man der			
		-	-			
	1		and the second			
		-				
		-	-			
		West .	and the second s			
	I		i in the state			
			A Carlos Contractor	The second second		
				iewriadduiranii ogaal		
		1	a share a fill	and the second		
		1 20	2	WineoxIVI antita		

1	1			1	in north	6.0.	
AN THE REPORT					in million		
ISA2	AVIS A T.A.	N'AN A	TIAT	AN DR	A AKIB.	LAHU	122
					1-1-1		
	Mkon Villayn,						
	8LP						
*							
			and I				
				-	MARLIN MELL	11000	1. 24 -0-
		· · · · ·		-	ant policie	-	34
			A come	- mining	- dig the set		-
1			1	monters	14	ing.	1.00
				and have	and a star and a star and a star a		
PLAN MERICA	n assannan Antikasi in se	1 114152 PL	1100	VGO!	INHOLM ALSO	562 565	
S. ÉGENHALOHY. A. Edeska (s			SIP 1	crs,	in Star Bit	12	00-4
a in the second	1		The second		# Te Liquina Cha		
Č, statistica i st		ar and	P1	1	and the stand	Sec. 1	
1.1			4	Ling to	-	in i	
	and the second se	- AND		Shingle Ban	Charles	14	
the state of the second se		The second		Contract of	MAN	1 . A.	i .
Longer Hit - And - Hit - State	- 2. Suchestand	531 J.C.	6	- Contraction	and a star a		
		Cord Chainer	- fa			P	
- and the second and		And the second of	1 1 1 1 1 1 1 1 1 1 1 1 1 1 1 1 1 1 1		a station and a second	and a cit	inter .
ده افغلیه سال میردی رو افغا	and the suger store at the sig	A CONTRACT		Colore	A TALLAR	A month of the	
And in monthless	the state of the s			to a side	for the second second		
. L he	and an and a state of the state			1.1.124	fight the market	Course 1	
- Andrew Barry			genteria				
and the second			E (Mt 2 )	1. 1. 2. 44	a the organ	there i	_
The second		The second			and president as	mer i	
		in a state	مر دیارود می مر دیارود می	- Later	here the		
1 3 THE TAL THE CAN	Et Barkatt	<u>.</u>	1	And a server	Alexand V	41 944	
Sahihi	all any to do not in the	and a second and and	page sylamits	and the second states			
Mwajiri Michango imethi	bitishwa:	No.	Market	- Carage	1 States		
The second se	ALL OF ALL	State of the second	12	1 18 19	Sahihi		

100 24

Jina Meneja wa Akiba (Mkoani/Wilayani),

# MBA ENGINNERING LIMITED

THIVE PACKAGE DEDUCTIONS. DEPARTMENT

MONTH

MDAO?

ND. EMPLOYEE NAME	DATE	DATE	AIE	DATE	TC
1					
					0.2
					13
					-
					-
					100
1 2 1 3					
					-
					_
					_
-					

SIGHTANUS ...YTINOHTUA ZIMACHI (S SIGNVLOIS. IN IN OL SADE MULTI DOSE SIONCI (1 A20 (P) REFLACEMENT. SHITHOEVI TYNSTO HO LEMPHSITEVISE MLLL ( B) ENOIDISINCE HOL SMOSVER EIVOS AUVIVS CONTRACT/PERMANENT/TEMEDRALY SNOILVOLEPTVAD MOMBER REGUIRED ZEX ... TWEMTRATU MANPOWER REOUTSTION FORM

#### APPENDIX B

SAMPLE MENUS, SCREEN LAYOUTS AND INPUTS

WELCOME TO THE PERSONNEL SYSTEM

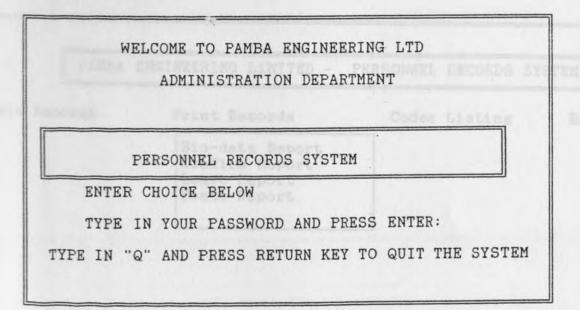
OF

# PAMBA ENGINEERING LIMITED

THE TIME AND DATE ARE:

TIME IS: 12:41:38 DATE is: 29/10/1993 Codes Listins

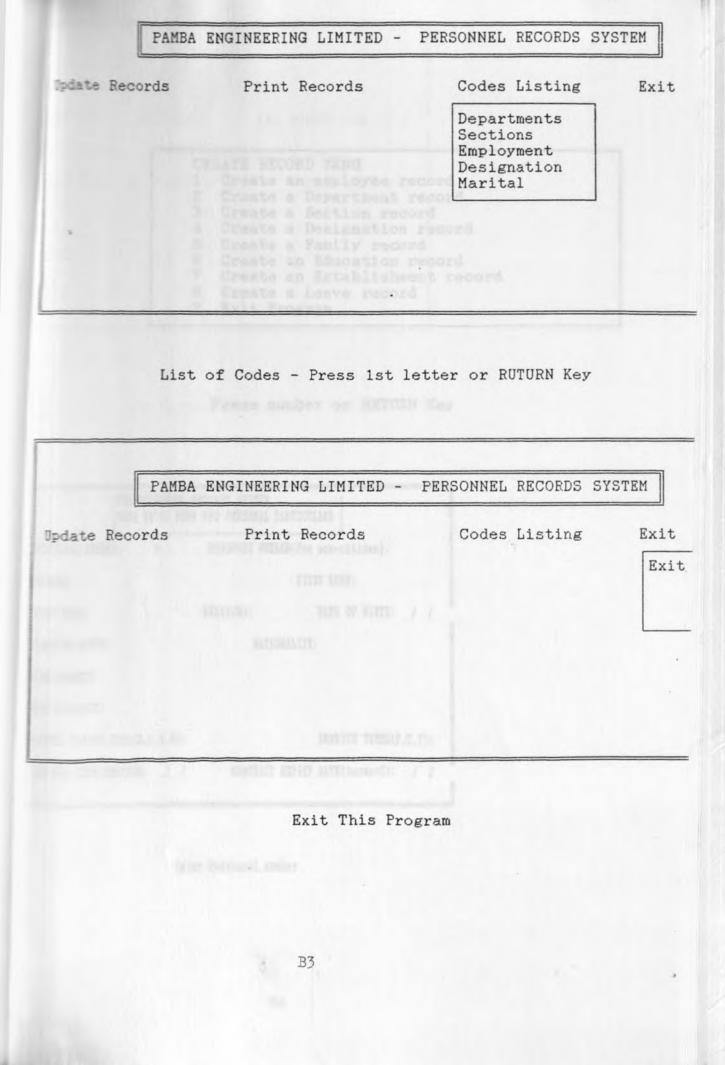
to CONTINUE press 1 to EXIT press 0 ENTER YOUR CHOICE:



Bl

PAMBA ENGINEERING LIMITED - PERSONNEL RECORDS SYSTEM Indate Records Print Records Codes Listing Exit Create a New Record Edit current Record Delete Marked RecordS Update - Press first letter or RETURN Key PAMBA ENGINEERING LIMITED - PERSONNEL RECORDS SYSTEM Update Records Print Records Codes Listing Exit Bio-data Report Confirm Report Leave Report Posts Report

Print Reports-Press 1st letter or RETURN Key



1	Create an employee record
	Create a Department record
	Create a Section record
4	Create a Designation record
5	Create a Family record
	Create an Education record
7	Create an Establishment record
8	Create a Leave record
9	Exit Program

Press number or RETURN Key

PEL-PERSONNEL I DATA ENTRY FOR	RECORDS SYSTEM M FOR PERSONAL PARTICULARS
PERSONNEL NUMBER: 0	PASSPORT NUMBER(For non-citizen).
SURNAME :	FIRST NAME:
OTHER NAME:	SEX(F/M): DATE OF BIRTH: / /
PLACE OF BIRTH:	NATIONALITY:
IONE ADDRESS:	
OME DISTRICT:	
MARITAL STATUS CODE(M,S,W,D):	SERVICE TERMS(P,C,T):
DATE FOR CONFIRMATION: / /	CONTRACT EXPIRY DATE(terms=C): / /

a man been been determined

Enter Personnel number

TATION QUALIFICATION :

BASIC SALARY: 0.00 INCREMENT DATE: / /

HOUSE NUMBER(If Housed by Company):

ME FEMILT DATE(For non-citizen): / / EXPIRY DATE: / /

Enter for highest level attained

EDIT RECORD MENU 1 Edit Employee's Record 2 Edit Department Record 3 Edit Sections Record 4 Edit Family Record 5 Edit Education Record 6 Edit Leave Record 7 Exit Program

Press number or RETURN Key

Enter Personnel number to Edit: 600000

	PEL-PERSONNEL RECOR DATA ENTRY FORM FOR		RTICULARS			
PERSONNEL NUMB	ER: 600000 PA	SSPORT NUMBER	R(For non-citize	en):		
MSURNAME: NR CH	ANG'A		FIRST NAME: LU	KAS		
OTHER NAME: L.	H.CHANG'A SEX				/1960	
PLACE OF BIRTH	: IRINGA	NATION	ALITY: TANZANIA			
HOME ADDRESS:	P.O.BOX 5432 NALANGAI	LI-IRINGA				
HOME DISTRICT:	MUFINDI					
MARITAL STATUS	CODE(M,S,W,D): S		SERVICE TH	RMS(P,C,T):	: C	
DATE FOR CONFI	RMATION: 02/12/1990	CONTRACT E	XPIRY DATE(terms	s=C): / /	/	
061N <b>  </b> C:\e	dwardi\PERSON Re Enter P	c 1/20 'ersonnel numb	File	NumCap	ps	
OGIN C:\e	dwardi\PERSON Re Enter P	c 1/20 'ersonnel numb	File F	NumCap	ps	
OGIN [C:\e	dwardi\PERSON Re Enter P	c 1/20 Personnel numb	File	HunCar	ps	
	dwardi\PERSON [Re Enter P	ersonnel numb	File F	NunCar	ps	
ATION QUALIFICA BTMENT CODE: OC	Enter P TION: TRADE TEST GRA DOD BASIC SALARY:	dersonnel numb	INCREMENT DATE:	09/02/199	ps	
ATION QUALIFICA BYMENT CODE: OC ING CODE(H,C,N)	Enter P TION: TRADE TEST GRA DOD BASIC SALARY: : H HOUSE NUMB	DE I 180,000.00 ER(If Housed	NER INCREMENT DATE: by Company):	09/02/1991	ps	
ATION QUALIFICA BYMENT CODE: OC ING CODE(H,C,N)	Enter P TION: TRADE TEST GRA DOD BASIC SALARY:	DE I 180,000.00 ER(If Housed	NER INCREMENT DATE: by Company):	09/02/1991		
ATION QUALIFICA BYMENT CODE: OC ING CODE(H,C,N)	Enter P TION: TRADE TEST GRA DOD BASIC SALARY: : H HOUSE NUMB	DE I 180,000.00 ER(If Housed	NER INCREMENT DATE: by Company):	09/02/1991		
ATION QUALIFICA RTMENT CODE: OC ING CODE(H,C,N)	Enter P TION: TRADE TEST GRA DOD BASIC SALARY: : H HOUSE NUMB	DE I 180,000.00 ER(If Housed	NER INCREMENT DATE: by Company):	09/02/1991		
ATION QUALIFICA ETMENT CODE: OC ING CODE(H,C,N)	Enter P TION: TRADE TEST GRA DOD BASIC SALARY: : H HOUSE NUMB	DE I 180,000.00 ER(If Housed	NER INCREMENT DATE: by Company):	09/02/1991		

B7

DELETE RECORD MENU 1 Delete an employee record 2 Delete a Department record 3 Delete a Section record 4 Delete a Designation record 5 Delete a Family record 6 Delete an Education record 7 Delete an Establishment record 8 Exit program

Print (1)-fiel for equilibrium

Press number or RETURN Key

A PERSONNEL RECORD IS TO BE DELETED

TYPE IN A PERSONNEL RECORD NUMBER: 600000

	L RECORDS SYSTEM DRM FOR PERSONAL PARTICULARS
PERSONNEL NOMBER: 600000	PASSPORT NUMBER(For non-citizen):
ESDEMAME: ME CHANG'A	FIRST NAME: LUKAS
OTHER NAME: L.H.CHANG'A	SEX(F/M): M DATE OF BIRTH: 17/04/196
PLACE OF BIRTH: IRINGA	NATIONALITY: TANZANIA
IONE ADDRESS: P.O.BOX 5432 M	ALANGALI-IRINGA
HOME DISTRICT: MOFINDI	
MARITAL STATUS CODE(M,S,W,D)	: S SERVICE TERMS(P,C,T): C
DATE FOR CONFIRMATION: 02/12	/1990 CONTRACT EXPIRY DATE(terms=C): / /

LOGIN C:\...edwardi\PERSON Rec 1/20 File NumCaps
Press ctl-End to continue

EDUCATION QUALIFICATION: TRADE TEST GRADE I DEPARTMENT CODE: 0000D BASIC SALARY: 180,000.00 INCREMENT DATE: 09/02/1991 HOUSING CODE(H,C,N): H HOUSE NUMBER(If Housed by Company): WORK PERMIT DATE(For non-citizen): / / EXPIRY DATE: / /

LOGIN C:\...edwardi\PERSON Rec 1/20 File NumCaps
Press CTL-END to continue

IS THE DISPLAYED RECORD THE ONE TO BE DELETED?(T/N): N

DO TOU WANT TO DELETE ANOTHER?(T/N):

APPENDIX C

### SAMPLE OUTPUTS

03:38:56

PEL	-	PERS	01	INEL	RECORDS	SYSTEM
		BIO	-	DATA	REPORT	

THE REPORT OF THE REAL AND A REAL AND A

Page No: 1 DATE : October 28, 93

P_NUMBE	R NAME	OTHER	NAMES	
600000	MR CHANG'A, LUKAS	L.H.CHA	NG'A	
	SCHOOL/COLLEGE	CERTIFICATE	DATE	GRADE
	GOGOLO	STV.VII	09/08/67	PASS
	HALANGALI	"O" LEVEL	12/12/78	DIV.III
	HEWAWA	"A" LEVEL	09/08/83	DIV.VI
600003	MR ISAAC,JENIA	DAVID.	r.M	
	SCHOOL/COLLEGE	CERTIFICATE	DATE	GRADE
	KARWOSHE P/S	STD.VII	08/04/79	PASS
	NGANZA SEC.SHOO	"O" LEVEL CERTIFICST	02/12/90	DIV.II
	JANGWANI	"A" LEVEL	08/07/92	DIV III
	UDSM	BSC(MATHS, STAT)	09/09/96	UP.II
600007	MISS MAMIRO, MAR	THA THOMAS	D.R	
	SCHOOL/COLLEGE	CERTIFICATE	DATE	GRADE
	KIBOSHO P/S	STD.VII	12/12/88	PASS
	WERUWERU	.0. TEAEF	09/01/92	DIV.I
	TAMBAZA	"A" LEVEL	31/07/93	DIV.II

TIME: 06:00:28

PEL - PERSONNEL RECORDS CONFIRMATION REPORT FOR THE NEXT HALF OF THE YEAR

Page No. 1 Date October 28, 93

P_ NO	DATE ENGAGED NAME		1000	OTHER NAMES	CONFIRMATION DATE	DEPARTMENT
670000	02/08/89	MISS MAGANGA,	BENEDICTA	J.M.MARY	09/08/94	ENGINEERING
2345	30/09/90	MRS ITETE,	RAMSA	MOHAMAD A	06/08/94	TRAINING
250000	09/04/89	MR BARNABAS,	AUDAX	O.D.FELIX	30/07/94	SUPPLIES
680001	02/08/90	MS MAHIGA,	AGNES	D.P.DAMSON	30/07/94	TRAINING

TIME: 03:44:54

PEL - PERSONNEL RECORDS SYSTEM LEAVE REPORT

Page No. 1 DATE : October 28, 93

500000	MR CHANG'A,	LUKAS	L.H.C	CHANG"A	
	LEAVE TYPE	COMMENCING I	ATE	END DATE	
	ANNUAL/PAID LEAVE	07/06/91		24/08/91	
	FARE/PAID LEAVE	12/06/92		30/08/92	
150000	MR MUKOMA,	CHRISTOPHER	D.T.1	WAKATOBE	
	LEAVE TYPE	COMMENCING 1	DATE	END DATE	
	PAID LEAVE	30/12/90		05/02/91	
	FARE PAID LEAVE	08/08/92		12/09/92	
	STUDY LEAVE	27/10/93		02/12/94	
600007	MISS MAMIRO,	MARTHA	THOM	AS D.R	
	LEAVE TYPE	COMMENCING	DATE	END DATE	
	UNPAID LEAVE	03/07/89		25/07/89	
	PAID LEAVE	30/07/90		05/09/90	
2345	MRS ITETE,	RAMSA	MOHA	MAD A	
	LEAVE TYPE	COMMENCING	DATE	END DATE	
	PAID LEAVE	21/03/89		04/05/89	
2367	MS ABDU,	JENIFFER	AHMA	ND A.M	
	LEAVE TYPE	COMMENCING	DATE	END DATE	
	STUDY LEAVE	01/11/90		05/03/94	

TIME: 04:33:46

PEL	-	PERSONNEL	RECORDS	SYSTEM
		POSTS	REPORTS	5

Page No. 1 October 28, 93

CODE	DEPT_CODE	B DESIGNATION TITLE	TOTAL POSTS	FILLED	DEPARTMENT	VACANCY
FICATO7	A0000	SALARIES ACCOUNTANT	1	1	FINANCE	0
GMMRR01	00000	MESSENGER_GM'S OFFICE	2	1	GENERAL MANAGER	1
FICALO3	0000A	ACCOUNTS CLERE_ACCOUNTING	5	3	FINANCE	2
SUMS006	0000A	STORE'S OFFICER_MAIN STORE	2	1	FINANCE	1
SUPL005	0000B	PURCHASING OFFICER_LOCAL	2	1	SUPPLIES	1

OMPLE EXISTENSI

TOTAL	12	7	5

#### APPENDIX D

SAMPLE PROGRAMS

```
* The purpose of this program is to welcome the user to the PEL-*
* Personnel Records System the program is calling the password *
* module as well.
* Program by E. B. Ngaiza - 1993
CLEAR
CLOSE ALL
SET BELL OFF
*SET ESCAPE OFF
SET SCOREBOARD OFF
SET CONFIRM ON
SET SAFETY OFF
SET TALK OFF
SET STATUS OFF
SET CENTURY ON
SET DATE BRITISH
DO WHILE .T.
 CLEAR
STORE ' TO CHOICE
@ 0,3 to 24,59 double
@ 3,16 say 'WELCOME TO THE PERSONNEL SYSTEM'
@ 5,29 say ' OF '
@ 7,19 say 'PAMBA ENGINEERING LIMITED'
 @ 10,20 say 'THE TIME AND DATE ARE:'
@ 11,11 to 20,51
@ 13,23 say 'TIME IS:'
 @ 13,32 say TIME()
 @ 14,23 say 'DATE is:'
 @ 14,32 say DATE()
 @ 17,23 say 'to CONTINUE press 1'
@ 18,23 say 'to EXIT press 0'
@ 19,23 say 'ENTER YOUR CHOICE: '
 @ 19,42 GET CHOICE COLOR R
 READ
  @ 21,23 to 23,47 double
 @ 22,28 say '**** THANKS ****'
*WAIT ' TO CHOICE
?
  DO CASE
  CASE CHOICE = 0 '
      EXIT
    CASE CHOICE = 1'
      DO PASSWORD.PRG
  ENDCASE
ENDDO
set century off
CLEAR
RETURN
```

\*main.prg\_displays the main menu \* \*This program calls all other programs of the system \* \*Program by E. Ngaiza 1993 \* SET TALK OFF SET SCOREBOARD OFF \*set status off CLEAR @ 0,2 to 20,76 double @ 2,14 TO 4,70 double @ 3,16 SAY "PAMBA ENGINEERING LIMITED - PERSONNEL RECORDS SYSTEM" DEFINE MENU MAIN DEFINE PAD Update OF Main PROMPT "Update Records" at 6,4 DEFINE PAD Print OF Main PROMPT "Print Records"at 6,26 DEFINE PAD Codes OF Main PROMPT " Codes Listing " at 6,48 DEFINE PAD Exit OF Main PROMPT "Exit" at 6,68 \*DEFINE PAD Exit OF Main PROMPT "Exit" at 3,74 \* To activate Pop-ups for each defined pad \*ON PAD View OF Main ACTIVATE POPUP ViewPU ON PAD Update OF Main ACTIVATE POPUP UpdatePU ON PAD Print OF Main ACTIVATE POPUP PrintPU ON PAD Codes OF Main ACTIVATE POPUP CodesPU ON PAD Exit OF Main ACTIVATE POPUP ExitPU \* To define pop - up menu ViewPU and three pop-up menu bars \*DEFINE POPUP ViewPU FROM 4,4 TO 9,21 MESSAGE "File Options" \*DEFINE BAR 1 OF ViewPU PROMPT "View Files" \*DEFINE BAR 2 OF ViewPU PROMPT "View Structure" \*DEFINE BAR 3 OF ViewPU PROMPT "List First Field" \* To define pop-up menu Update and four pop-up menu bars DEFINE POPUP UpdatePU FROM 7,4 TO 13,26 MESSAGE "Update - Press; first letter or RETURN Key" DEFINE BAR 1 OF UpdatePU PROMPT "Create a New Record" DEFINE BAR 2 OF UpdatePU PROMPT "Edit current Record" \*DEFINE BAR 3 OF UpdatePU PROMPT "Insert New Record" DEFINE BAR 3 OF UpdatePU PROMPT "Delete Marked RecordS" \* To define pop-up menu print DEFINE POPUP PrintPU FROM 7,26 TO 13,47 MESSAGE "Print Reports-; Press 1st letter or RETURN Key" DEFINE BAR 1 OF PrintPU PROMPT "Bio-data Report" DEFINE BAR 2 OF PrintPU PROMPT "Confirm Report" DEFINE BAR 3 OF PrintPU PROMPT "Leave Report" DEFINE BAR 4 OF PrintPU PROMPT "Posts Report" \* To define pop-up menu Codes DEFINE POPUP CodesPU FROM 7,48 TO 13,63 MESSAGE "List of Codes -; Press 1st letter or RUTURN Key" DEFINE BAR 1 OF CodesPU PROMPT "Departments "

DEFINE BAR 2 OF CodesPU PROMPT "Sections " DEFINE BAR 3 OF CodesPU PROMPT "Employment" DEFINE BAR 4 OF CodesPU PROMPT "Designation " DEFINE BAR 5 OF CodesPU PROMPT "Marital DEFINE BAR 6 OF CodesPU PROMPT "Housing " \*To define pop-up menu Exit and a pop-up menu bar DEFINE POPUP ExitPU FROM 7,68 TO 12,74 MESSAGE"Exit This Program" DEFINE BAR 1 OF ExitPU PROMPT "Exit" \* T execute procedure corresponding to each pop\_up menu bar DO WHILE .T. CLEAR @ 0,2 to 20,76 double @ 2,14 TO 4,70 double @ 3,16 SAY "PAMBA ENGINEERING LIMITED - PERSONNEL RECORDS SYSTEM" \*ON SELECTION POPUP ViewPU DO ViewProc ON SELECTION POPUP UpdatePU DO UpdateProc ON SELECTION POPUP PrintPU DO PrintProc \* ON SELECTION POPUP CodesPU DO CodeslistProc ON SELECTION POPUP EXITPU DO ExitProc ACTIVATE MENU MAIN ENDDO \*Procedure corresponding to pop-up ViewPU and each bar \*PROCEDURE ViewProc \*DO CASE \* CASE BAR()=1 \* DEFINE POPUP P1 FROM 9,20 TO 18,50 PROMPT FILES LIKE \*. DBF ACTIVATE POPUP P1 \* CASE BAR()=2 \* DEFINE POPUP P1 FROM 9,20 TO 18,50 PROMPT STRUCTURE \*ACTIVATE POPUP P1 \*CASE BAR()=3 \* DEFINE POPUP P1 FROM 9,20 TO 18,50 PROMPT FIELD NAME \* ACTIVATE POPUP P1 \*ENDCASE \*RELEASE POPUP P1 \*RETURN \*Procedure corresponding to pop-up UpdatePU and each bar PROCEDURE UpdateProc DO CASE CASE BAR()=1 DO ADD CLEAR @ 0,2 to 20,76 double @ 2,14 TO 4,70 double @ 3,16 SAY "PAMBA ENGINEERING LIMITED - PERSONNEL RECORDS SYSTEM" CASE BAR()=2 DO EDITREC CLEAR @ 0,2 to 20,76 double @ 2,14 TO 4,70 double

@ 3,16 SAY "PAMBA ENGINEERING LIMITED - PERSONNEL RECORDS SYSTEM"

\* CASE BAR()=3 \* INSERT BEFORE CASE BAR()=3 DO DELET ENDCASE DEACTIVATE MENU RETURN

PROCEDURE PrintProc DO CASE CASE BAR()=1 do prit1 CASE BAR()=2 do Prit2 CASE BAR()=3 do Prit3 CASE BAR()=4 do Prit4 CASE BAR()=5 do Prit5 ENDCASE CLEAR @ 0,2 to 20,76 double @ 2,14 TO 4,70 double

@ 3,16 SAY "PAMBA ENGINEERING LIMITED - PERSONNEL RECORDS SYSTEM"

deactivate menu return PROCEDURE ExitProc CLOSE DATABASE CANCEL clear RETURN \* Following is the module which defines popup menu and\* \* selection list for Add menu using menu bars \* \* \* list for Add menu using menu bars. \* Program by E. B. Ngaiza - 1993 \* SET TALK OFF SET SCOREBOARD OFF \*SET STATUS OFF \*CLEAR \*@ 2,34 TO 4,70 DOUBLE \*@ 4,36 SAY "PEL - PERSONNEL RECORDS SYSTEM" DEFINE POPUP ADDREC FROM 8,20 TO 19,70 MESSAGE " Press number or; or RETURN Key" DEFINE BAR 1 OF ADDREC PROMPT " CREATE RECORD MENU" SKIP DEFINE BAR 2 OF ADDREC PROMPT " 1 Create an employee record " DEFINE BAR 3 OF ADDREC PROMPT " 2 Create a Department record" DEFINE BAR 4 OF ADDREC PROMPT " 3 Create a Section record" DEFINE BAR 5 OF ADDREC PROMPT " 4 Create a Designation record" DEFINE BAR 6 OF ADDREC PROMPT " 5 Create a Family record" DEFINE BAR 7 OF ADDREC PROMPT " 6 Create an Education record" DEFINE BAR 8 OF ADDREC PROMPT " 7 Create an Establishment record" DEFINE BAR 9 OF ADDREC PROMPT " 8 Create a Leave record" DEFINE BAR 10 OF ADDREC PROMPT "9 Exit Program" \*Following is the DO WHILE loop to clear, call selection \*procedure and Exit of active popup DO WHILE BAR() <> 10 CLEAR ON SELECTION POPUP ADDREC DO CHOICE ACTIVATE POPUP ADDREC ENDDO \*Procedure for each menu PROCEDURE CHOICE \* CLEAR DO CASE CASE BAR()=2 DO ADD1 CASE BAR()=3 DO ADD2 CASE BAR()=4 DO ADD3 CASE BAR()=5 DO ADD4 CASE BAR()=6 DO ADD5 CASE BAR()=7 DO ADD6 CASE BAR()=8

DO ADD7 CASE BAR()=9 DO ADD8 CASE BAR()=10 CLOSE ALL SET COLOR ON SET COLOR TO \* RELEASE ALL return to master CANCEL ENDCASE DEACTIVATE MENU RETURN \* This procedure is calling other modules for editing records in \* \* in different System database. The procedure starts by defining \* \* \* popup menus selection list using menu bars. \* Program by E. B. Ngaiza - 1993 \* SET TALK OFF SET SCOREBOARD OFF SET STATUS OFF CLEAR DEFINE POPUP EDITREC FROM 8,20 TO 19,70 MESSAGE "Press number or; RETURN Key" "EDIT RECORD MENU" SKIP DEFINE BAR 1 OF EDITREC PROMPT DEFINE BAR 2 OF EDITREC PROMPT "1 Edit Employee's Record" DEFINE BAR 3 OF EDITREC PROMPT "2 Edit Department Record" "3 Edit Sections Record" DEFINE BAR 4 OF EDITREC PROMPT "4 Edit Family Record" DEFINE BAR 5 OF EDITREC PROMPT DEFINE BAR 6 OF EDITREC PROMPT "5 Edit Education Record" DEFINE BAR 7 OF EDITREC PROMPT "6 Edit Leave Record" DEFINE BAR 8 OF EDITREC PROMPT "7 Exit Program" \* Following is the Do WHILE loop to clear, call selection \* procedure and Exit of activate popup DO WHILE BAR() <> 8 CLEAR ON SELECTION POPUP EDITREC DO CHOICE ACTIVATE POPUP EDITREC ENDDO DO MAIN \*Procedure for each menu selection PROCEDURE CHOICE CLEAR DO CASE CASE BAR()=2 DO EDITREC1 CASE BAR()=3 DO EDITREC2

CASE BAR()=4 DO EDITREC3 CASE BAR()=5 DO EDITREC4 CASE BAR()=6 DO EDITREC5 CASE BAR()=7 DO EDITREC6 CASE BAR()=8 CLOSE ALL SET TALK OFF SET COLOR ON SET COLOR TO \*RELEASE ALL return to master CANCEL ENDCASE Deactivate menu RETURN \* Following is the module which defines popup menu and \* \* Selection list for Delete menu using menu bars \* \* \* This Program is called by the main \* It is the Program which is calling delete/pack modules \* \* \* Program by E. B. Ngaiza - 1993 SET TALK OFF SET SCOREBOARD OFF SET STATUS OFF CLEAR DEFINE POPUP ADDREC FROM 8,20 TO 19,73 MESSAGE " Press number or, RETURN Key" DEFINE BAR 1 OF ADDREC PROMPT " DELETE RECORD MENU" SKIP DEFINE BAR 2 OF ADDREC PROMPT " 1 Delete an employee record " DEFINE BAR 3 OF ADDREC PROMPT " 2 Delete a Department record" DEFINE BAR 4 OF ADDREC PROMPT " 3 Delete a Section record" DEFINE BAR 5 OF ADDREC PROMPT " 4 Delete a Designation record" DEFINE BAR 6 OF ADDREC PROMPT " 5 Delete a Family record" DEFINE BAR 7 OF ADDREC PROMPT " 6 Delete an Education record" DEFINE BAR 8 OF ADDREC PROMPT " 7 Delete an Establishment record" DEFINE BAR 9 OF ADDREC PROMPT " 8 Exit program" \*DEFINE BAR 10 OF DELET PROMPT " 9 Exit Program" \*Following is the DO WHILE loop to clear, call selection procedure \*and Exit of active popup DO WHILE BAR() <> 9 CLEAR ON SELECTION POPUP ADDREC DO CHOICE ACTIVATE POPUP ADDREC ENDDO

\*Procedure for each menu

PROCEDURE CHOICE CLEAR DO CASE CASE BAR()=2 DO DELET1 CASE BAR()=3 DO DELET2 CASE BAR()=4 DO DELET3 CASE BAR()=5 DO DELET4 CASE BAR()=6 DO DELET5 CASE BAR()=7 DO DELET6 CASE BAR()=8 DO DELET7 CASE BAR()=9 CLOSE ALL \*SET TALK OFF SET COLOR ON SET COLOR TO \*RELEASE ALL return to master CANCEL ENDCASE deactivate menu RETURN

CLEAR SET TALK OFF SET DEVICE TO SCREEN SET ESCAPE OFF SET STATUS OFF SET CONFIRM ON SET SCOREBOARD OFF set color to wb, w/br MP NO=0 MPASSPOR\_N=SPACE(9) MSURNAME=SPACE(15) mf\_name=space(15) ms\_name=space(15) msex=space(1) mbirth\_dat=date() mbirth\_pla=space(20)

```
mnationali=space(10)
mhome_addr=space(44)
mhome_dist=space(10)
mmarst cod=space(1)
mserv_term=space(1)
mconfr dat=date()
mcon_ex_da=date()
meduc_qual=space(40)
mdept_no=space(5)
mbasic_sal=0
mincrme_da=date()
mhouse_cod=space(1)
mhouse_no=space(11)
mwor_pem_d=date()
mexp_date=date()
clear
select a
use person index persox
select b
use p_master index p_master
go top
select a
set relation to p_no into p_master
go top
Select a
store "y" to another
DO WHILE ANOTHER $ "Yy"
  select a
  set index to persox
  reindex
 append blank
 STORE "Y" TO NEXT
DO WHILE NEXT $ "Yy"
  CLEAR
    do load fld
    * This procedure checks for duplicates and display
                                                       the
   * screen for personnel data entry
   do blk3
    do replace
       clear
     @ 7,21 TO 17,73 DOUBLE
    @ 9,23 SAY "DO YOU WANT TO EDIT YOUR DATA (Y/N)?:"
       @ 9,61 get next picture "y"
       READ
 ENDDO
  clear
   @ 7,21 TO 11,66 DOUBLE
   @ 9,23 SAY "DO YOU WANT TO CREATE ANOTHER RECORD(Y/N)?:"
   @ 9,65 GET ANOTHER PICTURE "Y"
   READ
ENDDO
select b
```

set index to p\_master reindex do mastup clear append blank CLOSE DATABASE DO ADD RETURN \* This is the procedure to update the master. The master is being \* updated by Person.dbf procedure mastup append blank replace p\_no with a->p\_no replace passpor\_no with a->passpor\_no replace surname with a->surname replace f\_name with a->f\_name replace s\_name with a->s\_name replace sex with a->sex replace birth\_date with a->birth\_date replace birth\_plac with a->birth\_plac replace nationalit with a->nationalit replace home\_addr with a->home\_addr replace home\_distr with a->home\_distr replace marst\_code with a->marst\_code replace serv\_terms with a->serv\_terms replace confr\_date with a->confr\_date replace con\_ex\_dat with a->con\_ex\_dat replace educ\_qual with a->educ\_qual replace dept\_no with a->dept\_no replace basic\_sal with a->basic\_sal replace incrme\_dat with a->incrme\_dat replace house\_code with a->house\_code replace house\_no with a->house\_no replace wor\_pem\_da with a->wor\_pem\_da replace exp\_date with a->exp\_date return \* This is the procedure to load fields from Person.dbf \* to memory Procedure load\_fld mp\_no=p\_no mpasspor\_n=passpor\_no msurname=surname mf\_name=f\_name ms\_name=s\_name msex=sex mbirth\_dat=birth\_date mbirth pla=birth plac mnationali=nationalit mhome\_addr=home\_addr mhome\_dist=home\_distr

D10

mmarst\_cod=marst\_code
mserv\_term=serv\_terms
mconfr\_dat=confr\_date
mcon\_ex\_da=con\_ex\_dat
meduc\_qual=educ\_qual
mdept\_no=dept\_no
mbasic\_sal=basic\_sal
mincrme\_da=incrme\_dat
mhouse\_cod=house\_code
mhouse\_no=house\_no
mwor\_pem\_d=wor\_pem\_da
mexp\_date=exp\_date
return

\* This is the procedure to replace fields from memory to \* the database

procedure replace

replace p\_no with mp\_no replace passpor\_no with mpasspor\_no replace surname with msurname replace f\_name with mf\_name replace s\_name with ms\_name replace sex with msex replace birth\_date with mbirth\_date replace birth\_plac with mbirth\_plac replace nationalit with mnationalit replace home\_addr with mhome\_addr replace home\_distr with mhome\_dist replace marst\_code with mmarst\_cod replace serv\_terms with mserv\_term replace confr\_date with mconfr\_date replace con\_ex\_dat with mcon\_ex\_da replace educ\_qual with meduc\_qual replace dept\_no with mdept\_no replace basic\_sal with mbasic\_sal replace incrme\_dat with mincrme\_dat replace house\_code with mhouse\_cod replace house\_no with mhouse\_no replace wor\_pem\_da with mwor\_pem\_d replace exp\_date with mexp\_date return

\* This program namely Add4.prg is meant for creating data into \* \* the designation file and editing it while a reletion is \* \* set into the employee master file. It checks for duplication \* \* before can create a new record. \* Program by E.B.Ngaiza - 1993 CLEAR SET TALK OFF \*SET DEVICE TO SCREEN SET ESCAPE ON SET STATUS OFF \*SET CONFIRM ON SET SCOREBOARD OFF SET COLOR TO WB, W/BR MDESIG\_NO=SPACE(7) Mp\_no=0 MDESIG\_NAM=SPACE(29) MDEPT\_NO=SPACE(5) MSCALE COD=0 MDEPT NAME=SPACE(20) MSECT\_NO=SPACE(4) MSECT\_NAME=SPACE(20) MENG\_DATE={ / / } MRETIRE\_DA={ / / } MPROMOT\_DA={ / / }
MLEFT\_DATE={ / / } select a select a use designti && index designx SELECT b use p\_master index p\_master GO TOP SELECT a set relation to p\_no into P\_MASTER \*Go top SELECT a store "y" to another DO WHILE ANOTHER \$ "Yy" \* APPEND BLANK STORE "Y" TO NEXT DO WHILE NEXT \$ "Yy" CLEAR \* This procedure checks for duplicates and displays fields DO DESADD do DESIUP clear SELECT b SEEK MP\_NO IF FOUND()

```
8.8,
       ELSE
             append blank
             DO MASTUP
       ENDIF
       SELECT a
       @ 7,21 TO 11,64 DOUBLE
       @ 9,23 SAY "Do you want to edit your data (Y/N)?:"
       @ 9,60 get next picture "y"
       read
  ENDDO
  clear
  @ 7,21 TO 11,66 DOUBLE
  @ 9,23 SAY "Do you want to create another record(Y/N)?"
  @ 9,64 get another picture "Y"
  READ
ENDDO
CLEAR
Mp_no=0
close database
RETURN
* This procedure updates the master
PROCEDURE MASTUP
 * APPEND BLANK
  REPLACE DESIG_NO WITH a->DESIG_NO
  REPLACE P_NO WITH a->P_NO
  REPLACE DESIG_NAME WITH a->DESIG_NAME
  REPLACE DEPT_NO WITH a->DEPT_NO
  REPLACE SCALE_CODE WITH a->SCALE_CODE
  REPLACE DEPT_NAME WITH a->DEPT NAME
  REPLACE SECT_NO WITH a->SECT_NO
  REPLACE SECT_NAME WITH a->SECT NAME
  REPLACE ENG_DATE WITH a->ENG_DATE
  REPLACE RETIRE_DAT WITH a->RETIRE_DAT
  REPLACE PROMOT_DAT WITH a->PROMOT_DAT
  REPLACE LEFT_DATE WITH a->LEFT_DATE
RETURN
* This procedure is updating designti.dbf by memory fields
PROCEDURE DESIUP
 APPEND BLANK
 REPLACE DESIG_NO WITH M-> MDESIG_NO
 REPLACE P NO WITH M-> MP NO
 REPLACE DESIG_NAME WITH MDESIG_NAM
 REPLACE DEPT_NO WITH MDEPT_NO
 REPLACE SCALE_CODE WITH MSCALE_COD
 REPLACE DEPT_NAME WITH MDEPT_NAME
 REPLACE SECT_NO WITH MSECT_NO
 REPLACE SECT_NAME WITH MSECT_NAME
 REPLACE ENG_DATE WITH MENG_DATE
 REPLACE RETIRE_DAT WITH MRETIRE_DA
 REPLACE PROMOT DAT WITH MPROMOT DA
 REPLACE LEFT_DATE WITH MLEFT_DATE
```

#### RETURN

\* Following is the module to edit a Personnel record, and \* updating the master. \* \* \* It checks for existance of a record before it can edit it. \* \* program by E. B. Ngaiza - 1993 \* procedure editrec1 CLEAR SET TALK OFF SET DEVICE TO SCREEN SET ESCAPE ON SET STATUS OFF SET CONFIRM OFF SET SCOREBOARD OFF mP NO = 0MPASSPOR N=SPACE(9) mSURNAME=SPACE(15) MF\_name=SPACE(15) ms name=SPACE(15) msex=SPACE(1) mbirth\_dat=date() mbirth\_pla=SPACE(20) mnationali=SPACE(22) mhome\_addr=SPACE(44) mhome\_distr=SPACE(10) mmarst cod=SPACE(1) mserv\_term=SPACE(1) mconfr\_dat=date() mcon ex da=date() meduc\_gual=SPACE(40) mdept\_no=SPACE(5) mbasic sal=0 mincrme da=date() mhouse\_cod=SPACE(1) mhouse\_no=SPACE(11) mwor\_pem\_d=date() mexp\_date=date() do main RETURN PROCEDURE LOAD\_FLD MP NO = P NOMPASSPOR\_N=PASSPOR\_NO mSURNAME=SURNAME MF\_name=F\_NAME ms\_name=S\_NAME mbirth\_dat=BIRTH\_DATE mbirth\_pla=BIRTH\_PLAC mnationali=NATIONALIT mhome addr=HOME\_ADDR mhome\_distr=HOME\_DISTR

```
mmarst_cod=MARST_CODE
 mserv_term=SERV_TERMS
 mconfr_dat=CONFR_DATE
 mcon_ex_da=CON_EX_DAT
 meduc_qual=EDUC_QUAL
 mdept_no=DEPT_NO
 mbasic_sal=BASIC_SAL
 mincrme_da=INCRME_DAT
 mhouse_cod=HOUSE_CODE
 mhouse_no=HOUSE_NO
 mwor_pem_d=WOR_PEM_DA
 mexp_date=EXP_DATE
return
procedure main
CLEAR
SELECT a
USE PERSON INDEX PERSOX
go top
SELECT b
USE P_MASTER INDEX P_MASTER
SELECT a
SET RELATION TO P_NO INTO P_MASTER
select a
STORE "y" TO ANOTHER
DO WHILE ANOTHER $ "Yy"
    @ 7,20 TO 11,65 DOUBLE
   @ 9,23 say " "
  @ 9,23 SAY "Enter Personnel number to Edit:"
    @ 9,55 GET mP_NO PICTURE "999999"
   READ
   seek mp_no
   mpno=mp_no
   clear
   IF FOUND()
    DO LOAD_FLD
      * This procedure displays fields for editing
      DO C:BLK
      * This procedure is replacing database fields by memory
      * initialized fields
      REPLACE P_NO WITH MP_NO
      replace passpor_no with mpasspor_n
      replace surname with msurname
      replace f_name with mf_name
      replace s_name with ms_name
      replace sex with msex
       replace birth_date with mbirth_date
      replace birth_plac with mbirth_plac
      replace nationalit with mnationali
      replace home_addr with mhome_addr
       replace home_distr with mhome_dist
      replace marst_code with mmarst_cod
       replace serv_terms with mserv_term
```

```
D15
```

```
replace confr_date with mconfr_dat
     replace con_ex_dat with mcon_ex_da
     replace educ_qual with meduc_qual
     replace dept_no with mdept_no
     replace basic_sal with mbasic_sal
     replace incrme_dat with mincrme_da
     replace house_code with mhouse_cod
     replace house_no with mhouse_no
     replace wor_pem_da with mwor_pem_d
     replace exp_date with mexp_date
     select b
     seek mpno
     if found()
         *? wait "record exists press any key to continue ...
         REPLACE P_NO WITH a->P_NO
         do mastup
     else
        append blank
        do mastup
    endif
    clear
 ELSE
        @ 11,23 say "the record does not exist"
         wait space(15) + "Press any key to Revise or quit"
 ENDIF
 @ 7,21 TO 11,78 DOUBLE
 @ 9,23 say "TYPE P_NO TO EDIT ANOTHER(Y/N):" GET ANOTHER PICTURE
  read
  CLEAR
   store 0 to mp_no
   ENDDO
   close database
DO EDITREC
return
```

```
procedure mastup
   * REPLACE P_NO WITH a->P_NO
   replace passpor_no with a->passpor_no
   replace surname with a->surname
   replace f_name with a->f_name
   replace s_name with a->s_name
   replace sex with a->sex
   replace birth_date with a->birth_date
   replace birth_plac with a->birth_plac
   replace nationalit with a->nationalit
   replace home_addr with a->home_addr
   replace marst_code with a->serv_terms
```

replace confr_date with a->confr_date replace con_ex_dat with a->con_ex_dat replace educ_qual with a->educ_qual replace dept_no with a->dept_no replace basic_sal with a->basic_sal replace incrme_dat with a->incrme_dat replace house_code with a->house_code replace house_no with a->house_no replace wor_pem_da with a->wor_pem_da	
replace exp_date with a->exp_date	
return	
the second se	
*****	
* This program deletes an employee record and copy it into *	
* mpito.dbf for archiving purposes before can pack *	
* program by E. B. Ngaiza - 1993 ***********************************	
ችችችችችችችችችችችላላላላላላላላላላላላላላላላላላላላላላላላላላ	
CLEAR	
SET TALK OFF	
CLOSE DATABASES	
SET STATUS OFF	
SET SCOREBOARD OFF	
set status off	
mp_no=0	
mpasspor_n=space(9)	
msurname=space(15)	
mf_name=space(15) ms_name=space(15)	
msex=space(1)	
mbirth_dat=date()	
mbirth_pla=space(20)	
mnationali=space(10)	
mhome_addr=space(44)	
MHOME_DIST=SPACE(10)	
mmarst_cod=space(1)	
mserv_term=space(1)	
<pre>mconfr_dat=date() mcon_ex_da=date()</pre>	
meduc_qual=space(40)	
mdept_no=space(5)	
mbasic_sal=0	
mincrme_da=date()	
mhouse_cod=space(1)	
mhouse_no=space(11)	
mwor_pem_d=date()	
mexp_date=date()	
*procedure main	
select a USE PERSON INDEX PERSOX	
select b	
use p_master index p_master	
*select c	
*use mpito	

```
go top
select a
set relation to p_no into p_master
STORE "Y" TO ANOTHER
store "y" to mch
STORE "N" TO DEL
select a
DO WHILE UPPER(ANOTHER) = "Y"
  set index to persox
  reindex
   CLEAR
   @ 9,9 TO 13,56 DOUBLE
   @ 10,11 SAY "A PERSONNEL RECORD IS TO BE DELETED"
   @ 12,11 SAY "TYPE IN A PERSONNEL RECORD NUMBER:"
   @ 12,45 get mp_no picture "999999"
   * MESSAGE "Press ctl-End to Continue"
   read
   SEEK mP_NO
   mpno=mp_no
   CLEAR
   IF FOUND()
      do load_fld
         This procedure displays fields in order to confirm
       *
       * whether the record is the one to be deleted
       do blk1
       CLEAR
    ELSE
      ? " PERSONNEL NUMBER NOT FOUND - TRY AGAIN"
       WAIT
       CLEAR
       store 0 to mp_no
    ENDIF
    @ 9,9 to 13,66 double
      11,11 say " IS THE
                                                  THE ONE TO
                                                                 BE;
                           DISPLAYED RECORD
    0
      DELETED?(Y/N): "get del
    read
    IF UPPER(DEL)="Y"
          delete
          if deleted()
             ? "WAIT ... Current record is deleted"
              select b
              SEEK MPNO
              delete
           endif
           count for deleted()
           copy to mpito for deleted()
           set deleted on
           ? "are you sure you want to remove all deleted;
         ?? records? y or n"
           wait to mch
           if upper(mch)="y"
? "This will
                   "This will take a while..please wait"
```

GO TOP select a pack \*go top select b set index to p\_master reindex seek mpno if found() ? "the record exists in master ... " wait delete pack endif set escape on endif ENDIF CLEAR @ 15,10 SAY " " ACCEPT "DO YOU WANT TO DELETE ANOTHER? (Y/N): " TO ANOTHER ENDDO PACK CLOSE DATABASE CLEAR store 0 to mp\_no RETURN \* This procedure loads memory initialized variables \* to the database procedure load\_fld mp\_no=p\_no mpaspor\_n=passpor\_no msurname=surname mf\_name=f\_name ms\_name=s\_name msex=sex mbirth\_dat=birth\_date mbirth\_pla=birth\_plac mnationali=nationalit mhome\_addr=home\_addr mhome\_dist=home\_distr mmarst\_cod=marst\_code mserv\_term=serv\_terms mconfr\_dat=confr\_date mcon\_ex\_da=con\_ex\_dat meduc\_qual=educ\_qual mdept\_no=dept\_no mbasic\_sal=basic\_sal mincrme\_DA=INCRME\_DAT MHOUSE\_cod=house\_code mhouse\_no=house\_no mwor\_pem\_d=wor\_pem\_da mexp\_date=exp\_date

return

APPENDIX E

# PERSONNEL RECORD SYSTEM

### USER GUIDE MANUAL

### USER GUIDE MANUAL

- I. HOW TO START UP THE SYSTEM
- A. Switch on the computer and go to dBASEIV database management option (This will be selected from the main menu which shows different applications on the machine e.g. GWBASIC, dBASEIII PLUS, LOTUS).
- B. Press F10 followed by EXIT to go to "dot prompt"
  - \* If you are running the system from the floppy disk (A, or
     B), then at the "dot prompt" type:-

"SET DEFAULT TO A:" OR " SET DEFAULT TO B: this will depend on the default diskette drive.

- \* Press the "RETURN" key and dot prompt appears.
- \* At the dot prompt type "DO LOGIN". This will prompt the user to the first screen of PEL\_PER system.

This option of the diskette will not be used for this system, as the system is occupying two diskettes.

Therefore the system will be installed on the hard disk.

Now continue from "B" above:-

At the dot prompt type "SET DIRECTORY TO C:\dBASE\PEL-PER and press "RETURN". PEL\_PER is the directory which is holding the system (Personnel Records System). Next, will be a dot prompt. C. At the dot prompt press "F2" (to go to the control centre).

D. At the control centre, move the cursor by using arrows, and place the cursor to the "applications". Select the only application "LOGIN".

You will be prompted to a message ask you whether you really want to run this program. Press "Y" (for yes) to confirm your

El

choice. You will now be prompted to the first screen that welcomes you to this system.

#### II. HOW TO USE MENUS

- A. Now you are on the first menu of the system. Press "1" as your "CHOICE" to proceed, or "0" as your " CHOICE" to quit. If your choice is "1", you will then be prompted to the second screen that requires you to input your "password".
- B. Type in your correct password. You will now be prompted to the third screen " THE MAIN MENU".
- C. Move the cursor to hilight any of the four options ( update, reports, codes listing and exit) offered by the system.

D. On the highlighted option, press the "number" or "RETURN" key to firm your choice. The user should make sure that the choice made is within the range of choices.

- Note:- For every option you choose there is always a message displayed at the bottom. Read the message carefully before you can attempt any action.
- E. In order to leave the current operation, the user is supposed to choose the number against "Exit" option(that is press the corresponding number of "Exit" option.
- F. In order to quit the system, the user should select "Exit" option of the main menu.

To guit dBASEIV, press "F10" at the "control centre", and

E2

### III DATA ENTRY

When the main menu choice is "Update", and if the option is "Create Records", the user is supposed to enter data, as per the data entry screen. For every data element to be keyed in, there is a specific range and and type of characters to be keyed in. The message will always be displayed when the user attempts to input an invalid characters. Therefore, the user should respond to such message as "INVALID FIELD TYPE", by pressing space bar and resuming data entry for such a field, by inputting correct data.

#### IV. DON'TS

- (i) Do not Press "RETURN" key continuously when you are running any of the system operations. This can end up prompting the user back to the previous screen before the intended operation could be performed. Press "RETURN" key only once when required by the system prompt to do so. However, if such situation occurs, the user should resume the operation from the previous screen.
- (ii) Do not ignore system instructions while running any system option, else the required operation will not be performed.
- (iii) Do not perform any operation outside the system (i.e. on the dot prompt), else the performed operation will not make changes to other databases of the system. For example if create, or edit a record, the master file will not be updated. If delete and pack a record/records, the master file will not be updated, and the archive file

E3

from the previous screen.

- (ii) Do not ignore system instructions while running any system option, else the required operation will not be performed.
- (iii) Do not perform any operation outside the system (i.e. on the dot prompt), else the performed operation will not make changes to other databases of the system. For example if create, or edit a record, the master file will not be updated. If delete and pack a record/records, the master file will not be updated, and the archive file will not be updated.
  - (iv) Do not keep backup diskettes outside the storage box neither should touch the exposed surface. Never attempt to bend the diskette.
  - (v) Do not press "escape" key while running the system, as this will interrupt the over all procedure and require one restart up the system.
  - (vi) Never open computer room windows neither should the computer kept uncovered while not in use. Also do not put on the computer if not in use.
  - (vii) Never take tea, coffee etc. Do not smoke while in the computer room
  - (viii) When deleting the record probably realise that the record was not the one you want to delete. "NEVER" conform deletion by typing in "Y" to the message "are you sure you want to remove all deleted records?
  - V. LIKELY PROBLEMS AND THEIR POSSIBLE SOLUTIONS:-
  - (i) When the user fails to access the system after inputting

#### "password".

#### Solution

Carefully input your correct "password" and press "RETURN"

(ii) When the cursor get stack at a particular field while the user is still inputting data.

# Solution

Press the "SPACE BAR" and input the correct data type. The cursor can not move to the next field while the current field is holding invalid data type.

# VI. AD-HOC QUERIES"

The user may be required to submit reports that are not in the report option of the system. For that matter, the user can do the following:-

(i) Press "F10" when at the control centre. Choose "Exit to dot prompt" at "Exit" option. From there you can now process your report.

For example, if the user is required to prepare "age" report, should do the following:-

- At the dot prompt, type "USE PERSON" and press"RETURN" key. Type ; list for p\_no, surname, fname, lname, date()-{birth\_dat}. If required to prepare only for e.g. Training department then add, for dept\_no= "0000E"

- When required to prepare report for Employees who had left

At the dot prompt type " USE P\_MASTER" and press "RETURN" key. Type list for p\_no, surname, fname, lname, dept\_name, left date for left\_date <>{ / / }

When required to prepare report for employees who are not margied. At the dot prompt type "USE PERSON" and press "RETURN" key. Type list for p\_no, surname, fname, lname, for marst\_code="s"

UNIVERSITY OF WARROW

# BIBLIOGRAPHY

- 1. Korth, H.F, Database System Concepts.
- 2. Stultz, Illustrated dBASEIV version 1.1
- 3. John E. Bingham and Garth W.P. Davies, A hand book of systems Analysis
- 4. John Dearden, Computers in Business Management