AN EVALUATION OF THE FACTORS INFLUENCING ACCESS TO CREDIT FROM MICRO-FINANCE INSTITUTIONS: A CASE OF KINANGO DISTRICT KENYA

BY MICHAEL CHIDZAO NYANJE





A RESEARCH PROJECT REPORT SUBMITTED IN PARTIAL FULFILLMENT FOR THE REQUIREMENTS OF THE AWARD OF THE DEGREE OF MASTER OF ARTS IN PROJECT PLANNING AND MANAGEMENT OF THE UNIVERSITY OF NAIROBI

DEDICATION

To my beloved wife Peninah and my children Nyiro, Rehema and Mukami for their moral and material support which has made me reach this far.

ACKNOWLEDGEMENT

Let me begin by giving thanks to Almighty God for His grace that has enabled me to present this work. I also take this early opportunity to thank Mr. JohnBosco Kisimbii and Dr. Moses Otieno who took their precious time to guide me in the process of the project proposal development leading to its eventual outcome. Their guidance has helped me to grow academically, in skills and attitude.

I wish also to thank my elder brother, Henry Nyanje and my two young brothers, Omar Nyanje and Fabian Nyanje and my last born sister Josephine Nyanje for their support and encouragement during my studies. May I thank my parents for their interest in their children's education. They encouraged me especially when balancing between family, work and studies became a challenge.

In a special way, I thank Mr. and Mrs. Brent Hayes and Jeanna Peterson of USA for their moral and material support. I thank also Ilishe Trust staff for allowing me to attend class even at times when they needed me.

Many thanks to the District Commissioner, Kinango who willingly wrote an authority letter allowing me to collect the needed data. I thank the Kinango District residents for their willingness to give information.

Lastly, I thank my professional colleagues, friends and relatives who were ever ready to come to my support. To them all, I ask for God's blessings.

TABLE OF CONTENTS

DECLARATION	
DEDICATION	
ACKNOWLEDGEMENT	
TABLE OF CONTENTS	
LIST OF TABLES	
LIST OF FIGURES	
ABBREVIATIONS AND ACRONYMS	
APTER ONE: INTRODUCTION	
1.1 Background to the study	
1.3 Purpose of the study	1100
1.2 Statement of the problem	
1.5 Research questions	
1.6 Significance of the study	
1.7 Scope of the study	
1 X Limitations of the study	
1.9 Basic Assumptions of the study	SYANU=
1.10 Definition of significant terms used in the study	
1.11 Organization of the study	

CHAPTER TWO: LITERATURE REVIEW

2.1 Introduction	12
2.2 Theoretical literature review	12
2.2.1 Definitions of concepts	12
2.2.2 Collateral and growth of Micro-finance institutions	13
2.2.3 Public awareness of existence of MFIs and their beneficiaries	15
2.2.4 Availability of MFIs and their limitations	18
2.2.5 MFIs procedures for membership and credit application	24
2.3 Empirical literature review	25
2.3.1 Types of Micro-finance institutions and their impact————————————————————————————————————	25
2 3 2 Challenges faced by MFIs in Kenya and other countries	29
2.3.3 Innovetiveness in Micro-finance institutions	32
2.4 Conceptual framework	37
2.4.1 Brief exploration of variables in the conceptual framework	38
2.5 Summary of literature	38
CHAPTER THREE: RESEARCH METHODOLOGY	
3.1 Introduction	39
3.2 Research design	39
3.1 Introduction	40
3.4 Sample size and sampling procedure	-40
3.5 Research instruments	
3.5 Research instruments	41
3.5 Research instruments 3.5.1 Validity of instruments	41 41
3.5 Research instruments 3.5.1 Validity of instruments 3.5.2 Reliability of instruments 2.5.2 Reliability of instruments	41 41 42
3.5.1 Validity of instruments 3.5.2 Reliability of instruments 4 techniques	41 41 42

3.9 Operational definition of variables43	
CHAPTER FOUR: DATA ANALYSIS, PRESENTATION AND	
INTERPRETATION	
4.1 Introduction	44
	44
4.3 Respondents profile and analysis	45
4.4 Analysis of the questionnanes	46
4.4.1 Respondents knowledge level of existence of the 2	46
4.4.2 The number of MFIs working in Kinango District	47
4.4.3 Procedures followed when applying for credit	57
4.4.4 Relationship between collateral and accessibility to credit	58
	64
4.5.1 Objective 1: To establish the knowledge level of the poor on existence	
of MFIs in Kinango District	64
4.5.2 Objective 2: To establish the number of MFIs working in Kinango District	65
4.5.3 Objective 3: To establish the procedure followed when applying for credit	65
4.5.4 Objective 4: To establish the relationship between collateral and	
accessibility to credit	65
	-0
CHAPTER FIVE: SUMMARY OF FINDINGS, DISCUSSIONS, CONCLUS	IONS
AND RECOMMENDATIONS	
5.1 Introduction	66
5.2 Summary of findings	66
5.3 Discussion of the findings	69
5.4 Conclusions	72
5 5 Recommendations	74
5.6 Suggestions for further research	75

REFERENCES						
APPENDICES	80					
Annex 1: Letter of transmittal of data collection instruments	80					
Annex 2: Questionnaire	81					
Annex 3: Kinango District on the Map of Kenya	86					
Annex 4: Kinango District on the Map of Coast Province	87					
Annex 5: Map of Kinango District	88					

LIST OF TABLES

	P	age
Table 1.1:	Area and administration units by divisions	5
	Population distribution and density per division	6
Table 1.3:	Population projections	6
Table 4.1	Response return rate per division	44
Table 4.2:	Occupation of respondents	45
Table 4.3	Respondents knowledge on existence of MFIs	46
Table 4.4:	Names of MFIs working in Kinango District	47
Table 4.5	Respondents level of membership in MFIs	48
Table 4.6:	Names of MFIs in which respondents are members	49
Table 4.7 :	Reasons behind respondents' choice of MFIs	50
Table 4.8:	Reasons behind some respondents not being members of MFIs	51
Table 4.9:	Responses in terms of age	53
Table 4.10	Responses in terms of sex	54
Table 4.11	Responses in terms of occupations	54
Table 4.12	Length of respondents' membership in MFIs	55
Table 4.13	Number of times respondents have accessed credit	56
Table 4.14	Procedures for loan application	57
Table 4.15	Security/Collateral required to access credit	58
Table 4.16	Action taken incase of loan default	59
Table 4.17	Respondents assessment of MFIs as tools for poverty alleviation.	60
Table 4.18	Respondents recommendations on MFIs	62

LIST OF FIGURES

	Page
Figure 1: Factors influencing accessibility to credit by the poor in	
Kinango District	37

ABBREVIATIONS AND ACRONYMS

ADB : African Development Bank.

CDF : Constituency Development Funds

KPOSB : Kenya Post Office Savings Bank.

KUSCCO Kenya Union of Savings and Credit Cooperatives.

MFIs Micro-finance institutions.

NEPAD New Africa's Partnership for Development.

PPP Purchasing Power Parity.

SACCOs Savings and Credit Co-operative Societies.

UNDP United Nations Development Programme.

ABSTRACT

According to World Bank estimates, around one in every five of the world population lives on less than \$1 a day (extreme poverty) and around one or two live on less than \$2 a day (moderate poverty). Poverty is characterized by the inability of individuals and households to acquire sufficient resources to satisfy their basic needs. In Africa, more than 40% of its 750 million people live below the internationally recognized poverty line of \$1 a day, and the evidence is even more worrying for sub-saharan Africa. The number of the poor has grown relentlessly, causing Africa's share of the world's absolute poor to increase from 25% to 30% in the 1990s (UNDP, 2001 and 2002).

In the Kenyan context, available data indicate that over 56% of the Kenyan population is absolutely poor. Though poverty in the urban areas is growing fast, poverty in Kenya still remains overwhelmingly a rural phenomenon (Republic of Kenya, 2004). Major characteristics of the poor include landlessness and lack of education.

This study was therefore aimed at investigating the key factors that inhibit the poor from accessing credit in the midst of many Micro-finance institutions as tools for poverty alleviation, thereby leading to increased poverty. The study was carried out in Kinango District in the Coast province of Kenya. The sample of the study comprised 200 respondents drawn from the four divisions (Kasemeni, Kinango, Ndavaya and Samburu) that make the district. Structured questionnaires were used to collect primary data from the sample respondents. The data collected from the field was analyzed using descriptive statistical measures, namely frequency distribution and cross tabulation. Once analyzed, interpretation and discussion of the results was done after which conclusions and relevant recommendations were made. The findings of this study are essential in further unearthing the root causes of low accessibility to credit by the poor from Micro-finance institutions. This will therefore help micro-finance programmes to be more focused in their approach and address the inhibiting factors that cause low accessibility to credit, hence increased poverty in the midst of many Micro-finance institutions.

CHAPTER ONE INTRODUCTION

.1 Background to the study

ccording to World Bank estimates, around one in every five of the world population lives on ess than \$1 a day (extreme poverty) and around one or two live on less than \$2 a day moderate poverty). About 1.3 billion extremely poor people struggle to live on less than \$1 a ay. They are trapped in poverty so severe, that they cannot adequately feed, clothe, or shelter nemselves or their families. The poverty threshold, or poverty line, is the minimum level of accome deemed necessary to achieve an adequate standard of living in a given country. In tractice, like the definition of poverty, the official or common understanding of the poverty line is significantly higher in developed countries than in developing countries.

The common international poverty line has been roughly \$1 a day, or more precisely \$1.08 at 993 purchasing-power parity (PPP). World Bank has done extensive work in this field.

According to a UN declaration that resulted from the World Summit on Social Development in Copenhagen in 1995, absolute poverty is a condition characterized by severe deprivation of pasic human needs, including food, safe drinking water, sanitation facilities, health, shelter, education and information. It depends not only on income but also on access to services.

Some recent studies on poverty have attempted to put forth terms and classifications of the very poor in a way that will allow the reader to imagine the extreme helplessness, and a state of extreme destitute amongst the people under discussion. The poorest of the poor, as they are nost commonly referred to, have also sometimes been called the "hardcore poor" (Hashemi, 1997), the ultra-poor (African Development Bank, 2002) or the "chronic poor". While this paper does not aim to re-define who are the poor, it will use the term "poorest of the poor" to identify the group of people who are economically on the outer edges of survival and managing to continue their existence and live with or below an average \$1 per day.

Poverty is commonly defined as the inability to attain a minimum standard of living measured in terms of necessary basic needs and services. Furthermore, the concept of a "poverty line" has

internationally become accepted as an indicator of poverty which measures the monetary amount needed to purchase a basket of estimated minimum calorie intake and social services needed to live a healthy life. Below this estimated line an individual or household is considered poor (African Development Bank, 2002; Lipton, 1997). Poverty is therefore characterized by the inability of individuals and households to acquire sufficient resources to satisfy their basic needs. Furthermore, poverty is not static. Research shows that some people may be suffering from poverty from time to time while others are permanently poor.

Poverty is a global issue and is a problem that even the wealthiest nation is facing. At government level and also at international level many strategies are made every day to control poverty. Dr. Yunus gave a formula of micro-credit that successfully worked in Bangladesh and is now replicated all over the world and also in Kenya. The purpose of the study is to observe if the poor are accessing micro-credit as a means of poverty alleviation. Micro-credit programs extend small loans to very poor people for self employment projects that generate income for their survival, allowing them to care for themselves and their families. Developed over the past twenty years, micro-credit is now considered as one of the most effective tools used to fight poverty (Amina, 2008).

The main purpose of micro-finance is to break the vicious circle of 'low income low investment-profit' by inserting capital from outside into the economic life of poor people. According to Adam Smith "Money, says the proverb, makes money. When you have got a little, it is often easy to get more and the great difficulty is to get the little" (Adam Smith, 1937, 93). Micro-finance provides "the little" money where there is total absence of capital or profit as living is based on subsistence only. The researcher therefore wants to find out if micro-finance is actually providing the needed little capital to the poor in Kinango District. Thus micro-finance seeks to improve the condition of the poor by raising income and profit, thereby making people free from poverty and improving living standard. Its key feature is bringing the bank (money/capital) to the poor where traditional banking system does the opposite.

In Africa more than 40% of the 750 million people live below the internationally recognized poverty line of \$1 a day, and the evidence is even more worrying for the Sub-Saharan Africa.

The number of poor people has grown relentlessly, causing Africa's share of the world's absolute poor to increase from 25% to 30% in the 1990s (UNDP, 2001 & 2002).

Poverty is rampant especially in the South of Sahara. Poverty is increasing instead of decreasing. The poverty assessment study commissioned and sponsored by the World Bank, establishes that poverty is indeed increasing (Akanji, 1995).

In most African countries women tend to account for an average 51% of the population, and make up about 65% of the rural labour force. They tend to shoulder the greater burden of child and family welfare, social and community obligations, engaging in more than one economic activity as well as undertaking domestic chores. In connection with the growing emphasis on poverty reduction sustainability, micro-credit has been recognized as the most necessary and the missing ingredient which is most effective in reducing poverty among the poorest of the poor (Orero and Rhyne, 1994; Khandker, 1998). Women were specifically targeted because they make up the majority of the poorest of the poor in the rural areas and are responsible for the social and economic welfare of the family (Pitamber, 2003).

Further more many NGOs and donors were dictated by gender policies which specifically called for increased micro-credit outreach to women, and these micro-credit programmes did not limit their desired impact to poverty reduction only, but extended it to achieve women's empowerment (Khandker, 1998; Kabeer, 1998).

Poverty reduction and women's empowerment are not the one and the same and that poverty reduction does not automatically lead to women's empowerment (Pitamber, 2003).

In the Kenyan context, available data indicate that over 56% of the Kenyan population is absolutely poor. Though poverty in the urban areas is growing fast, poverty in Kenya still remains overwhelmingly a rural phenomenon (Republic of Kenya, 2004a). Three quarters of the Kenyan poor are to be found in the rural areas while the majority of the urban poor live in slum and peri-urban settlements (Republic of Kenya, 2004a, 2003, 2000a, 2000b). This is not unique to Kenya. A study by Asenso-Okyere et al. (1993) indicate that about 73% of the

population in developing countries lives in the rural areas, compared with only 33% in developed economies.

According to Welfare Monitoring Survey II {WMS II}, the incidence of overall national poverty was estimated at 43% of the population {adult equivalents}. In rural, it was 46.8% while 29.0% of the urban population was estimated to be poor.

Based on the rural poverty line of Kshs. 703.00 per adult equivalent in 1994, slightly over 47.2% of the rural dwellers were classified as food poor. Using the overall poverty line of Kshs. 978.00 in rural areas for 1994, 46.8% of Kenyans were classified as poor in rural areas. The prevalence of overall poverty by province showed North Eastern Province to be the highest at 59.0% followed by Eastern Province {57.8%} and Coast Province {55.6}. The provinces with the lowest prevalence of overall poverty were Central Province {32%}.

Coast Province with a total population of 1,568,000 people as per the 1999 population and housing census, has a rural population of roughly 909,000 people. Poverty at the location level ranges from 13% to 90% across the 140 locations. Two thirds of the rural poor in Coast Province are found in two Districts-Kilifi and Kwale. The urban poor population of Coast Province is estimated at around 400,000 persons, and two thirds are concentrated in Mombasa town (Geographic Dimensions of Well-Being in Kenya (2003), Where are the poor? From Districts to Locations, Volume 1).

According to the published Geographic Dimensions of Well-Being in Kenya, a Constituency Level Profile (2009), Kinango Constituency (District), was declared the poorest in Kenya. The sorry and harsh environment of Kinango District has led to a number of negative impacts:-

- 1. High incidences of poverty leading to it being declared the poorest district in Kenya in the last year's (2009) Welfare Monitoring Survey.
- 2. High illiteracy levels among community members leading to unemployment and poverty.

- 3. High school drop-out especially among girls due to lack of school fees and early pregnancies.
- 4. Poor performance in national examinations leading to it being declared the last in the 2008 KCPE results.
- 5. Poor sanitary coverage and services due to ignorance, retrogressive cultures and poverty.
- 6. Inter-ethnic clashes over water and pasture especially among the Durumas and Kambas on one hand (farmers) and the Maasais and Somalis (pastoralists) on the other hand.

Table 1.1: Area and administrative units by Division

Division	Area (Km²)	No. of	No. of Sub-	No. of wards	
		Locations	Location		
SAMBURU	1,811.8	5	10	5	
KASEMENI	675.3	5	12	7	
KINANGO	839.1	3	6	3	
NDAVAYA	681.3	1	4	1	
TOTAL	4,007.5	14	32	16	

Source: District Commissioner's office, Kinango, 2008

Table 1.2: Population distribution and density per Division

		1999		2010			
Division	Area	Population	Density	Population	Density	Population	Density
SAMBURU	1,811.8	47,618	26	51,176	28	54,501	30
KASEMENI	675.3	67,901	101	72,975	108	77,715	115
KINANGO	839.1	73,089	87	78,551	94	83,653	100
NDAVAYA	681.3	25,608	38	27,522	40	29,309	43
TOTAL	4,007.5	214,216	53	230,224	57	245,178	61

Source: District statistics' office, Kwale, 2008

Kinango District is estimated to have a total population of 230,224 by the year 2010 as per table 1.2 above. It is also estimated to have a total adult population of 109,434 by the same year 2010 as shown in table 1.3 below. This is the productive age group that is of interest to the study. Of the total adult population, 65% (71,132) are considered poor. This is the population that lives below the poverty line.

		1999			2008			2010			2012	
ира	3.5-1-	Female	Total	Male	Female	Total	Male	Female	Total	Male	Female	Tot
ear	Male 3,308	3,321	6.629	3.788	4,046	7,834	3,994	4,266	8,261	4,254	4,543	8,7
(ears	8,780	8,858	17,638	19,939	19,827	39,766	21,025	20,906	41,931	22,391	22,264	44,6
ol (3-5)	19,584	19,434	39,018	10,669	11,306	21,975						
chool (6-13)	21,166	20,450	41,616	25,380	26,321	51,701						
y school (14-17)	7,886	8,062	15,948	9,996	10,529	20,525						
>-29)	18,177	24,925	43,102	24,399	33,362	57,761						
64yrs	43,476	58,341	101,816	44,264	59,520	103,784	46,674	62,760	109,434	49,706	66,837	116,5
· yrs	3,147	3,117	6,264	3,204	3,180	6,384	3,378	3,353	6,732	3,598	3,571	7,10
ulation												

Table 1.3: Population projections 2010 and 2015

Source: District statistics' office, Kwale, 2008

To address poverty, Dr. Muhammad Yunus dreamt of a poverty free world in 55 years time through micro-finance programmes (Yunus, 1997). The poor need to be empowered to address

the multi-dimensional aspects of poverty. Although high and sustainable economic growth is central to poverty reduction, a study by Asenso-Okyere et al. (1993) reveals that promotion of efficient, sufficient and widely accessible rural financial services is critical to achieving propoor and poverty reduction goals. Access to financial services plays a critical role in helping the poor.

In a speech he made during the Micro-credit conference held in Nairobi, Kenya in April 2010, Dr. Yunus said that, Kenya, like many other developing countries, is littered with micro-finance institutions that have abandoned their original calling. Many of them have become part of the formal banking sector, obsessed with the competition for profits and expansion rather than in the provision of affordable credit to the unbanked social classes. Many of them are micro-credit institutions only in name because they are no different from big banks in the interest rates they charge, the class of customers they seek out and the requirements they impose before considering credit.

As a result of the above, the poor are not accessing the needed credit. There is a need to carry out a research to evaluate the factors that inhibit the poor from accessing micro-credit.

1.2 Statement of the problem

In Kinango district, the majority of the population was poor and recorded high illiteracy rate and perennial food deficit. This was one of the biggest challenges that faced the population of Kinango District. In terms of infrastructural development, the District lagged behind in poor road network, inadequate safe drinking water, schools and health facilities (Kinango Constituency Strategic Plan, 2008-2012).

For the last five years the Government of Kenya has developed programmes aimed at the economic empowerment of the poor in Kinango District. There was the Constituency Development Fund (CDF) which was channeled through Kinango Constituency. There was the Youth Enterprise Fund aimed at the economic empowerment of the youth in the district which was channeled through the Kinango District Youth Office. In 2007 the Government of Kenya created the Women Enterprise Fund which was channeled through the District Gender and

Social Office. There were also a myriad of Micro-finance Institutions in Kinango District like Aga Khan Foundation, Yehu, K-Rep and Kenya Women Finance Trust. Despite the government effort and of the Micro-finance Institutions, the economic situation of the poor has not improved in the district. This is evidenced by the fact that in 2009, Kinango District was declared the poorest in Kenya. It seems the poor in Kinango may not be accessing micro-credit in the midst of Micro-finance institutions (MFIs).

This study aimed at establishing the factors that influence accessibility of credit by the poor from government programmes and Micro-finance Institutions in the Kinango district.

1.3 Purpose of the study

The purpose of the study was to evaluate the factors that influence access to credit from Micro-finance institutions in Kinango District.

1.4 Objectives of the study

The broad objective of the study was an evaluation of the factors that influence access to credit from Micro-finance institutions in Kinango District. The study was guided by the following objectives:-

- To establish the relationship between knowledge level on the existence of MFIs and accessibility to credit.
- To establish the relationship between the number of MFIs working in Kinango District and accessibility to credit.
- To establish the relationship between procedures followed when applying for credit and accessibility to credit.
- 4. To establish the relationship between possession of collateral and accessibility to credit.

1.5 Research questions

The study sought to answer the following research questions:-

- 1. What is the relationship between knowledge level on the existence of MFIs and accessibility to credit?
- 2. What is the relationship between the number of MFIs working in Kinango District and accessibility to credit?
- 3. What is the relationship between the procedures followed when applying for credit and accessibility to credit?
- 4. What is the relationship between possession of collateral and accessibility to credit?

1.6 Significance of the study

The knowledge generated by this study would be made available to the public. It would specifically benefit the local community, the Micro-finance institutions, the government and the international community. The local community will benefit in the following ways:-

- 1. Enhanced awareness on the existence of Micro-finance institutions in the district.
- Increased knowledge on the procedure of membership, requirements for credit and what would happen when one defaulted.
- Improved decision making by the community based on information about Microfinance institutions.

The Micro-finance institutions would benefit from the study in the following ways:-

- 1. Increased awareness on the actual situation of the potential clients on the ground.
- What the community recommended to be done to make Micro-finance institutions more responsive to their needs.

The government would benefit from the study in the following ways:-

- The government would be able to come up with proper policies to regulate the 1. operations of Micro-finance as at present, there are inadequate policies. This has made it sometimes the banking Act being used to regulate Micro-finance institutions. There has to be a clear cut policy between commercial banks and Micro-finance institutions.
- The feedback by the community on what they perceived as the role played by 2. Micro-finance institutions in the fight against poverty.

The international community especially those who donated their money through Micro-finance institutions would benefit by:-

- Seeing how their money has benefited the clients. 1.
- What policies to put in place to ensure regular flow of cash to Micro-finance 2. institutions.

1.7 Scope of the study

The study focused on the factors that influence access to credit from Micro-finance institutions working in Kinango District. This was based on the poor's accessibility to credit from the identified Micro-finance Institutions in the District. By accessing credit, the researcher assumed that it would contribute to poverty alleviation.

1.8 Limitations of the study

The major limitation to the study was means of transport to reach out to the rural areas of the district bearing in mind the vastness of the district and poor road network.

1.9 Basic assumptions of the study

The study assumptions were:

- 1. The respondents and MFIs targeted for investigation would provide the right information.
- 2. Enumerators would do a good job as per the researcher's expectation during data collection

1.10 Definitions of significant terms used in the study

Micro-credit:

This is an institution whose sole responsibility is to give credit.

Micro-finance:

This is an institution that combines both credit and other services such as savings and insurance cover for their clients.

1.11 Organization of the study

The study was divided into five chapters each chapter focusing on very specific information. Chapter one concentrated on the understanding of the topic of study in terms of definition of poverty and its many faces, Micro-finance institutions and their contributions to poverty alleviations and the factors that influence access to credit from Micro-finance institutions. Despite the influx of Micro-finance institutions as tools for poverty alleviation, poverty is still on the increase, hence this study that looked at the factors that influence access to credit.

Chapter two looked at what has been written or researched on the topic of study. It focused on what other writers and researchers have looked as a whole the aspect of poverty in relation to Micro-finance institutions as tools for poverty alleviation. This chapter has shown that despite the existence of Micro-finance institutions, it is not everyone who wanted credit accessed it. There were procedures that one had to follow in order for one to become a member of an MFI, like attending regular meetings and to provide collateral to access a loan. The above was not always at the disposal of the poor and became hindrances to accessibility to credit. This chapter helped sharpen the topic of study and the methodology used.

Chapter three summarized the methodology used in the study. It shows the research design, targeted population and sample size, sampling procedures, data collection instruments and data analysis. It specifies where the data was collected and the number of respondents reached.

Chapter four gave a summary of how data was analyzed, presented in a form that could be understood and interpreted in a way that could influence decision making.

Chapter five outlined the summary of findings, provided a discussions of the findings, conclusions and recommendations of the study, apart from also providing suggestions for further research

CHAPTER TWO LITERATURE REVIEW

2.1 Introduction

This chapter on literature review provides a framework for discussion on poverty and micro-credit as a tool for poverty alleviation. It focuses on the definitions and meaning of poverty and micro-credit and their impact on the lives of the poor. This literature review also provides an overview of the theoretical background that provides the premise of the study. It also deals with the concepts of poverty, micro-credit, objectives of micro-credit, impact of micro-credit, poverty in the world and in Kenya specifically, phenomenon of poverty, faces of poverty, ways to measure the impact of micro-credit on income and consumptions, theoretical framework, and the variables that influence access to credit from micro-finance institutions.

2.2 Theoretical literature review

2.2.1 Definition of concepts

Micro-finance means transactions in small amounts of both credit and saving, involving mainly small-scale and medium-scale businesses and producers. The poor, who cannot run a small business because they lack capital, may also benefit from Micro-finance organizations. The poor, especially poor women are the prime reason for Micro-finance intervention in many countries. The question of whether Micro-finance really benefits the poor depends on how we define poverty and what kind of help Micro-finance offers to the poor to combat poverty. The face of poverty varies from country to country (Khandker, 2001). In Pakistan, Micro-credit is as a credit provided to the 'poor' free of collateral (the only collateral is the 'peer' collateral) through institutionalized mechanism. This credit is made available 'as and when' needed at the doorstep of the client (Bajwa, 2001).

According to Amina Mushtaq (2008), poverty has many faces, changing from place to place and across time, and has been described in many ways. Most often, poverty is a situation, people want to escape. So poverty is a call to action for the poor and the wealthy alike a call to

change the world so that many more may have enough to eat, adequate shelter, access to education and health, protection from violence, and a voice in what happens in their communities.

Poverty amid plenty is the world's greatest challenge and it has been recognized that successful development requires a comprehensive, multifaceted, and properly integrated mandate. The study as Amina puts it, accepts the now established view of poverty as encompassing not only low income and consumption but also low achievement in social (education, health, nutrition), political (voice, empowerment), and other sectors of human development. The impact of microcredit on poverty alleviation is so far found to be controversial in the literature. Several studies have found that micro-credit programmes have positive impact on eradicating poverty (Hossain, 1988; Khandker, 1998; Wahid, 1993; Yaron, 1994).

2.2.2 Collateral and growth of Micro-finance Institutions

According to Shahid Khandker (2001) in his speech "Does Micro-finance Really Benefit the poor?" observed that strategies such as collateral-free, group-based lending and mobilization of savings (even in small amounts) has mitigated their formal counterpart's problems of poor outreach and high loan default costs. But the apparent success has caused Bangladeshi Micro-finance Organizations to bear high transaction costs, in order to keep credit discipline under group pressure and monitor borrowers' behaviour. The transaction costs are substantial, and programmes rely on donors to sustain their operations (Khandker 1998; Khalily, Imam, and Khan 2000; Morduch 1999; Yaron 1992, 1994). Nonetheless, governments and donors continue to support micro-finance programmes in Bangladesh, expecting that such investments will benefit society. In comparison to Malawi, the interest rates on loans in Ethiopia can be said to be at acceptable levels and this is mainly because of the highly controlled nature of the Ethiopian economy and the inflation rate (Pitamber, 2003).

Khandker considers savings as an indicator and finds that this factor has an influence on eradicating poverty. He argues that credit programs do stimulate savings because micro-credit porrowers make mandatory savings every week, which they are entitled to withdraw at the end of their membership. In addition, he finds micro-credit programmes have a positive impact in

generating not only voluntary savings but also additional savings among the borrowers (Khandker, 2000).

For Cameroon, especially, the material resources are abundant, the financial resources are available, but the missing ingredient is the political will to make the right mix. It is understood that there is no blueprint for micro-finance initiatives; each initiative must adjust to the specific cultural, political, and economic setting in which it operates. Allowing for such diversity, the following principles are highlighted:-

- 1. Pool together people's resources through group organizing.
- 2. Rely and build upon what people know tradition.
- 3. Reinforce micro-finance to empower the African private sector.
- 4. Strive for efficiency.

To ensure wide and deep outreach, financial institutions should aspire to operate on a sustainable basis. Without well-managed sustainable institutions, it is very difficult to meet the unmet (and perpetual) demand for financial services. The most important role for Governments and the international community in ensuring an enabling environment where micro-finance may flourish is the promotion of better governance and accountability. According to the Consultative Group to Assist the Poor (CGAP), the last few decades have shown that governments are not good lenders to the poor and often engage in this activity for short-term political gains. Governments themselves should not be involved in the costs and pricing of financial products but can play a pivotal role; in general, they provide the legal and regulatory structures that make it possible for financial institutions to decide their own pricing. As some financial sectors may not be mature enough to support institutions that reach out to very poor segments of the population, the governments may also help with targeted assistance to better integrate these people into the economic landscape. The role of governments can easily integrate these people into the economic landscape.

complement the work of donors, social investors and civil society (Micro-credit Summit for Africa, 2005).

Nirmalya Biswas, writing in Mainstream, explains that the micro-finance model has been touted in recent years as a means of poverty alleviation but is in fact another means to exploit the poor. Neo-liberalism, the contemporary face of capitalism, tries to solve the problems it creates by the same factors that cause its crisis. On the one hand, there is a surplus of capital and on the other, is a surplus of the poor. Micro financing apparently tries to solve the problems of the poor but in reality is just another means of multiplying the return on capital.

Micro-credit appears to be pro-poor in form but in content it is actually anti-poor to the core. The adverse clauses of the loan agreement are carefully kept hidden in a sugar-coated loan package. The ever-trusted media censors certain pertinent information in fear of full disclosure of the evils of Micro-credit. The penniless poor listen to no reason but gracefully accept the loan offer to avail the cash inflow and solve the present crisis temporarily. The taste of its bitterness becomes palpable only when the installments fall due. Women are targeted because they make good clients and not out of gender and equity promoting mind-set (Pitamber, 2003).

EVELVENIN

2.2.3 Public awareness on existence of MFIs and their beneficiaries

To speed outreach, the first Micro-credit Summit, held in 1997 in Washington, D.C., set a goal to reach 100 million of the worlds poorest with tiny loans by 2005, up from 7 million borrowers that year. Yet just that task will require more than \$10 billion in new funds plus training for thousands of new loan officers. "It is a simple idea, but hard to implement," said Sam Daley-Harris, director of the Micro-credit Summit, noting that hurdles also include limited public awareness of micro-credit. "An earthquake makes news, not the tens of thousands who die of malnutrition every day." What are the factors that make it hard for micro-finance to reach the targeted 100 million of the world's poorest? When Kinango District was declared the poorest in Kenya, did it make news or life went on as usual!

The 2006 Global Micro-credit Summit (Halifax, Nova Scotia) pledged to provide micro-finance to 175 million poor households by 2015. Governments and development agencies

support the expansion of micro-finance institutions which often specifically target women, who account for the vast majority of clients. Traditional networks and peer reviews ensure creditworthiness and loans are secured through joint liability. There are a range of models for micro-finance institutions including non-governmental organizations, credit unions, cooperatives, banks and non-bank financial institutions and Government organizations. In some cases, the institutional forms are hard to distinguish from government banks operating micro-finance services in collaboration with non-governmental organizations or credit cooperatives.

In general, it appears that clients who participate in micro-finance programmes on a continuing basis eventually realize better economic outcomes than non-clients. For instance, in terms of income, there is evidence that access to credit has given many poor people the means to increase, diversify and protect their sources of income. In addition, micro-finance institutions in many parts of the world have reported improved food expenditures and employment opportunities among their clients. Access to micro-finance has also been found to promote increased expenditures on education and related improvements in health among poor clients and, in this respect, it can enhance human capital in the long term (Bulletin on the Eradication of Poverty, 2004).

Through micro-finance, women have become active participants in economic activities. Furthermore, as a result of microfinance, women own assets, including land and housing, play a stronger role in decision-making, and take on positions of leadership in their communities. Some areas have witnessed a shift in values and expectations that affect women's role in society. However in others, women's successful businesses have only added to their burden; women may be bringing in significant money through their work and dedication to their economic activities though this does not always translate into more power in the home; they often work in the market all day and then come home to the same domestic and family responsibilities that are not shared among the male members of the household. Though some studies indicate many loans are extended to women and paid back by women, they are in fact used by men. Thus empowerment cannot be assumed to be an automatic outcome of microfinance programmes, especially given socio-cultural settings where women are extremely disempowered. Women were specifically targeted because they make up the majority of the

poorest of the poor in the rural areas and are responsible for the social and economic welfare of the family (Pitamber, 2003 & Amina, 2008). Further more many NGOs and donors were dictated by gender policies which specifically called for increased micro-credit outreach to women, and these micro-credit programmes did not limit their desired impact to poverty reduction only, but extended it to achieve women's empowerment (Khandker, 1998; Kabeer, 1998). Poverty reduction and women's empowerment are not the one and the same and that poverty reduction does not automatically lead to women's empowerment (Pitamber, 2003).

It is also necessary to point out that years of research have not extinguished the debate about who exactly benefits from micro-finance. As the path out of poverty is rarely linear, other sets of data point to the importance of targeted assistance in helping the very poor before they can make good use of financial services. Though there is some concern that official development assistance will be diverted from health, education and clean water projects, helpful interventions that are focused on increasing the incomes of poor people may also range from building infrastructure and opening up new markets for the produce of the poor to providing business development services. As financial services are not right for every situation, it is often these interventions that will create conditions and opportunities for micro-finance and not the other way round.

Websites on April 20, 2004; the USAID Kenya Mission Director, Kiert Toh said that there are not many micro-finance institutions in Africa that have achieved the level of success as the Kenya Women Finance Trust has. The Trust has developed and grown from a small organization to become one of the largest micro-finance institutions in Kenya; today, serving over 100,000 customers, with a specific mission to serve low-income, women, and small-scale entrepreneurs. The loan repayment performance is over 97 percent. This is an excellent ichievement by any standards of prudential management of financial capital. It is certainly nany times better than the performance of Kenya's development financial institutions and even ome banks in Kenya that have much higher non-performance loans in their portfolio.

for an increasing number of poor people, micro-enterprises are a source of employment and ncome where no other alternatives are available. They have provided economic opportunities

and livelihood for a number of the poor in Kenya. The experience in Kenya and elsewhere has shown that support for micro-enterprise finance has done more than simply act as a charity or a social safety net. It is an investment in productive, economic activities with high payoff, if properly targeted and managed.

The presentation delivered by Dr. Khwima Nthara, Economist for the World Bank country office confirmed the positive contribution of micro finance to poverty reduction on all following indicators: incomes, expenditures, acquisition of assets, nutrition, education status of women and basic financial management. However, there are challenges such as the sustainability of micro finance in view of declining resources. That sustainability also depends on proper targeting of the recipients of micro-finance. The designing of appropriate packages to suit the needs of the various groups is time consuming and requiring proper planning which increases the cost of extending micro-finance to the target group, thus making interest rates higher than commercial banks in some cases. In order to minimize the risk involved with extending loans to people without collateral, there is a tendency to focus on women because of the high repayment rate and ability for them to borrow as a group. What then inhibit the poor people especially men from accessing credit? There is need for research on this.

It is more than just lending, said Dokmo, chief executive officer of Oak Brook, Ill.-based Opportunity International, which lends more than \$40 million yearly, supporting more than 250,000 jobs worldwide. "I have seen women [in micro-loan repayment groups] in India organize to get electricity, sewage and other basic services for their communities. This also is about dignity and democracy."

If micro-finance has to benefit the poor, the first thing is for the poor to have access to the services offered by these institutions, moreso credit (Mudibo, 2006).

2.2.4 Availability of MFIs and their limitations

A large number of MFIs have set up networks in many African countries taking advantage of increased pressure on governments to deregulate the economy and the financial sector, encourage competition in all sectors and create a more conducive environment for increased production. Thus, micro finance delivery has become an attractive business over the last decade

in Africa. Some of these MFIs are local based, while others are either regional or even international.

There are several good reasons for giving loans exclusively to women. First of all, the Grameen Bank aims to provide loans for the poorest of the poor. As women are among the most disadvantaged in Bangladeshi society, the poorest of the poor are often women. Secondly, loans given to women seem to bring more benefit to the family than loans given to men. Women tend to use the income generated by the loans to promote their children's welfare rather than for radios, motorcycles, gambling and tobacco, which is often the case with loans given to men. Finally, women have proven better credit risk takers than men have. They are less mobile and socially more vulnerable than men, and therefore easier to apply pressure to. A married woman finds it difficult to leave home and defaulting on a loan could damage her reputation seriously in the village. Therefore, female borrowers go to great lengths to ensure repayment of the loans (Rahman, 1999).

The World Bank study, based on the 1991/1992 household survey, indicates that less than 5 percent of borrowers lift themselves out of poverty each year by borrowing from a micro-finance programme (Khandker, 1998). Despite the large inflow of micro-finance, the incidence of rural poverty remains stubbornly high. The incidence of rural poverty, which was 54 percent in 1983/84, remained above 50 percent over the last decade (Ravallion and Sen 1995). A government estimate indicates that poverty fell to about 44 percent recently. Although this decrease is encouraging, the incidence of poverty remains high and reminds policymakers of the limitations of micro-finance in arresting poverty. It is well established that micro-finance programmes reach an overwhelming majority of the poor and women, to whom formal financial institutions are inaccessible. With their expenses of outreach and loan recovery, Bangladesh programmes find it difficult to achieve financial independence, despite their struggle to become cost-effective through portfolio diversification and other actions. As the majority of micro-finance clients are poor, the survival question of micro-finance is linked with the dynamics of poverty.

Even if poverty decreases through micro-finance, albeit at a slow rate, poverty is rampant in a country that has the largest presence of micro-finance programs in the world. Micro-finance is

not to blame for this high incidence of poverty. We must admit that micro-finance is only an instrument among a large number of poverty reduction strategies that policymakers must pursue to reduce poverty. Certainly growth is a significant factor in reducing poverty. Investment in human capital and other means to empower the poor are important tools for reducing poverty (Amina, 2008).

Micro-finance issue was put into a global context. A consensus emerged that successful micro-finance operations relied upon the existence of enabling environment consisting of efficient and adequate infrastructure; health related schemes, insurance policies, adequate regulatory framework, sound macro-economic environment and financial stability, as well as a greater involvement of civil society. As far as the outreach of micro-finance is concerned, it was also mentioned that youth, women, poorest of the poor, and rural population had not received shough attention and focus.

Africans have a tradition and local institutions that are used to pooling finances, human, naterial and technical resources together to solve local problems. This already existing capacity and these local institutions must be strengthened through the micro-credit.

At the time when the United Nations has decided to support African Development through the New Africa's Partnership for Development (NEPAD), there is need to place micro-credit in the context of the global mobilization of resources needed.

The success of the United Nations efforts regarding micro-credit will come through increased advocacy, better coordination of initiatives of organizations of the UN system, increased donor support, and increased efforts to ensure that resources generated through the micro-credit campaign are strictly utilized for poverty eradication (Africa Advocacy Forum II, 2002).

According to Mudibo (2006), Kenya has approximately 3,120 financial intermediaries countrywide, which operate outside the supervision of the CBK. These are widely represented n the rural areas. The larger the number of MFIs in an area, the wider the choice and the more competitive they become, which may lead to better service delivery.

From the micro-finance standpoint, there are still major obstacles to overcome in order to make micro-finance an instrument for rural development. These obstacles among others include:-

- 1. Institutional stability is a must. Many MFIs today are ephemeral, created today and dying tomorrow. Institutional stability is characterized by a permanent location, it must stay long enough in an area to build trust and gain the confidence of the local population. It should have secured infrastructure. It should be managed by people from the community, thus be community-based. It should equally develop a pattern of savings mobilization to provide the financial resources for their own development, before seeking for external assistance.
- 2. Making financial resources available is the key to keeping the MFIs alive. Although savings mobilized by the rural population is small, rural people must start by counting on themselves and on their own savings. In addition to local savings in the MFIs, governments and donors should help. This help can come in the form of subvention, cheap loans for onward lending, or direct assistance. These external sources of finances are necessary today in the microfinance sector in order to stimulate productivity at the base.
- 3. Re-education of rural people about loans is another crucial point. A very poor precedence was set by the mismanagement procedures in the formal commercial and banking institutions, where loans were considered like handouts from the state benefactor. Farmers today need education not only in loan management but the benefactor. Farmers today need education not only in loan management but the technical knowledge in developing their activities far beyond the subsistence stage or level of development.
- 4. Stabilization of rural savings. Capital flight from the rural to the urban areas should be checked in order to have enough money for the development of rural activities. It is often the case that lack of well rewarding rural activities would oblige MFIs to justify often the case that lack of well rewarding rural activities would oblige MFIs to justify their mobilized resources by putting them in high yielding deposit accounts in commercial banks in the cities.

5. The issue of institutional viability versus poverty reduction is a paradox to address. Governments and donors especially should assist MFIs that have a vocation for poverty reduction to resolve this paradox. This assistance can come in the form of start-up subvention for the infrastructure needs of the new MFIs, in the establishment of a revolving fund, or by creating financial services opportunities for MFIs in rural areas. For example, MFIs may pay social insurance allowance to retired workers of the village. In this way, MFIs will not wholly depend on the profit from loans to reach their administrative sustainability. Great flexibility and ingenuity must be exercised by MFIs in order to strike a comfortable paradoxical balance.

Even though many of these anecdotal studies clearly support a role for micro-finance in achieving the Millennium Development Goals, a key challenge in measuring the impact of micro-finance is obtaining reliable data. Sometimes clients are recipients of more than one product, which are provided by more than one micro-finance institution (MFIs). For MFIs, it pecomes hard to obtain measures on the exact impact of their services and products on their clients' lives. They also do not have the answer to the question of what proportion of the population even has access to credit and savings. The breadth and scope of micro-finance hinders researchers' ability to determine who is providing what type of services, at what cost and with what effects.

What are the current inhibiting factors that do not allow micro-finance institutions to reach the millions of poor people in Kenya?

Still, it is an uphill climb for micro-lenders to reach the needy. The United Nations estimates that half the world's population lives on less than \$3 a day. And while micro-finance is expanding fast, up 25 percent a year in some countries, the tiny loans to the poor still account for less than 1 percent of all commercial lending worldwide, studies show. What are the hindering factors?

A quick overview of impact analyses on micro-credit suggests advantages such as income generation, schooling and social inclusion (Morduch, 1999; Rahman, 2003). Critics of the micro-finance movement indicate that micro-finance has, until today, mainly focused on

people, who have no access to financial services, but not to people who are poor (Guerin and Palier, 2005; Lesaffre, 2005). Combining micro-credit with micro-insurance can lead to more inclusion in terms of access to socio-economic services, but can also sharpen certain exclusionary mechanisms. Recent literature indicates that there is evidence about unintended exclusionary dynamics as a consequence of introducing micro-finance (Guerin and Servet, 2003; Rahman, 2003). An excessive focus on financial sustainability is reported to encourage micro-finance agencies to cost down interventions and put stronger emphasis on profit making, with unintended potentially negative consequences for poor borrowers (Morduch, 1999; Woller, 2002, Rahman, 2003). A well known example of an unintended consequence of introducing community-based micro-finance mechanisms is the increased dedication of women to associative work impacting their children (often girls) who cannot attend school anymore to compensate the family care obligations (Servet, 2005). Another example is the nature of microinsurance exclusionary mechanisms reinforcing the inability of a certain segment of the population to participate or pay premiums. Moreover it has been noted that most surveyed micro-insurance schemes do not offer a sufficient array of social services to effectively protect their members against key risks, and hence give them an unrealistic feeling of safety (Baeza, 2002).

Micro-finance is by definition, a poverty alleviation tool. But how relevant is it for children and youth, who represent more than half of the poor in the Caribbean and worldwide? If the poverty issue is to be addressed successfully, a specific understanding of the poor is needed.

Despite the international attention for micro-finance, more than 30 years of experience and an estimated over 110 millions of clients being served as today, recent evaluation on the effectiveness of the portfolio of its most important promoters such as the World Bank and the United Nations Development Programme (UNDP) has revealed that less than a quarter of the projects that funded micro-lending were judged successful (Rosenberg, 2006). Similar sources indicate that also micro-insurance schemes are strongly donor and government-driven and lack evidence for results (Baeza, 2002).

Field observations show that most MFIs in Malawi and Ethiopia can be categorized as profit oriented, with a clear business approach, with a good network into the rural areas, and with minimum expenditures on training or group mobilization allowing for high repayment rates with minimum risk exposure (Pitamber, 2003).

2.2.5 MFIs procedures for membership and credit application

In Cameroon the question is how to make micro-finance institutions succeed where the financing by formal financial institutions failed. Compared to the formal banking institutions MFIs have a number of advantages that make them much suitable for assisting rural areas. First, there is proximity. Many of these institutions are created in the rural areas closer to the people Second, the simplification of membership procedures and open access to many people to access the services that MFIs provide. Third, the less stringent conditions for loans, often with no collaterals are also favourable to the community borrowers. Fourth, in most cases, people in the rural areas through the savings they mobilized have a feeling of ownership and real participation in their own development. All these lead to a better channeling of resources to end-users in the rural areas at lower transaction costs.

MFIs operate in niche market because they address the needs of those clients who are considered "high risk" by bigger banks. High risk groups or individuals are characterized as those with very few assets, requiring very small loans, high degree of close follow up, business appraisal and evaluation as well as those engaged in activities whose income is fluctuating such as small holder farmers or petty traders. Thus, the MFIs cater for a market with an operationally as small holder farmers or petty traders. Thus, the MFIs cater for a market with an operationally acceptable demand level and where clients can be protected from the unreasonable conditions of informal money lenders. Such MFIs, however, charge high administrative costs and higher charges for risk coverage which is in addition to the market interest rates and taking advantage charges for risk coverage which is in addition to the market interest rates and taking advantage of the niche market for micro loans (Micro-credit Summit for Africa, 2005).

2.3 Empirical literature review

2.3.1 Types of micro-finance institutions and their impact

According to Mudibo (2006), Kenya has approximately 3,120 financial intermediaries countrywide, which operate outside the supervision of the CBK. These are widely represented in the rural areas. During the 1990s, the institutions and organizations that provided microfinance and business advisory services to medium and small enterprises (MSEs) and the poor included the Government, banks, Savings and Credit Co-operative Societies, Kenya Post Office Savings Bank Ltd, rotating savings and credit associations, and non governmental organizations. According to the National MSE Baseline Survey (1999/ 2000), nearly 89.6% of MSEs had never received credit and other financial services.

(1) The Government

The Government has played a major role in various attempts to enable the poor access financial services. Government policy of extending banking services to the rural areas, for instance, led to considerable improvement in the outreach of the banking system. As a result, there are 54 banking institutions nationwide and over 2,700 Savings and Credit Co-operative Societies. This has led to rapid expansion in bank deposits and credit in Kenya. However, the existing inequitable allocation of financial services and comparatively high interest rates allowed credit indiscipline to grow and denied the poor access to financial services especially in the 1990s.

(2) Banking Institutions

A few banking institutions in the 1980's channeled funds from bilateral and multilateral organizations to small and medium sized enterprises as part of Government programmed projects. These programmes did not however meet their well-intended objectives. They were eventually scaled down and today, K-Rep Bank, the Co-operative Bank of Kenya, Equity Building Society and Family Finance Building Society have developed portfolios in microfinance on their own initiatives.

(3) Savings and Credit Co-operative Societies (SACCOs)

The SACCO system is a mutual membership organization. It involves pooling voluntary savings from members in form of shares. The savings/ shares form the basis for extending credit to members. Credit is usually based on multiples of savings / shares. The Co-operatives Societies Act regulates SACCOs.

A number of SACCOs are increasingly getting involved in offering a limited range of banking services, through front office operations though legitimacy of their banking operations has been an issue under discussion. It is becoming clear that SACCOs offer the best opportunity for MSE entrepreneurs to access micro-finance services especially in the rural areas due to their extensive outreach and proven ability to mobilize savings for on-lending to members.

The Kenya Union of Savings and credit Co-operatives (KUSCCO) Limited has been playing an important role in the Poverty Reduction Strategy through advocacy for SACCO Societies and the members, representation, education and training of the Board members, members and staff, research and consultancy services and corporate affairs and marketing for the SACCO fraternity. Other services include provision of decent and affordable shelter through the housing fund, the inter lending Central Finance Programme and the coverage of loans and savings through the Risk Management Programme.

(4) Kenya Post Office Savings Bank Ltd (KPOSB)

KPOSB has since 1910 provided deposit services to small savers. During 2001, the KPOSB had 16 full branches, 55 sub-branches and 450 outlets countrywide and over 2 million account holders. The bank is licensed by an act of parliament and supervised and regulated by the Ministry of Finance. It is currently seeking to be allowed to offer limited credit services to its customers

5) Rotating Savings and Credit Associations (ROSCAs)

ROSCAs are mutual membership clubs registered as social welfare groups. The members pool esources, which they lend to individual members in turns. There are numerous ROSCAs operating in Kenya with several of the smaller ROSCAs not even formally registered.

6) Non-Governmental Organizations (NGOs)

Many NGOs have ventured into the area of micro finance. NGOs which had their focus on ocial agenda have taken upon themselves the responsibility of functioning as change agents promoting people's organizations and functioning as feeder-banks linking interached/underserved micro-entrepreneurs with the banking system. Besides, specialized NGO micro finance institutions are also providing para-banking services through innovative inancial products and services to the poor.

Over fifty NGOs practice some form of micro-finance in Kenya. About twenty of them practice nure micro finance while the rest practice micro finance alongside social welfare activities. Some of the major players in the NGO sector are K-Kep Bank, Faulu Kenya, Kenya Women inance Trust, Pride Ltd, Wedco Ltd, Small and Medium Enterprise Programme (SMEP), Machakos Catholic Diocese, Kenya Small Traders and Entrepreneurs Society (KSTES), Business Initiatives and Management Assistance Services (BIMAS), Ecumenical Church Loans and (ECLOF) and Vintage Management (Jitegemee Trust).

According to Sunita Pitamber (2003) in his research on, "Factors impeding the poverty eduction capacity of micro-credit: Some field observations from Malawi and Ethiopia", liscovered that, since the establishment of the Grameen Bank as a micro-credit delivery model, nany programmes have rushed to replicate the relative success and in doing so, a lot of attention has been given to female micro-credit borrowers. Women were specifically targeted because they make up the majority of the poorest of the poor in the rural areas and they are esponsible for the social and economic welfare of the family.

During the 1990s, micro-credit was seen as successful amongst female clients because of high repayment rates and savings capacities. Furthermore, at the same time many Non-Governmental Organizations (NGOs) and donors were dictated by gender policies which specifically called for increased micro-credit outreach to women, and their micro-credit programmes did not limit their designed impact to poverty reduction only, but extended it to achieve women's empowerment (Khandker, 1998; Kabeer, 1998) by enabling them to have their own income and capital. However there is very little empirical evidence that micro-credit will directly empower women (Zaman, 1999). Empowerment as a concept is highly contextual and changes from one environment to another, whereas micro-credit delivery process is applied in almost the same way in most countries. Poverty reduction and women's empowerment are not the one and the same and that poverty reduction does not automatically lead to women's empowerment

In order to achieve women's empowerment, there must be a change in gender relations. Although definitions and understanding of empowerment vary, the broader guiding milestones are generally agreed to be: increased access to and control over resources and specifically income, greater participation in decision-making in the household and over her body, improved negotiation capacity and greater mobility.

Most of MFIs are specialized in the delivery of small loans to a wide range of clients and especially the "poorest of the poor". MFIs encompass different kind of organizations, such as limited companies, parastatals, in addition to those legally registered as MFIs (Magill, 1994). Experience shows that some MFIs may also channel delivery and recovery of funds through other existing banks with which they may have an operations agreement. Thus such MFIs may not directly be involved in loan disbursements, repayment collection or business monitoring.

According to Amina Mushtaq (2008) in her research on "Role of Micro-credit in Poverty Alleviation" discovered that poverty in Pakistan has many dimensions. The poor have not only low income but they also lack access to basic needs such as education, health, clean drinking water and proper sanitation. The latter undermines and limits their capabilities and their opportunities to secure employment, results in their social exclusion and exposes them to

exogenous shocks. Then the vicious cycle of poverty is accentuated when government structures exclude the most vulnerable from the decision making process. Poverty in Pakistan was reported at 31.8%, which comprises of 22.39% urban and 38.65% rural population in the country. The major objectives of micro credit schemes are: (1) to stop exploitation of the poor caused by expensive informal credit; (2) to provide small loans to poor people at relatively lower cost as compared to accessible informal loans; (3) to finance economically and socially viable projects those cannot be financed otherwise; (4) to empower women within households as decision makers and in society through active economic participation; (5) to create maximum employment opportunities; (6) to create self sufficient and self-employed people and the most importantly; and (7) to reduce poverty, accelerate growth and improve the living standards on sustainable basis (First Quarterly Report for FY05 on Role of micro credit in poverty alleviation). What then are the major objectives of micro-credit in the Kenyan context? Despite the popularity of micro-credit as a poverty reduction mechanism, there is very little evidence indicating a real positive net effect on poverty reduction (Mosley and Hulme, 1998, Wright and Dondo, 2001).

2.3.2 Challenges faced by micro-finance institutions in Kenya and other countries

There are many problems that constrain efforts of micro-finance institutions and SACCOs and limit their ability to enhance growth of financial services to micro and small enterprises and these challenges include but are not limited to:-

Legal and Regulatory Framework

While regulation is important for ensuring that players maintain acceptable standards, the existing legal and regulatory framework inhibits MSEs from accessing financial services. The present framework basically was designed to cater for a formal financial sector and does not recognize the peculiar circumstances and methodologies required to deliver credit and inance to MSEs. The documentation requirements are designed to focus on risks associated

with traditional banking practices, assessing the value and reliability of collateral, determining financial stability of the borrower and avoiding the risk of making insider lending, as well as single large loans. A noteworthy weakness in the regulatory framework is the limitation it

imposes on micro finance institutions with respect to mobilization of savings. Under the current regulatory framework, most micro finance institutions are unable to reach a large number of MSEs.

Reluctance by Commercial Banks to serve MSF. Sector

Commercial banks operate purely on commercial basis and have therefore been reluctant to lend to the MSE sector. This is because MSE borrowers seldom have any credit history or marketable assets to use as collateral. While innovative methodologies for lending to the sector have emerged in the recent past, existing banking regulations do not encourage borrowers whose characteristics are substantially different from those of typical financial institutions. Reflecting these considerations, only few financial institutions have endeavoured to provide inancial services to MSEs.

ack of information about the potential of the MSE sector and its unique attributes has partly imited the sector's access to credit from the formal financial sector. Insufficient information has affected accessibility of MSEs to financial services at three levels: policy, support institutions and the MSEs themselves. In the past, policies and strategies designed to increase credit and finance to the MSE sector have been formulated in the absence of reliable information on "best practices" methodologies, data on the magnitude of the MSE sector, tharacteristics of its operators and the factors influencing growth and dynamics of the industry.

Diversity in Institutional Form

MFIs are licensed under eight different Acts of parliament namely; the Non Governmental Drganizations Co-ordination Act, Companies Act(for companies limited by guarantee) Trust Act, Trustees (Perpetual Succession) Act, Societies Act, Co-operative Societies Act, Act, Trustees (Perpetual Succession) Banking Act, and the Kenya Post Office Companies Act (for companies limited by shares) Banking Act, and the Kenya Post Office Savings Bank Act.

Some of the above forms of registration do not address issues regarding ownership, governance and accountability. They have also contributed to the poor performance and eventual demise of nany MFIs. The introduction of a regulatory framework for MFIs requires them to have a more

cceptable form of registration that clearly delineates the responsibilities of owners, directors nd management.

nadequate Governance and Management

he capacity to effectively govern and manage MFIs is yet another factor that impedes the ector's development. Any individual or institution can easily set up an MFI, leaving the urden of due diligence to the donors that fund the institution. Some of the donors however do of have adequate capacity. As a result, the industry has been made susceptible to unscrupulous perators who give micro finance a bad name. This has led to waste of resources and at times as of client's money. Furthermore, lack of clear ownership structure has led to poor overnance and failure of many MFIs. Finance and banking requires sound management gardless of the size of transactions. Poor management of financial institutions not only affects e institutions in question but also the economy as a whole.

mited Outreach

FIs, in Kenya, and Africa at large, have very limited outreach compared with those in other runtries. Based on National MSE Baseline Survey carried out in 1999/2000, there were about 10 formal organizations providing financial services to the poor. The number of the poor they e reaching is however relatively small. The major micro finance institutions providing credit MSEs had 97, 329 active clients with a loan portfolio of shs1.3 billion in 2001.

bere were a total of 117,647 active savers (voluntary and forced) with savings totaling Kshs million at the end of 2001. The MFIs in Kenya therefore serve a limited number of people d yet one of the principles of micro finance is to serve a large number of clients. Serving a genumber of people is necessary for both financial viability and developmental impact.

any reasons, such as inappropriate lending and savings technologies, management capacity, ltural norms and set -up and lack of enabling legal and regulatory framework, account for the voutreach. MFIs must come up with a solution to this predicament for micro finance to ive.

imited Access to Funds

The shrinking donor funds are today the only source of funding for many MFIs. Moreover, most donors funding come in bits, which make it difficult for MFIs to plan effectively. Although some MFIs put to use deposits collected from their clients, this is not a common practice. The law prohibits institutions from taking public deposits unless they are licensed under the Banking Act.

Related to the access to funds is the impediment to developing new products, particularly savings products. As mentioned earlier, savings products are not only important as a source of funds to MFIs but more so as a service in greater demand than credit. Again, regulatory provisions constraining MFIs from taking deposits hinder this development.

There is a growing body of literature on micro-finance and its impact on poverty (Chowdhury, 2009). However, there are considerable difficulties in generalizing from the findings of these studies owing to the different methodologies used, problems in disentangling the effects of micro-finance from other effects on incomes, and the variety of institutional structures involved. A recent survey summarized these difficulties as follows:-

There are many stories of the transformative effect of micro-finance on individual borrowers but until recently, there has been surprisingly little rigorous research that attempts to isolate the impact of micro-finance from other factors, or to identify how different approaches to microfinance change outcomes.

In terms of poverty reduction, two key questions have been raised: first, to what extent has micro-finance made a lasting difference in bringing households out of poverty on a permanent basis?, second, to what extent do micro-finance programmes reach the "core poor" and not just the better off among the poor? With the above two questions, the researcher adds a third Question of "if micro-finance does not reach the poor, what are the hindering factors? There is a gap on this, which need to be filled (Centre for Global Development, 2007).

2.3.3 Innovativeness in micro-finance institutions

According to Koen Rossel-Cambier (2008) in a research on "Combined Micro-Finance" realized that in the last ten years, one of the most remarkable revolutions that has happened in the micro-finance thinking and practice is the change from a focus on a credit mono-product to 1 full array of financial services, and from a target of micro-enterprises to the broader market of ow income households, including both business and family needs (Murdoch, 2004). Initially, nicro-finance was called together with micro-credit, and lending was the focus (Rhyne and Itero, 2006). The transition from micro-credit to micro-finance has brought a change outlook, growing realization that low-income households can profit through access to a broader set of inancial services than just credit (Armendariz de Aghion and Morduch, 2005).

he new approach to micro-finance includes the supply of loans, savings and other basic nancial services to the poor (Helms, 2006). People living in poverty, like everyone else, need diverse range of financial instruments to run their businesses, build assets, stabilize onsumption, and shield themselves against risks. Financial services needed by the poor clude working capital loans, consumer credit, savings, pensions, insurance, and money ansfer services.

ne can distinguish three major service areas in micro-finance delivery: micro-credit, microvings and micro-insurance products. Micro-credit is the extension of very small loans (microans) to the unemployed, to poor entrepreneurs and to others living in poverty who are not insidered bankable (Labie, 1998; Helms, 2006). These individuals lack collateral, steady aployment and a verifiable credit history and therefore cannot meet even the most minimal lalifications to gain access to traditional credit. Micro-credit organizations offer different kind products such as housing and home improvement loans, education loans, consumer loans, or siness loans for working and fixed capital, agriculture or leasing. Lending can be delivered lividually or through groups (groups lending) and products can be differentiated in function collateral, repayment installments and other lending methodologies (Crijns and all, 2006).

e need to save may be more urgent for the poor than for the better-off (Hirschland,

05). Micro-savings services go hand in hand with the supply of deposit and payment Oducts such as current accounts, small-scale investment funds, money transfer services luding remittances and various bill payment services. A distinction can be made between igh" and "low frequency" saving. High frequency saving intends to fund short-term investment and to smooth consumption from month to month or from season to season, whereas low-frequency saving is more steady and deals with the long-term accumulation of capital during a person's life (Armendariz de Aghion and Morduch, 2005).

Micro-insurance is the protection of low-income people against specific perils in exchange for regular monetary payments (premiums) proportionate to the likelihood and cost of the risk nvolved (Latortue, 2003). As with all insurance, risk pooling allows many individuals or groups to share the costs of a risky event (Atim, 2000).

Micro-insurance can be different depending on the insured event (life, health, age, accident, credit or property), payment mechanisms or organizational features (Churchill, 2006; ILO STEP, 2002; Dror and Preker, 2002). Combined micro-finance (CMF) can be described as the combination in the supply of one of the three described product areas -loans, insurance or savings- to the poor in order to deliver a more comprehensive package of service to clients.

In Benin and Burkina Faso for example, certain micro-credit institutions have developed their Dwn micro-insurance products, whereas others focus only on the distribution and work together with an existing insurance company for calculating and managing the risk (outsourcing). Another example is that an existing insurance company develops and offers its own combined micro-finance product (Labie and all, 2007). The strength of a micro-finance institution is often passed on its close relationship with clients and distribution coverage within a geographic region. The strength of an insurance company is its capacity to identify and manage risks related to insurance products.

Participants in the second High Level Meeting on Micro-finance (CGAP, 2006) agreed on a common action plan outlined in a Joint Memorandum, and endorsed five key elements of effectiveness for assessing and benchmarking performance. These are strategic clarity and coherence, strong staff capacity, accountability for results, relevant knowledge management appropriate instruments. Bringing in new dimensions to the micro-finance delivery and appropriate instruments. Bringing in new dimensions to the micro-finance delivery and appropriate instruments to promote diversity and creativity and a coherent approach, which challenges donor agencies to promote diversity and creativity and a coherent approach, which

evelopment agencies should be aware of their organizational limits and specific added value. is not only their mission or technical capacity which determine their effectiveness. Most ften parameters related to their organizational functioning and procurement impact the way hey effectively support combined micro-finance. This is especially true, when we observe the introduction of new, private investors in the micro-finance sector. These institutions are not supported by public funds—mostly intended for poverty alleviation—but are interested in the micro-finance sector because they see this as a way to invest in the informal economy and altimately develop profits and strategic market outreach.

Efficiency in microfinance is a question of how well an MFI allocates inputs (such as assets, staff and subsidies) to produce the maximum output such as number of loans, financial self-sufficiency and poverty outreach (Balkenhol, 2007). Efficiency of micro-finance schemes may depend on different external variables such as its geographical location, the legal context, the way products are delivered, the level of subsidies and human resource capacities. Combining nsurance with credit schemes has to take into account these elements and -to a large extent- the change of efficiency by introducing CMF will depend on its compatibility with these factors.

Vorld Bank (Micro credit Summit, 1997) classified the micro-credit programme in Bangladesh s one of the most effective anti-poverty tools for the poorest. The programme extends small oans to unemployed poor people that are not bankable. These individuals lack collateral, stable imployment and therefore cannot meet even the most minimum qualifications to gain access to imployment and therefore cannot meet even the most minimum qualifications to gain access to imployment and therefore cannot meet even the most minimum qualifications to gain access to imployment and therefore cannot meet even the most minimum qualifications to gain access to imployment and the poor, strong from the weak, haves from the ontrive in a manner that it separates the rich from the poor, strong from the weak, haves from ontrive in a manner that it separates the rich from the poor, strong from the weak, haves from ontrive in a manner that it separates the rich from the poor, strong from the weak, haves from ontrive in a manner that it separates the rich from the poor, strong from the weak, haves from ontrive in a manner that it separates the rich from the poor, strong from the weak, haves from ontrive in a manner that it separates the rich from the poor, strong from the weak, haves from ontrive in a manner that it separates the rich from the poor, strong from the weak, haves from ontrive in a manner that it separates the rich from the poor, strong from the weak, haves from ontrive in a manner that it separates the rich from the poor, strong from the weak, haves from ontrive in a manner that it separates the rich from the poor, strong from the weak, haves from ontrive in a manner that it separates the rich from the poor, strong from the weak, haves from ontrive in a manner that it separates the rich from the poor, strong from the weak, haves from ontrive in a manner that it separates the rich from the poor, strong from the weak, haves from ontrive in a manner that it separates the rich from the poor, strong from the weak, haves from ontrive

Analyses show that public institutions' micro-credit is not available during the whole year, but periodically in accordance with the institution's annual funding programme. It is not possible to ely on whether and when it will be provided. The procedure for applying is rather complicated and centralized, with a small or no influence of the local institutions on decision making process. Except of the Serbian National Employment Service, which has branches all around he country, other institutions are out of borrower's living places. The credit purpose is strictly letermined and usually is not compatible with the applicants' needs. Advisory service is low and rather limited on formal requirements regarding the application process. Caused by centralized procedure, the costs are disproportionably high. Nevertheless, the credit price is subsidized below the inflation rate, and therefore is highly affordable.

On the other hand, micro loans provided by private sector are highly available – credit supply is high and always present. The net of micro-credit institution's branches is rather dense and erritory is covered well. In order to apply for a micro loan a client is obligated to be a bank's commitment. Some banks give technical support in cash-flow analyses and business plan levelopment, which is the necessity for risk assessment, but there is a lack in overall advisory levelopment, which is the necessity for risk assessment unaffordable – interest rate is lervice. Micro-credit provided by the private sector is rather unaffordable – interest rate is above the profit margin.

2.4 Conceptual Framework

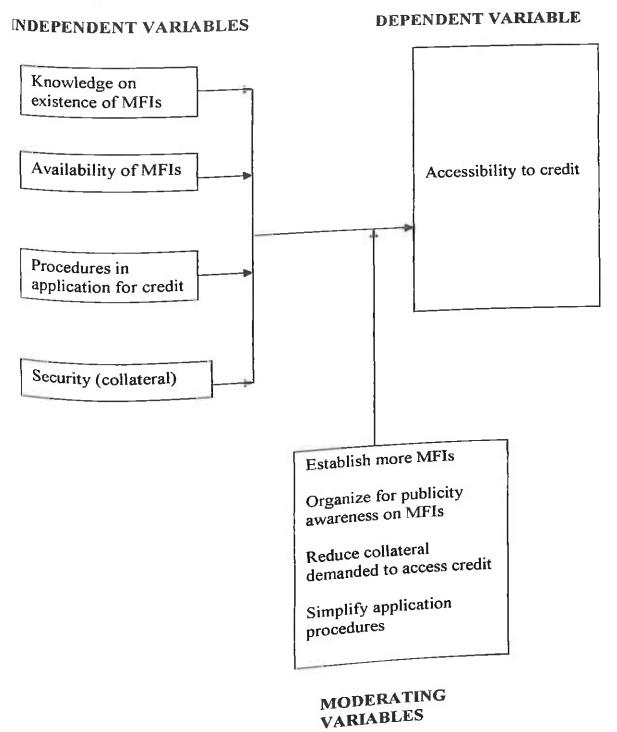


Figure 1: Factors influencing accessibility to credit by the poor in Kinango District

2.4.1 Brief explanation of the variables in the conceptual framework

Accessibility to credit from Micro-finance Institutions by the poor is influenced by the ollowing factors:-

- Collateral or security-availability of collateral will enhance access to credit. l.
- Knowledge on existence of MFIs will increase the chances of getting credit. 2.
- Availability of MFIS in an area increases the chances of the poor getting credit. Ì,
- Application procedures, if simple, increases the chances of getting credit as the poor will ŀ. be motivated to apply.

n the absence of the above, then it is recommended that the following be done:-

- 1. Establish more MFIs.
- Create awareness on the existence of MFIs. 2.
- Reduce collateral demanded to access credit. 3.
- Simplify application procedures. 4.

4.5: Summary of literature

This chapter covers a review of a wide range of literature touching on various aspects of the tudy topic. The chapter begins with an introductory section which touches on a global Derspective of the problem of poverty under investigation and how it has continued to increase n the midst of Micro-finance institutions. The section also touches on the Kenyan situation vith regards to increased poverty and accessibility to credit by the poor from Micro-finance nstitutions. This chapter also covers literature on the historical development of Micro-finance nstitutions (MFIs) globally and also in Kenya as tools for poverty alleviation. The spread of VIFIs to Africa and to Kenya has also been covered in this chapter. Also reviewed in this hapter was literature on various studies done in different countries and in Kenya on the hallenges of poverty and strategies that have been developed over time. Lastly the chapter overs a review of literature on how different researchers and writers view as the ways of ackling poverty through increased access to credit from MFls.

CHAPTER THREE RESEARCH METHODOLOGY

3.1 Introduction

This study was carried out in the four divisions of Kinango District in Coast Province of Kenya. The target population comprised residents living in the four divisions of the district. By ising purposive sampling method, an appropriate sample for the study was identified. This hapter outlines the different methods used in the research study and the related research lesign. It shows the data collected, the data collection instruments, data presentation and malysis techniques, the limitations and delimitations of the study.

n this study, both primary and secondary data were collected. The primary data was collected hrough the use of questionnaires, observations and direct interviews with key informants. Administration of data was by an enumerator who is used to doing such type of work and had eceived training before the data collection exercise The data collected was both qualitative and luantitative. The data was then analyzed using Statistical Packages for the Social Sciences SPSS), a software computer package.

The research design was a survey study conducted in Kinango District to determine factors that nhibit the poor from accessing credit from Micro-finance institutions. This involved stablishing the target population and using random and purposive sampling which is of two ypes: judgment sampling and quota sampling. The researcher used random and judgment ampling This sampling involves the choice of subjects who are most advantageously placed or in the best position to provide the information required. This sampling method helped to letermine the study sample. The collected data comprised secondary data from relevant iterature and primary data obtained from the sampled population through the use of luestionnaires, observations and direct interviews with key informants.

3.3 Target population

Kinango District is estimated to have a total population of 230,224 by the year 2010 as per table 1.2 above. It is also estimated to have a total adult population of 109,434 by the same year 2010. This was the productive age group that was of interest to the study. Of the total adult population, 65% (71,132) are considered poor. This is the population that lives below the poverty line. The study population was the poor, that was, the 65% of the adult population targeted by micro-finance institutions in Kinango District, distributed in all the four divisions namely: Kinango, Ndavaya, Kasemeni and Samburu. The accessible population for the study consisted of the poor living in the four divisions.

3.4 Sample size and sampling procedure

The sample study for the survey was 200 respondents. This sample size was able to give representative information on the district. Amina Mushtaq (2008) in her survey on the role of micro-credit in poverty alleviation used a similar sample size of 200 respondents distributed in four different areas of the study. Such a sample size generated reliable information that was useful to this study. The researcher used purposive sampling which is a type of non probability sampling in which the elements in the population do not have any probability attached to their being chosen as sample subjects. Purposive sampling confines to specific type of people who can provide the desired information, either because they are the ones who have it, or confirm to some criteria set by the researcher. Purposive sampling is of two types: judgment sampling and quota sampling. The researcher used judgment sampling. This sampling involved the choice of subjects who were most advantageously placed or in the best position to provide the information required. These were people experiencing micro-credit or had experienced microcredit so they could better tell what impact micro-credit has or had on their living standard. Better comparison could be made of their living standard before and after utilization of microcredit. This sample design was used by Amina Mushtaq (2008) in her research on Role of micro-credit in poverty alleviation. The researcher selected those people who had either succeeded in accessing credit or failed to access credit due to one reason or another and those aware of existence of micro-finance institutions. The researcher also used random sampling to

identify those aware of existence of MFIs as a tool for poverty alleviation. 50 respondents were selected per division which gave a total of 200 respondents.

3.5 Research instruments

The study used a questionnaire as a principal tool for collection of primary data from the field. There was Focus Group Discussions with key officials and members of Community Based Organizations (CBOs). Review of relevant documents on poverty and Micro-finance nstitutions which included documented literature, journals and research by other people on the opic was done. Observation was also used where applicable which added to the validity of some of the information given by respondents.

3.5.1 Validity of instruments

To establish the validity of the instruments and therefore the validity of the data collected, a pilot study was done on 15 respondents using the same questionnaire. The pilot study was nimed at testing the clarity of questions as set out in the questionnaire and check out if espondents understood them as what the researcher meant. This pre-test was repeated three imes until the researcher and team were sure that the questions were clearly set and had similar neaning. The 15 respondents used in the pilot study were not included in the study to avoid Dias. The questionnaire was a valid tool as it gave an opportunity to the researcher to interact with respondents in the process of administering questionnaires. As the researcher moved from one place to the next, was able to make observation of the conditions on the ground and ompare them with the written data on the questionnaires.

The questionnaire is the most used tool in research and has been used by many researchers. The luestionnaire as a data collection tool helped the researcher to gather structured data from the ¹⁰⁰ respondents. The pre-test done on 15 respondents ensured that the questionnaire was Inderstandable and able to collect unbiased data from the field. Amina (2008) in her research In the role of micro-credit in poverty alleviation used questionnaires and observations to follect primary data. She was able to get reliable data that enabled her to analyze the situation is it was that time and the findings of the research can be relied on.

3.6 Data collection procedures and techniques

The survey process began with designing the questionnaire, a principal tool for the survey and raining one Data Collection Assistant on how to obtain and record data. The training further lealt with how to enter and relate with the community. Before commencement of the exercise, he researcher paid a courtesy call to the Kinango District Commissioner to share the objectives of the survey and seek official authority to collect data in the district. The District Commissioner was very supportive and wrote an authority letter allowing the researcher to collect the needed data. In order for the researcher to collect meaningful and biased free data, luestionnaires, interviews and observations were used. Review of relevant documents on Poverty and Micro-finance institutions which included documented literature, journals and esearch by other people on the topic was done. This methodology and data collection echniques were used by Pitamber S. (2003) in the research on factors impeding the poverty 'eduction capacity of micro-credit done in Malawi and Ethiopia

The collected data from the field was entered manually into electronic form using Statistical Package for Social Sciences (SPSS). The same package was used to analyze data. Frequencies were run and measures of associations/relationships among variables determined. Microsoft *xcel software was used to present findings in tables.

The research study followed the ethical principles of research. The purpose and objectives of he research study was explained to each respondent before actual interview started. Privacy Juring interviews was observed by ensuring that one respondent was interviewed at a time **Cept during focus group discussions. Name and identity of individuals had to be concealed. All the comments and opinions expressed during the survey were quoted with permission.

3.9 Operational definition of variables

Variable	Instrument used	Indicators	Tools of analysis
Independent variables Lack of security	Questionnaire	Low number of poor accessing credit	Statistical Package for Social Sciences was used to analyze
Lack of knowledge of existence of MFIs	Questionnaire	Awareness level of the poor on existence of MFIs	data collected using questionnaires Data collected from interviews was
^{Inadequate} availability of MFIs	Questionnaire	Availability and actual number of MFIs in Kinango District	entered manually and tabulated. Microsoft excel was then used to present information into tables for easy
Long procedures in application for credit	Questionnaire	The actual procedures followed when applying for credit	interpretation
Dependent variable Accessibility to credit by the poor	Questionnaire desk study interviews	Proportion of the poor accessing credit from MFIs	Statistical Package for Social Sciences (SPSS) was used to analyze data collected through questionnaires. Data collected from interviews was entered manually and tabulated.

CHAPTER FOUR

DATA ANALYSIS, PRESENTATION AND INTERPRETATION

4.1 Introduction.

The research study was conducted in the four Divisions that make Kinango District, namely Kinango, Ndavaya, Kasemeni and Samburu. The data was collected through questionnaires, face to face interviews and observations. The broad objective of the study was an evaluation of the factors that influence access to credit from Micro-finance institutions in Kinango District. From the pilot study to pre-test the instruments, there was no change made in the data collection instruments, and that those piloted were not included in the study to avoid bias.

4.2 Response return rate

A total of 200 questionnaires were administered to randomly selected respondents in the four Divisions of Kinango District targeting 50 respondents per division. The number of respondents varied from one division to another. The actual number of respondents reached per division is shown in table 4.1 below.

Table 4.1: Response return rate per division

Table 4.1: Respe	onse return rate per division	Actual number of	Percentage
Division	Targeted number of	respondents reached	
2-0	respondents	78	39
Samburu	50	58	29
K_{inango}	50	39	19.5
Ndavaya	50	25	12.5
K _{asemeni}	50	200	100
r _{otal}	200		

The analysis for the above table is that Samburu and Kinango Divisions are more accessible in of transport. Samburu Trading Centre, the headquarters of the division is on the Mombasa-Nairobi highway. It also hosts other trading centres like Taru and Mackinnon Road. Kinango Division hosts the headquarters of Kinango District. Due to their accessibility, most MFIs easily reach these places and have established offices there. For instance Yehu has an

office at Samburu and others have agents there. At Kinango, most of the MFIs working in the district have either offices or agents. This scenario leads to these two places to have more people being members of MFIs or more aware of their existence. It was also easier for the researcher to reach to these places than the others, hence the higher number of respondents.

The other reasons are the high poverty indices in Samburu and Kinango Divisions. Samburu Division leads in poverty followed by Kinango, Ndavaya and Kasemeni. They are therefore targeted by MFIs and were the only hope for the community, hence their large membership in them

4.3 Respondents' profile and analysis.

Respondents included those employed in public and private sectors, self employed and house wives. Table 4.2 below gives an analysis of the respondents.

Table 4.2. Occupation of respondents

Table 4.2: Occupation of respons	Proportion percentag	
Occupation	Respondents	45.5
Business	91	
Farmer	29	14.5
House wife	21	10.5
Teacher	17	8.5 8.5
Civil servant	17	3.0
Chief	6	2.0
Cook	4	1.5
Community Health Worker	3	1.5
Agricultural officer	3	1.0
astor	2	1.0
Student	2	1.0
Accountant	2	0.5
Conductor	1	0.5
Salesman	1	0.5
Catechist	1	100
rotal	200	

The analysis for the above table is that MFIs target everyone and the research team was able to each a cross-section of respondents in different professions. The highest number of espondents reached was business people, followed by farmers and house-wives. This could suggest that most of those who access credit are usually those with established business. It ame out clearly that MFIs target those with business as they do not give starter-up credit. The armers could means doing farming as a business as was the case at Mackinnon Road where hey do horticultural farming through the use of irrigation from the main Mzima Spring Pipe ~ine.

1.4 Analysis of the questionnaires.

1.4.1: Respondents' knowledge level on existence of MFIs

The background part of the question was designed to establish the respondents' level of wareness on the existence of MFIs in Kinango District. Accessibility to credit is dependent on he availability of MFIs and awareness of their existence. This increases the chances of ccessibility to credit. When the respondents were asked to indicate whether they were aware of existence of MFIs within their areas, 90.5% responded yes as illustrated in table 4.3 below.

Table 4.3: Respondents' knowledge level on existence of MFIs

Table 4.3: Respondents' knowledge level on ca	o Factor percentage
actor Yes	90.5
Iware of any MFI 181	

his means that most of the people in Kinango District are aware of the existence of MFIs, neaning that the MFIs working in the district have strategies of marketing themselves to the Ommunity. This was evident by the offices that have been opened or agents that move from he place to another within the district. For instance, Kenya Women Finance Trust, Yehu and Iga Khan Foundation have full-time staff for this work and have means of transport at their isposal. This could be the reason as to why Kenya Women Finance Trust was the most known 1 the district as indicated in table 4.4 and had the highest number of clients as shown in table 6.

4.4.2: The number of MFIs working in Kinango District

The background to this question was not only for the respondents to indicate their awareness but also be able to name MFIs that work in the district. This information was important because it would then be compared with their membership to MFIs. When asked to name the microfinance institutions that they are aware of, they were able to name 23 MFIs as shown in table 4.4 below.

Table 4.4: Names of MFIs working in Kinango District.

Name of MFI		Yes	No	Factor percentage
Kenya	Women	85	115	42.5
Finance Trust				172
Yehu		80	120	40
K-Rep		58	142	29
Faulu Kenya		32	168	16
Aga Khan		30	170	15
Kadet		15	185	7.5
	internal	13	187	6,5
ending com	munities			3,0
(SILC)		_	195	2.5
amily Care	nterfaith	5 3	197	1.5
Council of	Clerics			
CICC)			198	1
^{lamii} Bora Chirahu Yout	h Group	2 2	198	1
Pavings and cre			198	1
quity Bank		2	198	1
riends for life	;	2	198	1
Glifi Teachers Milango		2 2	198	1

Services

Actionaid	1	199	0.5
Awaluphamba Sacco	1	199	0.5
Benters Group	1	199	0.5
Swale Teachers Sacco	1	199	0.5
aru Meat Goat Kiosk	1	199	0.5
outh Enterprise Fund	I	199	0.5
Vomen Enterprise	I	199	0.5
und			
wale Sales	1	199	0.5

espite the fact that most of the respondents were aware of the existence of MFIs in the strict, most of them did not know the names of those MFIs. They were able to name only 23 FIs. The reason for this could be due to the low level of interaction between the respondents d the MFIs working in the district. It is only 71 out of the 200 respondents who indicated that by were members to some of the MFIs named. The other reason could be because most of the offices being outside the district. It is the officers of these MFIs who visit the district from her Mombasa or Mariakani to transact business.

ked further if they were members to some of the MFIs mentioned above, only 35.5% (71 pondents) said yes as indicated in the table below.

ble 4.5: Respondents' level of membership in MFIs

ble 4.5: Respond	lents' level of mem.			Factor
ctor	Yes	No	No response	percentage
mber of MFI	71	98	31	35.5

spite the high level of awareness on the existence and availability MFIs, most of the bondents were not members of MFIs. The reasons could be the strict conditions or different that one has to fulfill to become a member which ranged from joining a group, unrements that one has to fulfill to become a member which ranged from joining a group, ment of membership fee, attending regular meetings, saving regularly which the poor may

not have time as they are busy looking for basic needs for their families. Most MFIs target women only which automatically blocked men from becoming members.

The researcher further wanted to know the names of the MFIs in which they were members. They responded as shown in table 4.6.

able 4.6: Names of MFIs in which respondents are members.

lame of MFI	Yes	No	Factor Percentages
1ember of Kenya	28	43	39.4
Vomen Finance Trust			
KWFT)			
1ember of Yehu	22	49	30.9
lember of K- Rep	12	59	16.9
lember of Aga Khan	11	60	15.4
lember of Savings	8	63	11.3
d internal lending			
ommunities (SILC)			5.6
ember of Kadet	4	67	
ember of Kilifi	3	68	4.2
achers Sacco		69	2.8
ember of Faulu	2	09	
nya		70	1.4
ember of Family	1	70	
іге		70	1.4
ember of Taru Meat	1	70	
oat Kiosk			

is clear that the more an MFI was known the more members it got. For example, Kenya omen Finance Trust (KWFT), which was the most known in Kinango District, had the the thest number of members as shown in table 4.6. Therefore MFIs need to have a very clear relating strategy if it has to get members for its prosperity.

Asked to give reasons as to why they chose to register with the above MFIs, they gave the following reasons as shown in table 4.7.

Table 4.7: Reasons behind respondents' choice of MFIs.

Reasons	Frequency	Percentage
Friendly loan procedures	11	11.5
	11	11.5
Target women only	7	7.3
Friendly interest rates	6	6.3
Quick services	5	5.2
Conducive terms	5	5.2
Reach out to rural areas	5	5.2
The only MFI in the area	4	4.2
Varied loan products	4	4.2
Owned by community	4	4.2
Good policies	4	4.2
Friendly repayment period	3	3.1
Flexible loan repayment	3	3.1
Gender inclusive	3	3.1
Members share profits	2	2.1
Encourage small savings e.g	2	
Ksh 20.	2	2.1
Large membership countrywide	2	2.1
Ready to work with the poor	2	2.1
Trust.	2	2.1
Automatic after joining ministry	2	
iob	1	1.0
Sense of belonging	1	
Contribute my shares and can	1	
withdraw and take my money.	1	1.0

nembers. Fotal	95	100
Waive loans to deceased	1	1.0
Well organized	1	1.0
Affordable minimum savings	1	1.0
savings are insured	1	1.0
ow registration e g Ksh 100	1	1.0
Frainings are offered	1	1.0
Good awareness/Sensitization	1	1.0

from the above it is clear that clients are attracted to MFIs that understood their situation and vere more friendly in their transactions of business. The more attractive the policies were, the nore the clients they attracted to those MFIs and the higher business transactions were.

For the respondents who were aware of the existence of MFIs but not members of any, gave easons as shown in the table 4.8 below.

Table 4.8: Reasons behind some respondents not being members of MFIs.

Table 4.8: Reasons behind some response		Percentage
Page	Frequency	
Reason	22	14.9
MFIs conditions strict	13	8.8
ligh interest rates	12	8.1
lot enlightened on MFIs	11	7.4
arget women only	8	5.4
lember of others	8	5.4
o time to attend meetings	8	5.4
ear of what is already happening		
registered members	7	4.7
AFIs target those in groups	7	4.7
AFIs exploit the poor	5	3.4
Amount given too little	5	3.4
short repayment period		

C1 4-614	4	2.7
Fear consequences of loan default	4	2.7
Target those in business	3	2.0
Not yet registered as a member		2.0
Not interested	3	2.0
Cannot meet MFIs conditions	3	1.3
ear losing cash through MFIs	2	1.3
Victim of DECI)		1.2
Meeting hours not convenient	2	1.3
Conflict in MFIs groups	2	1.3
VIFIs milk the community of its	2	1.3
ash through high interest rates		1.3
Not owned by the community	2	1.3
No regular income	2	
VIFIs pocket all profits	2	1.3
Person being new in the area	1	0.6
Concentrating with studies	1	0.6
still familiarizing with MFIs goals	1	0.6
-ow business opportunity in the	1	0.6
ırea	Store In	0.6
No identity card	1	0.6
Only for the unemployed	1	0.6
-ack of skills on entrepreneurship	1	
and MFIs do not train on this		0.6
VIFIs do not target the poor and	1	5.5
lliterate	1	0.6
Unclear procedures	1	0.6
Pastors not allowed to be members	- 1	
of MFIs	147	100
Total		

It was the strictness of MFIs that dissuaded respondents to join MFIs. The unclear procedures, the fact that MFIs pocket all the profits and that MFIs target those in business, left many respondents de-motivated to become members of MFIs. The is a challenge to MFIs to come up with better recruitment procedure if MFIs have to continue being tools for poverty alleviation for the poor.

According to the researcher, accessing credit starts by one having the required qualifications to be a member of a MFI. These qualifications can be classified into 3 categories. These categories are age, sex and occupation. When the respondents were asked to indicate the membership criteria in the MFIs in which they were members, they answered as follows:-

Table 4.9: Responses in terms of age

.9: Responses in terms	Frequency	Percentage
Age	40	20
28-32		19.5
38-42	39	15.5
33-37	31	12.5
23-27	25	11
43-47	22	7.5
48-52	15	
	8	4
18-22	8	4
53-57	8	4
58-62	2	1
63-67	1	0.5
68-72	1	0.5
98-102	0	0
73-77	0	0
78-82	0	0
83-87	0	0
88-92		0
93-97	0	100
Total	200	

The table above clearly indicates that for one to be a member of a MFI, he/she must have ttained the minimum age of 18 years. This is the age according to which a Kenyan is onsidered an adult and qualifies for issuance of a national identity card. This is the reason as to vhy possession of an identity card was mentioned as one of the qualifications for a loan. Therefore, membership to MFIs was open to anyone who had attained the age of 18 years and lad a national identity card. The above table shows that majority of those who were active in MFIs were in the age of 28 and 52 years. The researcher concludes that membership to MFIs vas made up of mostly people in the productive age group.

Table 4.10: Responses in terms of sex

Tolds, 4 40. There appear in ferms Of SCA			
Table 4.10: Responses in terms	Frequency	Percentage	
Criteria	12	62.3	
oth sex	43	34.8	
emale only	24	2.9	
Male only	2	100	
Total	69		
viai			

It is clear from the table above that most MFIs target women. There are women specific MFIs like Kenya Women Finance Trust. Even those which are gender inclusive still emphasize on women. As a result most of the members of MFIs were women. Women were more trustworthy and liked borrowing as a group. The study was able to identify only one MFI that targeted men only. This was a very new MFI that its survival is yet to be tested over time.

Table 4.11: Responses in terms of occupation

Table 4.11: Responses in terms of occupation		Percentage	
	Frequency		
Criteria	25	60.9	
Those with business	14	34.1	
Both employed and			
unemployed	2	4.8	
Those with some income	41	100	
Total			

The above table shows that those targeted by MFIs are those with businesses. These were people who had established businesses which were assessed to verify their viability whenever they applied for credit. The employed stood a better chance of becoming members and eventually access credit because they had a source of regular income which formed a basis of their personal savings. Those with incomes from whatever source had also chances of becoming members of MFIs. What is very critical is a source of regular income for security.

The researcher was interested to know the length of time the respondents had been members in the various MFIs. Their responses are shown in table 4.12.

Table 4.12: Length of respondents' membership in MFIs.

1.12: Length of respo-	Frequency	Percentage
No. of years	Frequency	27.7
	20	21.1
2	12	16.6
1	12	166
•	12	16.6
3	10	13.8
4	10	11.1
	8	11.1
5	4	5.5
10	4	4.1
10	3	4.1
7		2.7
	2	1.3
6	1	1.3
8		100
	72	
Total		

From the table above, it is clear that the number of membership is higher in the first few years Of joining MFIs. Year 1 to 4 indicates a higher number of memberships to MFIs, but from year 5 onwards, the number drops. This could be due to the excitement people got when MFIs were introduced in the area. As the years went by, the members started feeling the reality of MFIs as they transacted business with them. Most of them failed to get loans as they could not meet the conditions set by MFIs. To some of those who accessed credit, their dream of moving out of Poverty were not realized and ended up losing even the little that they had saved that made them even more miserable than they were found. This is what led Nirmalya Biswas to say that

nicro-finance model has been touted as a means of poverty alleviation but is in fact another neans to exploit the poor. This led to the drop in membership.

The researcher was interested to know the number of times the respondents had accessed credit within the duration they have been members in various MFIs. They responded as shown in able 4.13.

Table 4.13: Number of times respondents have accessed credit

	Frequency	Percentage
No. of times	Frequency	28.5
	18	28.3
1	1.6	25.4
3	16	
3	13	20.6
2		12.7
	8	
4	2	3.1
5	2	3.1
5	2	3.1
6		3.1
	2	1.6
7	1	1.5
8	<u>-</u>	1.5
· ·	1	
9	(2	100
Total	63	

The table above shows that in the first 3 years application for credit and accessibility was high as clients hoped that MFIs would remove them out of poverty. The experience of repaying loans within a very period of time (most of them 12 months maximum) and the absence of grace period, impacted negatively to most of the clients. For those who defaulted, may lost their assets and savings. This could also have made some of their guarantors lose their savings in the process of bailing out their fellow members. This has led to conflicts in groups and disintegration of some of the groups. This contributed to the drop in the accessibility to credit as members dropped out of MFIs.

1.4.3: Procedures followed when applying for credit

The background to this question is to understand the process clients have to go through to get redit. The procedures can motivate or discourage clients from applying for credit. This nformation was important because later it can be compared with MFIs in which respondents shoose to register as members. When respondents were asked to state the procedures they ollow when applying for a loan/credit, they responded as shown in the table 4.14 below.

Table 4.14: Procedures for loan application

Table 4.14: Procedures for loan app	Frequency	Percentage
rocedure	55	29.7
ill a loan application form		19.4
Apply through the group	36	15.6
Juarantors to sign application	29	15.0
orm		9.7
ertification by area	18	9.1
hief/Lawyer	16	8.6
Recommendation by loan	16	•
ommittee/Loan approval	10	5.4
ay insurance fee/Pay loan	10	
pplication fee	8	4.3
lational identity card	6	3.2
assport size photographs	3	1.6
Attend meetings		1.6
Vaiting period for loan (1	3	
veek-1 month)	1	0.5
opy of pay slip	185	100
Total	100	

The table above shows that there were clear procedures that one had to follow when applying or credit. These procedures ranged fro filling application forms, applying through the group, suarantors to sign the loan application form, certification by area chief/lawyer to having to ittach a copy of pay slip I some MFIs. These procedures have led some clients to pay bribes to administrators/lawyers for their loan application forms to be certified. Some had to walk long listances to get this type of service as lawyers offices were not found in rural areas. There was need to simplify these procedures to make them more friendly to clients.

4.4.4: Relationship between collateral and accessibility to credit

This background to this question was to understand the role played by security in accessing credit. This was important because the information would compare well to those who get credit and what they were asked to give as security. When respondents were asked to indicate the type of security required by MFIs, they responded as shown in table 4.15.

Table 4.15: Security/collateral required to access credit

Table 4.15: Security/collateral required to access credit		Percentage
Security/Collateral	Frequency	60.00
Assets, personal savings and	39	00.00
guarantors	15	23.07
Members, savings and	15	
^{house} hold assets	8	12.31
Guarantors (3 and above) and	8	
shares	3	4.62
Household asset and	,	
guarantors	65	100
Total	03	

The table above confirmed to the researcher that no collateral no credit. This meant that MFIs Were purely on business and were not prepared to make any losses. Before one qualified for Credit, an assessment of their businesses were done to ascertain the viability of those businesses. Once they repaid the loans, MFIs had no business following on them to see if their lives had improved due to the credit they had got. This clearly showed that the major motivation of MFIs was to do business with the poor and make profits but not to help the poor come out of poverty. The research did not find any client who indicated that he had come out of Poverty due to micro-credit from MFIs. There were more complaints than compliments from respondents on MFIs. To some of those who got loans from MFIs had to repay using money

from other sources than from the businesses that they had intended to do. This led to domestic conflict in families and left them poorer than they were found.

When the respondents were further asked to state what would happen if one failed to repay the loan on time or completely, they answered as shown in table 4.16.

Table 4.16: Action taken incase of loan default.

66.6
66.0
32.3
1.0
1.0
100

The table above shows that failure to repay loan on time or completely would attract a penalty ranging from payment of extra charge on loan, bail out by fellow members moreso guarantors or take the case to the police. The MFIs have to recover their money by any means which meant members loss of assets and personal savings. For those who have lost their savings meant members loss of assets and personal savings. For those who have lost their savings through bail out, found it difficult to guarantee other members who needed credit. If one failed through bail out, found it difficult to get guarantors leading to no access to credit. Those found not credit worthy by fellow to get guarantors, they would not qualify for credit. Those found not credit worthy by fellow members due to their poverty found it difficult to get guarantors leading to no access to credit. This was the reasons that led to some respondent say that MFIs are not interested with the poor. This was the reason that led Dr. Muhammad Yunus to state during the micro-credit conference. This was the reason that led Dr. Muhammad Yunus to state during the micro-credit conference. This was the reason that led Dr. Muhammad Yunus to state during the micro-credit conference. This was the reason that led Dr. Muhammad Yunus to state during the micro-credit conference. This was the reason that led Dr. Muhammad Yunus to state during the micro-credit conference. This was the reason that led Dr. Muhammad Yunus to state during the micro-credit conference. This was the reason that led Dr. Muhammad Yunus to state during the micro-credit conference. This was the reason that led Dr. Muhammad Yunus to state during the micro-credit conference. This was the reason that led Dr. Muhammad Yunus to state during the micro-credit conference. This was the reason that led Dr. Muhammad Yunus to state during the micro-credit conference. This was the reason that led Dr. Muhammad Yunus to state during the micro-credit conference. This was the reason that led Dr. Muhammad Yunus to state d

When the respondents were asked to give their assessment of MFIs as tools for poverty lleviation, they responded as indicated in table 4.17.

Table 4.17: Respondents' assessments of MFIs as tools for poverty alleviation.

Sable 4.17: Respondents' assessment	Frequency	Percentage
Before providing loans, MFIs	27	13.11
o educate clients on how to		
tart businesses. Lack of this		
ype of knowledge has made		
MFIs not to be tools for		
Overty alleviation	26	12.62
VIFIs have contributed to		
ncreased poverty	21	10.19
ew members are accessing,		
Isually those whose partners		
are working or educated/able	17	8.25
By lending loans/credit, MFIs		
nake people to be self reliant,		
Puild up entrepreneurship in		
Deople and encourage banking		
^h rough savings	13	6.31
Low development despite	•	
nflux of MFIs	11	5.34
Strict conditions do not make	**	
them tools for poverty		
alleviation	11	5.34
For those who meet the	* *	
equirements, have boosted		
their economic status	11	5.34
Have financially empowered	1 1	
the rural poor to start income		
rural poor to start moon		

generating activities, hence		
alleviating poverty		
Helps meet basic needs	10	4.85
Many people who have poor	10	4.85
income get hard time while		
repaying the loans		
Empower women, women able	7	3.40
to participate in decision		
making		
For members, majority have	6	2.91
improved livelihood		
If there could be ways of group	6	2.91
formation in such a way that		
the groups themselves get		
empowered to mobilize		
resources, MFIs would become		
tools for poverty alleviation		
MFIs approach is not to	6	2.91
alleviate poverty but to do		
business with the poor		
A very desirable tool for	5	2.43
poverty alleviation. Some		
women are accessing funds and		
start income generating		
activities, hence poverty		
reduction		
Bring conflicts, causes	5	2.43
domestic chaos, they are		
biased, they only want to make		
money out of the poor		
Causes domestic conflicts, very	4	1.94

Total		
employment for youth	206	100
Ousinesses Have been a source of	1	0.49
is very short and clients not given time to organize their		
because loan repayment period		
alleviation They do not alleviate poverty	2	0.97
and sects are included in MFIs. If properly used, MFIs are Bood tools for poverty	3	1.47
Yes if MFIs will follow up oanees' projects and if gender	4	1.94
ittle loan, same businesses		

The respondents' assessment of MFIs as a tool for poverty alleviation is almost 50% positive and 50% negative. This means that 50% of the people involved in Micro-finance have benefited from micro-credit from MFIs and their living standards improved. However, almost the same number of respondents has suffered in the hands of MFIs. They lost even the little that they had saved in order to repay credit.

The respondents went further to give recommendations on how to make MFIs more accessible to the poor and be tools for poverty alleviation. This is illustrated in table 4.18

mmendations on MFIs. Take

Table 4.18: Respondents, recom	mendations on MFIs.	Percentage
Respondents, record		32.72
Recommendation Be brought to the village and	106	
give affordable requirements for		
one to enroll		

Create awareness on MFIs and	101	31.17
rain on business skills		
rolong the repayment period	35	10.80
Grace period and repayment		
period)		c 17
larget the real poor in society	20	6.17
Open MFIs offices in rural	11	3.39
ıreas		2.78
larget individuals as opposed	9	2.78
o groups		2.47
MFIs to be gender inclusive	8	2.47
MFIs to be membership based	8	2.16
MFIs to declare profits to	7	2.10
nembers		1.23
Have two types of loans, one	4	1.7
or those with businesses and		
he other for those without	2	0.92
Start membership MFIs where	3	
nembers give their views freely		
and influence management of		
MFIs.	3	0.93
Good leadership	3	0.93
Follow up on loans and projects	3	
done by loanees	1	0.31
Be empowered by being given	1	
some grants and training	1	0.31
Bring in projects that will		
contribute to community's		
economic stability	1	0.31
Increase the amount of loan	-	
given		

[otal		
lealing with loan defaulters	324	100
ome up with better ways of	1	0.31
overty alleviation for the middle class and the rich		
nd not profit making AFIs have been tools for	1	0.31
nission of poverty alleviation		
IFIs to remain true to their	1	0.31

The above recommendations on MFIs by respondents are related to their assessment of MFIs as ools for poverty alleviation as shown in table 4.16. The table above indicates what respondents would wish to see changed in the management and operations of MFIs. They would like to see nany MFIs in the rural areas where most of the poor are to easy interaction. This would make VIFIs understand the situation of the poor with the possibility of making friendly policies that vould motivate community members to become members of MFIs They would like to see nore awareness creation being done on the original mission of MFIs. MFIs to come up with Detter ways of dealing with defaulters prolong repayment period and give grace period for Dusinesses to stabilize. Also MFIs to increase the amount of loan being given out to ndividuals. At the moment the credit given out is too little for real development to take place. The short repayment period and high interest charged on credit, to some as high as 25% interest ate, discourages members to get large amounts of credit.

1.5 Data interpretation from the analysis of the questionnaire This section shows how the independent variables investigated had affected respondents' accessibility to loans/credit. The analysis is done for each of the research objectives stated.

4.5.1: Objective 1: To establish the knowledge level of the poor on the existence of MFIs in Kinango District.

A total of 181 (90.5%) out of the 200 respondents interviewed were found to be aware of the existence of MFIs in Kinango District as shown in table 4.2. It is only 19 (9.5%) respondents who were not aware of the existence of MFIs. Despite the high level of awareness, it is only 71 35.5%) out of the 200 respondents who were members of MFIs as shown in table 4.5. This learly shows that despite people being aware of the existence of MFIs, only a small proportion hose to register as members.

.5.2: Objective 2: To establish the number of MFIs working in Kinango District.

The 181 respondents who were aware of the existence of MFIs working in Kinango District vere able to name 23 MFIs that work in the District as shown in table 4.4. Out of the 23 MFIs nentioned, it is only 10 MFIs that have members as shown in table 4.6.

1.5.3: Objective 3: To establish the procedures followed when applying for credit.

The 71 respondents who indicated that they were members of MFIs were able to outline the procedures followed when applying for a loan. This is illustrated in table 4.13.

1.5.4: Objective 4: To establish the relationship between collateral and accessibility to credit.

The respondents stated that for one to get a loan, he/she must have security/collateral. This security may be in the form of personal savings, household assets and guarantors. This is llustrated in table 4.14.

CHAPTER FIVE

SUMMARY OF FINDINDS, DISCUSSIONS, CONCLUSIONS AND RECOMMENDATIONS

.1 Introduction

he broad objective of the study was an evaluation of the factors that influence access to credit om Micro-finance institutions in Kinango District. The specific objectives of the study were s follows:

- To establish the relationship between knowledge level on the existence of MFIs and 1. accessibility to credit.
- To establish the relationship between the number of MFIs working in Kinango District 2, and accessibility to credit.
- To establish the relationship between procedures followed when applying for credit and 3
- To establish the relationship between possession of collateral and accessibility to credit.

This chapter will give a summary of the findings, make conclusions and also give ecommendations.

The study established that 90.5% of the respondents in Kinango District were aware of the *Xistence of Micro-finance institutions (MFIs) working in the district. Despite this high level of twareness, only 35.5% had registered as members. This result indicates that high level of Wareness on MFIs alone did not influence registration to MFIs in Kinango District. Awareness las to be accompanied by other motivational factors like free registration as opposed to Dayment of registration fee as the case was. This is so because most of the established MFIs or registration tee as the district or have fulltime officers with means of transport as either opened offices in the district or have fulltime officers with means of transport as Was the case for KWFT, Yehu, Aga Khan Foundation, Faulu Kenya and K-Rep. They go out to the villages regularly to market their organizations. Field observations showed that most MFIs

n Malawi and Ethiopia could be categorized as profit oriented, with a clear business approach, with a good network into the rural areas, and with minimum expenditures on training or group nobilization allowing for high repayment rates with minimum risk exposure (Pitamber, 2003). It was found out that MFIs do not declare profits and pocket all the profits. There was no below up on clients once they had repaid their loans. Their interest is not to help the client to progress but rather to ensure that repayment is done on time. The low registration to MFIs ould be a pointer to what happened to those who defaulted in repaying loans and the penalties ould be a pointer to what happened to those who defaulted in repaying them poorer than they were found.

he study found out that those who had registered as members of MFIs, had done so in MFIs hat had favourable terms of service like friendly loan procedures, varied loan products, nembers share profits, waive loans to deceased members, flexible loan repayment periods and others as shown in table 4.7. This shows that conditions or policies of MFIs have greater of the end of the end of members to MFIs. In Ethiopia as Pitamber discovered, interest rate which was at 6% per annum was more acceptable to clients. This was due to the controlled which was at 6% per annum was more acceptable to clients. This was due to the controlled which was at 6% per annum was more acceptable to clients. Another observation was lature of the economy by the government and the high inflation rate. Another observation was he membership to MFIs was higher in the first few years but there was a consistent dropout as he years went by. When conditions of MFIs dawned on the members, they had no alternative but to leave the MFIs. The members needed to fulfill all conditions of MFIs and moreso to have follateral if they had to continue enjoying the services of MFIs.

The study established that most MFIs working in Kinango District targeted women. Even the MFIs that were gender inclusive, still focused more on women leading to most men being left out. There was only one MFI that targeted men, but this was so new that its survival was yet to be proved over time. Women, as Pitamber says, are specifically targeted because they make up the majority of the poorest of the poor in the rural areas and are responsible for the social and the majority of the poorest of the poor in the rural areas and are responsible for the social and economic welfare of the family. Women were simply better clients than men. Firstly women being risk averse were always punctual did not demand high loan amounts, secondly women being risk averse were always punctual with their repayments, third because they knew they will have to borrow in future from the with their repayments, third because they knew they mill have to borrow in future from the same source, they had to maintain a good record with the MFI. Therefore for MFIs and other

micro-credit delivery mechanisms focusing on women as clients made better business sense and contributed to business profits and sustainability (Pitamber, 2003). Further, many NGOs and donors were dictated by gender policies which specifically called for increased micro-redit outreach to women, and the micro-credit programmes did not limit their desired impact to poverty reduction only, but extended it to achieve women's empowerment (Khandker, 1998; Cabeer, 1998).

This is evidenced by the high number of respondents for Samburu and Kinango Divisions. These two divisions have higher poverty indices than the other two, Samburu having the nighest poverty index. Due to their vulnerability, most of the community members have no alternative than to join MFIs in the hope that their lives would improve through access to credit from those MFIs. The concentration of the MFIs and their marketing strategies and the promise from those MFIs. The concentration of the MFIs and lured many people to join. The findings of the a better future when one joins MFIs had lured many people to join. The findings of the esearch have shown that a big number of those who join MFIs drop in the first three years. The easons for the drop are due to the harsh conditions of MFIs which members are expected to abide. These were attending regular meetings, saving on a weekly basis, short repayment believes without grace period and high interest charged on loans. The interest charged on loans of Kenya charged interest rate of between 15%-18% on reducing balance.

The study established that there are at least 23 MFIs working in Kinango District. These MFIs had clear procedures for recruitment of members and procedures for application for credit. The application for membership involved filling a form and payment of registration fee in some MFIs. What was seen to be tedious was the application for credit. It involved filling a loan application form and applies through the group. In some MFIs it had to be approved by a loan committee, certified by area chief or a lawyer and signed by either all members of the group or by guarantors. This meant that some members had to cover long distances especially if a lawyer by guarantors. This meant that some members had to cover long distances especially if a lawyer by suarantors. The form as lawyers are never found in villages. There was also the assessment of had to sign the form as lawyers are never found in villages. There was also the assessment of clients business as a form of security and check on other securities before a loan is approved. Clients was a waiting period before the loan finally comes. The whole process could take a

nonth for a loan to finally reach the applicant. Field observations suggest that repayments for van started immediately, starting a week after the loan has been disbursed and repayments vere done in weekly installments. Both in Malawi and Ethiopia, field observations revealed nat, other than agriculture credit, repayments were required to start immediately after the loan as been disbursed and repayments done in weekly installments. Lending was done on group nd on individual basis. In most cases clients were expected to form their own groups before pproaching the MFI for a loan and those who performed well could later be eligible for ndividual loans (Pitamber, 2003).

3.3 Discussion of the findings

'rom the findings of the study it came out quite clearly regarding the factors that influence ccess to credit from Micro-fmance institutions in Kinango District. Each of the factors nvestigated is therefore discussed below!-

Knowledge level on existence of MFIs

The study established that there was a high level of awareness on existence of MFIs in Kinango District. Despite the high awareness level, membership to MFIs was still low. This meant that reating awareness alone would have little effect in membership to MFIs that would eventually ead to increased accessibility to credit. Most of the MFIs working in the district had full-time taff and who were mobile. They had very clear marketing strategies that led to the high Wareness level but membership remained low. The reasons for the low membership in MFIs

Most MFIs targeted or focused more on women which closed out men. This was similar to What Pitamber (2003) found out in Malawi and Ethiopia where women were specifically argeted because they made up the majority of the poorest of the poor in the rural areas and Were responsible for the social and economic welfare of the family. The small size of loans siven by MFIs did not motive men to join.

The fear of losing even the little that they had saved discouraged them from registering with MFIs. This fear developed out of the experiences that others went through as they repaid for cans that had been disbursed to them by MFIs. Some had lost their savings plus household ssets to clear their loans.

rogrammes designed to promote accessibility to credit from MFIs by the poor should focus nore on other factors that have stronger influence like friendly policies other than publicity. or instance in Ethiopia the interest rate was said to be at acceptable levels and this was mainly lue to the highly controlled nature of the Ethiopian economy and the inflation rate (Dejene, 999)

Number of MFIs working in the district

The study established that there were MFIs working in Kinango District. The respondents were ble to mention 23 MFIs working in the district. The existence and number of MFIs in the listrict did not in itself influence membership to MFIs and in turn to accessibility to credit. istablishment of more MFIs should go hand in hand with a focus on other factors that nfluence accessibility. There was need to establish more MFIs that had better terms of service hat would have encouraged many people to register as members.

According to Mudibo, Kenya had approximately 3,120 financial intermediaries but still poverty was on the increase (Mudibo, 2006). It was high time that MFIs listened to what the people Were saying and make necessary adjustments as proposed in table 4.18. The size of the amounts of loans given did not enable one to make any long lasting income change for the household. This discouraged mostly the men from joining MFIs (Pitamber, 2003). Therefore MFIs are isked to increase the loan amounts and extend repayments periods.

Procedures followed when applying for credit

The study established that procedures followed influenced membership to MFIs and in turn to decessibility to credit. The more the procedures were simple and understandable, the more the Deople would be encouraged to register as members and increase accessibility. Simplification of application procedures should go hand in hand with a focus on other factors that influenced accessibility to credit.

mpared to the formal banking institutions MFIs have a number of advantages that make m much suitable for assisting rural areas. First, there is proximity. Many of these institutions created in the rural areas closer to the people. Second, the simplification of membership cedures and open access to many people to access the services that MFIs provide. Third, the stringent conditions for loans, often with no collaterals are also favourable to the nmunity borrowers. Fourth, in most cases, people in the rural areas through the savings they bilized have a feeling of ownership and real participation in their own development. All se lead to a better channeling of resources to end-users in the rural areas at lower transaction its (Micro-credit Summit for Africa, 2005).

llateral possession and accessibility to credit

study established that no collateral no accessibility to credit. The collateral could be in the m of personal savings, guarantors and household assets. This was the single most factor that luenced accessibility to credit from MFIs. There was need to reduce collateral demanded on dit to increase accessibility. There was the idea of starting collateral free MFIs. There were ady examples of Islamic banks from Middle East that were running special products that

Cording to Shahid Khandker (2001) in his speech "Does Micro-finance Really Benefit the observed that strategies such as collateral-free, group-based lending and mobilization of ings (even in small amounts) has mitigated their formal counterpart's problems of poor reach and high loan default costs. But the apparent success has caused Bangladeshi Microand high transaction costs, in order to keep credit discipline under the Organizations to bear high transaction costs are substratical and pressure and monitor borrowers' behaviour. The transaction costs are substantial, and grammes rely on donors to sustain their operations (Khandker 1998; Khalily, Imam, and an 2000; Morduch 1999; Yaron 1992, 1994). Nonetheless, governments and donors continue sun. Support micro-finance programmes in Bangladesh, expecting that such investments will

and that this factor has an influence on dication and finds that this factor has an influence on dication. considers savings as an indicator dicating poverty. He argues that credit programmes do stimulate savings because microdit borrowers make mandatory savings every week, which they are entitled to withdraw at end of their membership. In addition, he finds micro-credit programmes have a positive Dact in generating not only voluntary savings but also additional savings among the Towers (Khandker, 2000).

spite the popularity of micro-credit as a poverty reduction mechanism, there is very little dence indicating a real positive net effect on poverty reduction (Mosley and Hulme, 1998, ight and Dondo, 2001).

orld Bank (Micro credit Summit, 1997) classified the micro-credit programme in Bangladesh one of the most effective anti-poverty tools for the poorest. The programme extends small ns to unemployed poor people that are not bankable. These individuals lack collateral, stable ployment and therefore cannot meet even the most minimum qualifications to gain access to mal credit. MFIs should come up with innovative ways of dealing with the issue of collateral hey have to remain tools for poverty alleviation.

Conclusions

cro-credit was meant to be an enabling, empowering, and bottoms-up tool to poverty *Viation that provided considerable economic and non-economic externalities to low-income Useholds in developing countries. But there has been a gradual apprehension that microdit alone is not enough. Micro-credit is not a replacement for jobs that are not there, markets It are inaccessible, or education and skills that do not exist. Micro-credit is indeed an iential ingredient in the development process, but not the only ingredient (Amina, 2008).

Vareness on the existence of MFIs in Kinango District was so high (90.5%) and one would Pect this to be reflected in the number of membership to MFIs. Out of the 200 respondents, it Only 71 (35.5%) who had registered as members of MFIs. What happened to the rest of the Pond. pondents? Marketing of MFIs as tools for poverty alleviation should go together with matic Marketing of MFIs as tools mation of MFIs that are responsive to the conditions of the poor. This would lead to MFIs

hat have acceptable terms of service as was the case in Ethiopia (Pitamber, 2003). This was vhy despite the popularity of micro-credit as a poverty reduction mechanism, there was very ttle evidence indicating a real positive net effect on poverty reduction (Mosley & Hulme, 998; Wright & Dondo, 2001).

lumber of MFIs working in the district

he respondents named 23 MFIs that worked in the district. This meant that there were MFIs vorking in the district. The advantage of having a large number of MFIs working in an area is he competition and the wide choice that the community will have which leads to better service lelivery. Whether this number was ideal for the district is not clear. What is clear was that even vith that number of MFIs, membership was very low. Therefore it is not so much about the number of MFIs working in an area, but moreso the policies of those MFIs. Even if there are ew MFIs but have friendly policies, the number of membership would be high.

'rocedures followed when applying for credit

Every organization has its own way of doing this. This is good for every organization and is incouraged to have such. However, these procedures should be simple so that they would ttract rather than distract clients. The study has established that the procedures followed by VIFIs in Kinango District was cumbersome and had negative impact on membership. This led o the low membership to MFIs in the district despite their reasonable number.

n Pakistan, micro-credit is defined as a credit provided to 'poor' free of collateral (the only collateral is the 'peer' collateral) through institutionalized mechanism. This credit is made vailable 'as and when' needed at the doorstep of the client (Bajwa, 2001).

Collateral possession and accessibility to credit

The study concludes that lack of adequate security or collateral contributed to the low number of membership that led to eventual low accessibility to credit despite the high awareness and existence of 23 MFIs as identified by respondents. Both collateral and procedures of MFIs had strong influence to membership and eventual accessibility to credit. Most of the poor could not ifford the needed collateral and procedures to be followed. This led to low membership and

ow accessibility to credit leading to increased poverty (Kinango is the poorest district as from 1e 2009 Constituency Poverty Index in Kenya).

.5 Recommendations

rom the findings of this study it is clear that Kinango District has MFIs that are working there ut accessibility to credit by the poor is low. This could be as a result of what Dr. Yunus (2010) vould call them MFIs that have abandoned their original calling. Many of them have become art of the formal banking sector, obsessed with the competition for profits and expansion ather than in the provision of affordable credit to the unbanked social classes. Many of them re micro-credit institutions only in name because they are no different from big banks in the nterest rates they charge, the class of customers they seek out and the requirements they mpose before considering credit. The researcher therefore makes the following ecommendations:

- The campaign for the awareness on existence of MFIs as tools for poverty alleviation should be accompanied by the formation of friendly MFIs that have friendly policies that would attract and be responsive to the needs of the poor.
- The existence and the number of MFIs working in an area in its self is not the most important actor. What is important is the existence of MFIs that are acceptable by the people because hey respond to their needs. The researcher recommends for the formation of MFIs that respond lirectly to the needs of the poor in Kinango District.
- The procedures followed are cumbersome and time consuming. There is an urgent need to nake simple procedures for membership and application for loans.
- 1. The collateral charged is so high and added to the high interest rate charged on loans, it becomes unbearable to the poor. The researcher recommends for the formation of collateral free loans as what is happening in the Moslem world where loans are given free of collateral. Another option is for MFIs to charge very minimal collateral on loans to allow for greater participation of the poor.

5.6: Suggestions for further research

The study covered mainly the factors influencing access to credit by the poor from Micro-inance institutions in Kinango District. It would be interesting to research on how those accessing credit have benefited in terms of uplifting their standard of living. Also to research on low targeting of women by MFIs has contributed to women participation in decision making at amily and at other levels.

REFERENCES

- ACPSP (2005)-Gender Equity Network. Parliamentary Center hosts a Southern African Regional Workshop on Micro-finance as a strategy for Poverty Reduction.

 Ryalls Hotel, Blantyre, Malawi.
- Africa Advocacy Forum II (2002)-Micro-credit- A solution for Africa? United Nations, New York.
- African Development Bank (2003)-Factors Impending the Poverty Reduction

 Capacity of Micro-credit. Research Papers No. 74.
- Amina. M. (2008)-Role of Micro-credit in Poverty Alleviation. Submitted in partial fulfillment of the requirement for the degree of masters of Business Administration at National University of Modern Languages Islamabad, Pakistan.
- Bangladesh (2005)-Unlocking the Potential Interim Poverty Reduction Strategy Paper.

 A government Paper prepared for the Executive Boards of the International Monetary Funds and the World Bank.
- Bhatia M. (2002)-Credit Provision and Gender: Targeting Women and Fostering

 Empowerment through Micro-finance. John F. Kennedy School of

 Government, Harvard University.
- Bulleting on the Eradication of Poverty no.11 (2004)-Time to end Poverty, Annual Edition: Micro-finance and Poverty Reduction.

- Central Bureau of Statistics (2003)-Ministry of Planning and National Development;

 Geographic Dimensions of Well-being in Kenya; Where are the Poor?

 From Districts to locations, Volume I. The Regal Press Kenya Ltd.

 Nairobi, Kenya.
- Central Bureau of Statistics (2005)-Ministry of Planning and National Development,

 Geographic Dimensions of well-being in Kenya: Who and Where are
 the Poor? A Constituency Level Profile, Volume II. The Regal Press
 Kenya Ltd. Nairobi, Kenya.
- Central Bureau of Statistics (2009)-Ministry of Planning and National Development,

 Geographic Dimensions of well-being in Kenya: Who and Where are
 the Poor? A Constituency Level Profile, Volume III. The Regal Press
 Kenya Ltd. Nairobi, Kenya.
- Fallavier P. (1994)-Developing Micro-finance Institutions in Vietnum. Policy implication to set up enabling environment. A thesis submitted in partial fulfillment of the requirements for the degree of Master of Arts in Planning of the faculty of Graduate Studies. The University of British Columbia.
- Fairbourne, J.S. & Gibson, S.W. (2007)-The Micro-franchise Toolkit. How to systematize and Replicate a Micro-franchise.
- Hemlock, D. (2001)-A Little Goes a Long Way. Sun-sentinel Co. and South Florida
 Interactive, Inc.
- Khandker S. (2001)-Does Micro-finance Really Benefit the Poor? Evidence from Bangladesh.

- Kinango Constituency Strategic Plan (2008-2012)-Kinango Constituency Development Fund, Kinango, Kenya.
- Micro-credit as a Cure for Poverty. The case of Serbia. Bojana Radovanovio, Institute of Economic Sciences, Belgrade.
- Micro-finance and the Millennium Development Goals (2005)-A reader's guide to the Millennium Project Reports and other UN documents.
- Mudibo E. K (2006)-Integrating Financial Services into Poverty Reduction Strategies: A case study of Kenya. Dar-es-salaam, Tanzania.
- Republic of Kenya (2004)-Investment Programme for the Economic Recovery Strategy for Wealth and Employment creation.
- Republic of Kenya (2001-2004)-Kwale District PRSP Consultation Report.
- Rossel K (2008)-Combined Micro-finance: Selected Research Questions from a Stakeholder point of view. CEB Working paper No. 08/004. Cambier.
- Tanzania Gender Networking Programme (2004)-Research on Civil Society Participation in the Implementation of Beijing Platform of Action (BPFA).
- The Myth of Micro-finance (2009)-A readers Words.
- Toh K (2004)-Launching of Kenya Women Finance Trust: Wide Area Networking
- Tumasyan M., Mkrtchyan A., & Muradyan S. (2002)-Growth with Equity. Economic Development and Research Centre (EDRC), Yerevan.

UN (2005)-Micro-finance and the Millennium Development Goals: A readers guide to the Millennium Project Reports.

World Bank (2001)-The Lao People's Democratic Republic. Interim Poverty Reduction Strategy Paper.

APPENDICES

DATA COLLECTION OF TRANSIMITAL LETTER OF APPENDIX 1: **INSTRUMENTS**

Dear sir/Madam

My name is Michael Chidzao Nyanje working for an Organization called Ilishe Trust, in Mombasa. I am currently pursuing a Masters of Arts Degree course in Project Planning and Management at the University of Nairobi

In partial fulfillment of the requirements for the course, I am supposed to submit a research report based on a topic of interest whose findings will fill a knowledge gap in society and the public at large. The topic of this research is" An evaluation of the factors inhibiting access to credit from Micro-finance Institutions: The case of the poor in

The purpose of this letter is therefore to introduce myself to you, the intention of my research and request for your co-operation. Please fill the attached questionnaire as honestly and objectively as possible. The information generated will help me in the identification of gaps for corrective action.

Also find attached continuum (A) and (B), to facilitate the objectivity of your responses

All information provided will be treated in strict confidence and will only be used for the purpose of analysis for the study.

Thank you for your support.

APPENDIX 2: QUESTIONNAIRE FOR DATA COLLECTION

(Please provide the following information) BACK GROUND INFORMATION OF RESPONDENT
Name
Age
DivisionLocation
Level of education
Occupation
1. Are you aware of any Micro-Finance Institutions working in
your area?
a) Yes.
b) No.
2. (a) If yes, please name those that you know
aive reasons,
(b) If the answer is NO, give reasons,

	con to the contraction
(If the respe	onse is "NO" to question "2" above then go to question
15 and 16)	
3. Are yo	ou a member in any of the MFI mentioned above?
	Yes.
	No.
U)	
	which one(s).
4. If Yes	in 3 (above) which one(s).

1001	NO vive reasons
c If the	answer in 3 (above) is NO, give reasons.
5. 11	
	in 15 an
	onse is NO to question 3 above then go to question 15 an
(If the respo	onse is No
16)	
	de you choose to register with that/those particular MFI(
- w/hat ma	de you choose to log.
6. Wilat	de you choose to 103 others you mentioned earlier?
and not the	

	60
	35
POTATO (2020)	
7. What is the membership criterion in the MFI(s) which you are	n
7. What is the month	
member?	
i. Age	
i. Age	
ii. Sex	
iii. Occupation	
iii. Occupation	
S. t. Alama MEI(s)?	
han a member of that/those MF4(3)	
Lava vou been a men	
8. For how long have you been a mem-	
8. For how long have you been a member of that/those MFI(s)?	
	**
	925 935
the that/those MFI(s)?	(00)
the that/those MFI(s)?	(00)
How often have you accessed credit in that/those MFI(s)?	(00)
How often have you accessed credit in that/those MFI(s)?	(00)
9. How often have you accessed credit in that/those MFI(s)?	(00)
9. How often have you accessed credit in that/those MFI(s)?	(00)
9. How often have you accessed credit in that/those MFI(s)?	
9. How often have you accessed credit in that/those MFI(s)?	
9. How often have you accessed credit in that/those MFI(s)? 9. How often have you accessed credit in that/those MFI(s)?	
9. How often have you accessed credit in that/those MFI(s)? 10. What are the requirements in order for one to qualify for credit?	
9. How often have you accessed credit in that/those MFI(s)? 10. What are the requirements in order for one to qualify for credit?	
9. How often have you accessed credit in that/those MFI(s)? 10. What are the requirements in order for one to qualify for credit?	
9. How often have you accessed credit in that/those MFI(s)? 10. What are the requirements in order for one to qualify for credit?	
9. How often have you accessed credit in that/those MFI(s)? 9. How often have you accessed credit in that/those MFI(s)?	

11. Please give an outline of the procedures one has to follow when
applying for credit
0.10.00.00.00.00.00.00.00.00.00.00.00.00

the security of the credit applied?
12. What was the

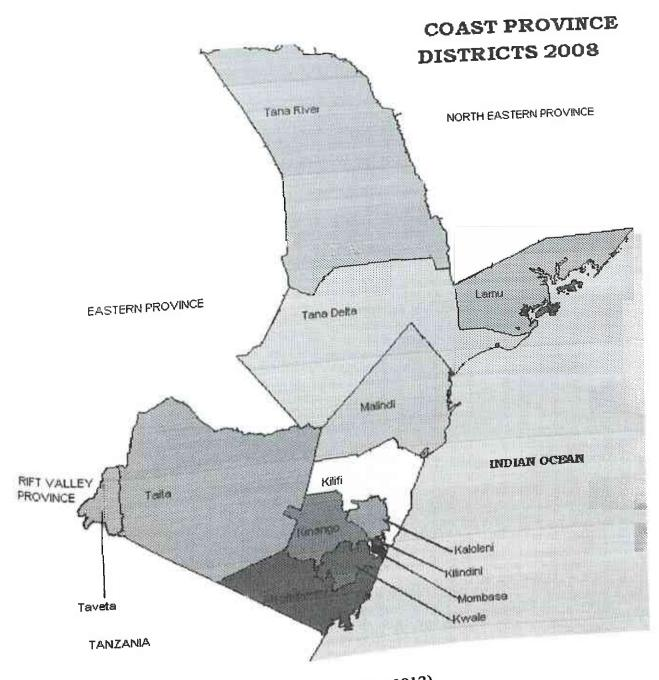
13. What happens when one fails to pay on time (completely)?
13. What happens when one rans to page
4000
A STATE OF THE PARTY OF THE PAR
14. How has this institution (MFI) affected your standard of living?
14. How has this more
i. Individual level

ii. Family level
1239999447
15. From your own point of view, give an assessment of MFIs as
15. From your own point tools for poverty alleviation in your location?
16. What do you as an individual recommend to be done to make
16 What do you as an individual to the poor?
MFIs more accessible to the poor?

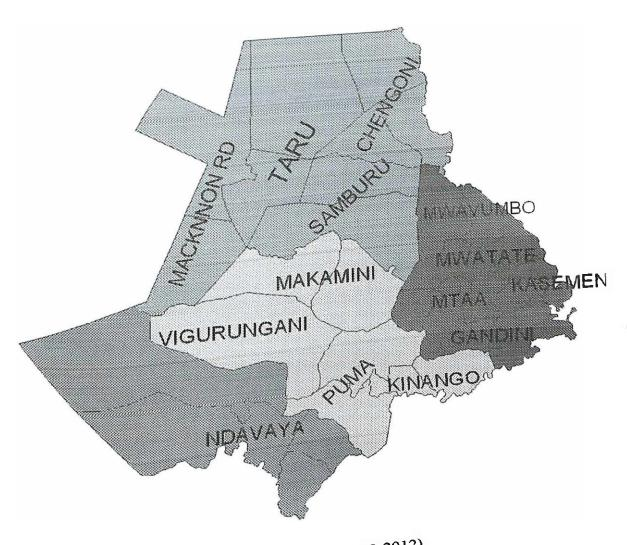
APPENDIX 3: KINANGO DISTRICT IN THE MAP OF KENYA



(Source: Kinango District Development Plan 2008-2012)



(Source: Kinango District Development Plan 2008-2012)



(Source: Kinango District Development Plan 2008-2012)