Nutrition 28 (2012) 1089-1097

Contents lists available at ScienceDirect

Nutrition



journal homepage: www.nutritionjrnl.com

Health benefits of nut consumption with special reference to body weight control

Vellingiri Vadivel Ph.D.^{a,*}, Catherine N. Kunyanga Ph.D.^b, Hans K. Biesalski M.D., Ph.D.^a

^a Institute for Biological Chemistry and Nutrition, University of Hohenheim, Stuttgart, Germany ^b Department of Food Science, Nutrition and Technology, University of Nairobi, Nairobi, Kenya

A R T I C L E I N F O

Article history: Received 15 August 2011 Accepted 16 January 2012

Keywords: Edible nuts Almond Peanut Pistachio Walnut Body weight Obesity Fat

ABSTRACT

Nuts are an integral part of the Mediterranean food patterns, and their incorporation into the regular diets of human beings is believed to provide many health benefits. The recent recognition of nuts as "heart-healthy" foods by the U.S. Food and Drug Administration has given a major boost to the positive image of nuts. Nut consumption has been associated with several health benefits, such as antioxidant, hypocholesterolemic, cardioprotective, anticancer, anti-inflammatory, and antidiabetic benefits, among other functional properties. However, although nuts possess these many health benefits, their consumption has been hampered by a lack of adequate information regarding those benefits. In addition, because nuts are energy-dense foods with high-fat content, there is a misconception among consumers that increased consumption may lead to unwanted gain in body weight with the risk of developing overweight/obesity. Nonetheless, available epidemiologic studies and short-term controlled feeding trials have supported the theory that the inclusion of nuts in the typical diet does not induce weight gain, despite an expected increase in total caloric intake. To address the misperception about nuts and body weight gain, in the context of the many health benefits of nuts.

© 2012 Elsevier Inc. All rights reserved.

Introduction

Nuts are recommended as an important constituent of a healthy diet in human populations throughout the world. Various types of nuts such as almonds, Brazil nuts, hazelnuts, macadamia nuts, peanuts, pecans, pine nuts, pistachios, kola nuts, walnuts, and cashews are commonly consumed by human beings, although individual intake varies remarkably. In general, nuts are energy dense and provide 23.4 to 26.8 kJ/g of food with a high-fat content (45–75% of weight), but mostly unsaturated fat [1]. Nuts are also rich sources of protein, unsaturated fatty acids, fiber, vitamins (vitamins E and B6, folic acid, and niacin), minerals (magnesium, potassium, and copper), phytosterols (stigmasterol, campesterol, and sitosterol), and polyphenols (catechins, resveratrol, etc.) [2]. Nuts are an integral part the Mediterranean food pattern and constitute a substantial intake of dietary fat (up to 35–40% of total energy intake) [3]. Adherence to the Mediterranean diet has resulted in protection against mortality from causes such as the development of coronary heart disease (CHD), stroke, hypertension, and cancer [4–11].

Results from several epidemiologic studies have suggested that there may be a connection between frequent nut consumption and decreased incidences of several chronic diseases [12]. Recent emerging scientific proofs have demonstrated that the bioactive constituents of whole nuts have cardioprotective, antiobesity, anticancer, and antioxidant effects mediated by several different mechanisms [13]. Epidemiologic studies and clinical interventions have clearly shown that nut consumption is associated with stable or low body weight gain [14–19].

Nevertheless, nuts have been perceived by the general public as fattening because of their high-fat content. In Europe, rates of obesity are higher in the Mediterranean countries compared with Nordic countries [20]. Therefore, there is a common misconception that nuts exacerbate the obesity trend in the Mediterranean region [21]. Health professionals have also acquired the impression that nut consumption by hypercholesterolemic patients leads to more weight gain [22]. However, the hypothesis that



Review

Dr. Vadivel received a postdoctoral research fellowship from the Alexander von Humboldt Foundation, Bonn, Germany.

^{*} Corresponding author. Tel.: +0049-711-4592-3590; fax: +0049-711-4592-3822.

E-mail address: vadivelvellingiri@gmail.com (V. Vadivel).

^{0899-9007/\$ -} see front matter \circledcirc 2012 Elsevier Inc. All rights reserved. doi:10.1016/j.nut.2012.01.004

a high-fat diet always increases body weight is controversial [23]. There is more misunderstanding of the notion that fat causes weight gain compared with other sources of calories [23–25]. This notion has come to the forefront of debate after the publication of the results from the Women's Health Initiative Dietary Modification Trial, which showed no substantial weight loss after adhering to a low-fat diet [26]. McManus et al. [27] also reported that obese subjects who followed a moderate-fat diet exhibited greater and more sustained weight loss than similar subjects who followed a low-fat diet.

Recently, Pawlak et al. [28] conducted personal interviews about nut consumption in the general public in North Carolina and one-third believed that eating nuts might be helpful in lowering the cholesterol level, whereas more than one-third believed eating nuts would cause weight gain. Thus, there are contradictory or conflicting opinions about the relation between nut consumption and body weight gain; hence, the real effects of nut consumption should be thoroughly discussed. Therefore, the present review aims to elucidate the link between nut consumption and body weight gain, in addition to the other health benefits of the consumption of nuts such as their antioxidant, hypocholesterolemic, and cardioprotective effects.

Antioxidant effects

Nuts are an important source of tocopherols and phenolic antioxidants and the protective effects of these dietary constituents on low-density lipoprotein (LDL) oxidation have been well documented in human and animal studies [29]. Recently, walnuts have been shown to contain substantial amounts of melatonin, which has been found to contribute to a significant antioxidant effect in experimental rats [30]. A cashew diet resulted in an increased antioxidant capacity in human subjects with the metabolic syndrome [31]. Further, Brazil nut consumption has been reported to increase the selenium status and glutathione peroxidase activity in obese women [32].

Oxidative markers after the feeding of nuts rich in monounsaturated fatty acids (MUFAs) have been examined in several clinical trials. Single feeding trials with diets rich in hazelnuts [33], pistachios [34], and macadamia nuts [35] have resulted in an improved oxidation status. Diet enriched with peanut oil/ peanut and peanut butter have shown improved LDL oxidization compared with an average American diet rich in other fats [36]. In agreement, studies of walnuts rich in polyunsaturated fatty acids (PUFAs) have shown a resistance of LDL to in vitro oxidative stress [37–39]. Thus, the tocopherols and other antioxidants present in walnuts likely prevent the potential adverse effects of increasing the LDL content of PUFAs. In contrast, Berry et al. [40] found that the oxidation of plasma and LDL lipids in healthy volunteers was lower after an almond diet compared with a low-fat diet.

Hypocholesterolemic effects

Nuts have been reported to have a low value on the glycemic index [41]. Nuts have been shown to decrease total cholesterol (TC) and LDL cholesterol (LDL-C) concentrations in human subjects [42]. The consumption of nuts as part of a healthy diet has been shown to have a positive influence on the fatty acid profile of persons with type 2 diabetes mellitus (T2DM) [43]. The health benefits of walnuts, including lowering cholesterol levels, increasing the ratio of high-density lipoprotein cholesterol (HDL-C) to TC, decreasing inflammation, and improving arterial function, have been noted in patients with T2DM and hyperlipidemia [37,44–46]. Zhao et al. [45] concluded that a diet high in walnuts (containing α -linoleic acid) elicited cardioprotective and vascular anti-inflammatory effects. Regarding the latter, it has been reported that walnuts are rich in antioxidants compared with other dietary plants [47], and several health effects, including decreased inflammation, have been ascribed to walnut flavonoids [48].

Mukuddem-Petersen et al. [49] studied the effect of diets high in walnuts and cashews on the markers of the metabolic syndrome in human subjects. The results indicated that the subjects displayed no improvement in the markers for the metabolic syndrome after a walnut or cashew diet compared with a control diet while maintaining a constant body weight. The walnut and cashew intervention diets had no significant effect on the TC, LDL-C, and HDL-C levels in the human groups. Most study subjects were obese and sedentary; therefore, with such a high degree of obesity, even a nut-rich diet may not suffice in inducing the beneficial effects without weight loss. Primarily, the maintenance of body weight may have masked the positive metabolic effects of the nut diets.

Cardioprotective effects

Chisholm et al. [50] reported that nut consumption has a TClowering effect and decreases the risk of lipoprotein-mediated cardiovascular diseases (CVDs). Previous studies have consistently showed an association between nut consumption and a lower risk of CVD [13,14,17,51] and an improvement in serum lipid and lipoprotein profiles [15,17,52]. For this reason, the American Heart Association has recommended nut consumption since 2000 [53].

Epidemiologic findings have indicated that frequent nut consumption offers protection against fatal and non-fatal CHD [54]. Emerging research trends have suggested possible health benefits associated with modest increases in dietary α-linoleic acid (from walnuts), including lower blood pressure [55-57]. In addition, a study conducted in healthy and hypertensive individuals has shown the beneficial effects of MUFA (from cashew nuts) on blood pressure [58]. A substantial decrease in the risk of CHD (50%) in persons with a low or high body mass index (BMI) consuming nuts more than five times per week compared with their counterparts consuming nuts less often than one time per week has been reported by the Adventist Health Study [22]. A similar trend has been demonstrated in the Nurses' Health Study [17]. Because obese individuals are at greater risk for CHD, it correct to suggest that nut consumption may actually decrease this risk.

Effect on body weight gain

In general, there is continued concern that the increased consumption of energy-dense nuts may lead to excessive weight gain. Findings from epidemiologic studies, however, have disputed the idea that frequent nut consumption leads to weight gain [13,14,17]. Interestingly, the per-capita nut consumption in Mediterranean populations is about double than that of the United States, which has much higher obesity rates [54]. As a result, the belief that nuts are unhealthy because of their high fat content is not widely accepted by the general public and health professionals.

Similarly, certain ecologic data have not related long-term nut consumption with obesity. A cross-sectional study in 800 schoolgirls in Spain found no relation between the frequency of nut consumption and body weight [59]. Albert et al. [13] also observed no apparent association between BMI and nut consumption in the Physician's Health Study.

The association between nut consumption and a decrease in body weight gain has been reported from many human trials [49, 60–63]. In many large cohort studies, an inverse relation has also been noticed between nut consumption and BMI. Therefore, one can conclude from the outcome of previous experiments that frequent nut consumption is not necessarily associated with body weight gain, but it can lower the risk of obesity in healthy human subjects and those with the metabolic syndrome. The long-term consumption of nuts has been reported to be associated with a lower risk of body weight gain and obesity [1]. Wien et al. [64] reported that a low-energy nut diet resulted in a sustained decrease in weight and improved the preponderance of abnormalities associated with the metabolic syndrome.

Epidemiologic studies on body weight gain

Previous epidemiologic studies have provided strong evidence that the addition of nuts to usual diets does not adversely affect body weight [65]. An inverse relation between the frequency of nut intake and BMI has been observed in all large cohort studies. When the association between nut consumption and T2DM was assessed in the Nurses' Health Study, it was found that the women who consumed more nuts tended to lose body weight [61]. When the association between nut consumption and CHD was examined in the Adventist Health Study cohort, a significant inverse cross-sectional association between nut consumption and BMI was observed [14]. According to the Physician's Health Study, men who consumed nuts two or more times per week had lower BMIs than those who consumed nuts only once a week or less [13].

The Seguimiento Universidad de Navarra study is an epidemiologic study that examined the direct effect of nut consumption on body weight in a Mediterranean population in a prospective fashion [60]. This study, which involved 8865 adult men and women, found that those who ate nuts frequently (more than two times per week) had a 40% lower risk of weight gain; even after adjusting for the baseline BMI, the obesity rate was 0.69. Specifically, the frequent nut consumers gained 350 g less weight than those who never ate nuts during a follow-up period of 28 mo (Fig. 1). Frequent nut consumption (at least two times per week with 50 g/serving) was inversely associated with the risk of becoming overweight or obese. When the results were adjusted for age and sex, the participants who consumed nuts at least two times per week decreased their risk of becoming overweight/obese by 43% compared with those who never consumed nuts. Similarly, 30% of participants who consumed nuts at least two times per week were less likely to gain weight (\geq 5 kg) compared with those who rarely ate nuts [60].

To determine the relation between nut consumption and long-term weight change, Bes-Rastrollo et al. [1] assessed the effect of a dietary intake of nuts and subsequent weight changes in 51 188 women 20 to 45 y old in the Nurses' Health Study II from 1991 to 1999. The women were healthy and middle-aged and had no CVD, diabetes, or cancer. The results indicated that a higher nut consumption was not associated with a greater body weight gain during the 8-y follow-up study in these healthy middle-aged women. Instead, greater nut consumption (more than two times per week) was associated with a slightly lower risk of weight gain and obesity (Fig. 2). When the total nut consumption was subdivided into peanuts and tree nuts, the results were similar. The results were also similar for normal-

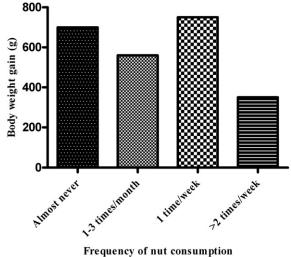
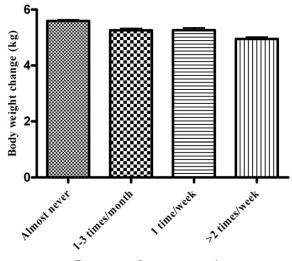


Fig. 1. Estimated weight gain in nut eaters and non-nut eaters according to the Seguimiento Universidad de Navarra study [60].

weight, overweight, and obese participants. The outcome of this study suggests that the incorporation of nuts into the diet does not lead to a greater weight gain and may even help in weight control. Similarly, O'Byrne et al. [18] reported a significant weight loss of 3 kg over 6 mo in the human group fed with nuts. This study also demonstrated that the isocaloric replacement of nuts for other foods in the diet did not lead to weight gain.

A food intake survey conducted by the U.S. Department of Agriculture from 1994 to 1996 was used to compare the BMI and total energy intake of nut eaters with those of non-nut eaters [66]. The data showed that young (6–20 y old) and adult (>21 y old) nut eaters had lower BMIs compared with the respective non-nut eaters (Fig. 3), although the energy intake was high in nut consumers. Likewise, in nut eaters, the amount of nuts in their diet did not relate to the BMI. These results indicate that there is an inverse relation between the intake of nuts and BMI in the U.S. population.



Frequency of nut consumption

Fig. 2. Body weight changes over 8 y according to the frequency of nut consumption in 51 188 women [1].

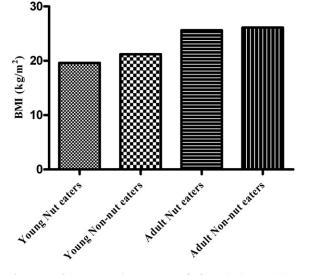


Fig. 3. BMI of nut eaters and non-nut eaters [66]. BMI, body mass index.

Similarly, the Adventist Health Study reported a statistically significant negative association between the consumption of nuts and the BMI in a cohort of 31 200 Californian subjects, showing that those who ate nuts more frequently were leaner than the infrequent nut eaters [14]. Hu et al. [17] also observed a negative association between nut consumption and BMI in 86 000 women in the Nurses' Health Study. The BMIs by quartile of nut consumption (from never to two times per week) ranged from 24.7 to 24.9 in the cohort of 21 500 men [14,17].

Further, people who eat nuts may tend to engage in higher levels of physical activity than non-nut eaters. Hu et al. [17] reported that nut consumption was associated with a greater frequency of vigorous exercise in the Nurses' Health Study participants. The Physician's Health Study [13] also noted that men who ate nuts more frequently were physically more active. However, in a study in which the habitual diets of free-living subjects were supplemented with almonds for 6 mo, no changes in vigorous exercise were noted [67].

Almonds and body weight gain

Almonds are the most consumed tree nut, with a per-capita consumption of 1 lb./y in the USA [68]. Almonds have cardioprotective effects because they are an excellent source of unsaturated fats, α -tocopherol, dietary fiber, copper, magnesium, arginine, plant sterols, and polyphenols [69,70]. Regarding glycemic control, Jenkins et al. [71] found that almond consumption lowered postprandial glucose excursion in healthy individuals. However, Lovejoy et al. [72] observed that almonds incorporated into a low- or a high-fat diet did not affect glycemia and lipid profiles of American patients with T2DM.

Most almond studies in the literature have illustrated the hypolipidemic effect of almonds in healthy subjects or hypercholesterolemic patients. Almonds are a high-fat, energy-dense food. However, observational and clinical studies have shown that almond consumption is not associated with a higher BMI or weight gain [73]. Almond supplementation for 6 mo in human subjects exhibited only minimal effects on body weight [67]. Eighty-one subjects each were provided with 42 to 70 g/d of raw or dry-roasted almonds, and after 6 mo of almond supplementation, men gained 0.65 kg, whereas women did not show significant gains in weight. Only lean subjects gained weight during the almond supplementation phase and women in the highest baseline BMI tertile actively lost weight. Thus, the daily incorporation of a modest quantity of almonds for 6 mo did not lead to significant changes in body weight. Other small trials have found that when almond nuts are added to the diet, there is no associated weight gain, although total energy intake increased substantially [73,74]. Similarly, almond intervention trials in controlled and free-living conditions have shown no adverse effect on energy balance or body weight [75].

Three well-designed studies with almond-supplemented diets (54–100 g/d) showed significant decreases in TC and LDL-C in hypocholesterolemic [76,77] and normocholesterolemic [78] human subjects. In agreement, the consumption of almond-supplemented diets (60 g/d) decreased TC, LDL-C, and the ratio of LDL-C to HDL-C by 6%, 11.6%, and 9.7%, respectively, in 20 Chinese patients with T2DM [79]. In contrast, body fat and BMI were not increased in patients administered for 4 wk with an almond diet compared with control subjects (Fig. 4). Lovejoy et al. [72] reported that the inclusion of 57 to 113 g of almonds per day had no significant effect on the blood lipid profile of subjects with T2DM compared with a high-fat control group. The same outcome was achieved when the same amount of almonds was incorporated as a part of a low-fat diet.

Jenkins et al. [77] compared two different doses of almonds with a low-fat diet in hyperlipidemic subjects and observed a 14% decrease in plasma oxidized LDL levels after the higher dose (73 g/d). However, Hyson et al. [75] found no improvement in the susceptibility of LDL to an oxidative stress above the baseline level after feeding almonds or almond oil to healthy individuals, although the saturated fatty acid (SFA) intake was lower in the almond diets.

Peanuts and body weight gain

Alper and Mattes [16] investigated the effect of peanut supplementation (89 g) on weight gain in 15 adults with normal weight (provided with 500 kcal/d) under free-feeding, addition, and substitution phases. During the substitution period, no weight gain was observed, but in the free-feeding phase, subjects gained 1 kg during the 8-wk intervention, considerably less than the predicted 3.6 kg from the additional calories provided. Similarly, during the additional period, subjects gained only 0.6 kg, although 1.4 kg had been predicted. Hence, peanut consumption does not lead to a high body weight gain in human subjects.

Coelho et al. [80] evaluated the effects of peanut oil intake on appetite, energy expenditure (EE), body composition, and lipid

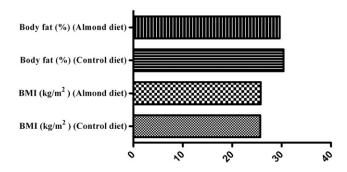


Fig. 4. BMI and body fat levels of patients with type 2 diabetes mellitus administered with an almond nut diet for 4 wk [79]. BMI, body mass index.

profile in lean and overweight adults. The results of this 8-wk trial with 48 adults indicated that energy intake was increased significantly in the overweight but not in the lean participants. A statistically significant body weight gain (median 2.35 kg) was also observed in the overweight subjects, although this corresponded only to 43% of the theoretical weight gain. In overweight subjects, HDL-C increased significantly and LDL-C decreased in the fourth week. Resting EE was 5% greater in the overweight group, but no significant difference was observed in the lean subjects. There were no marked differences of appetite realized over time in the overweight or lean participants.

Walnuts and body weight gain

In a randomized, crossover trial, Sabate et al. [81] found a minimal weight gain in the subjects who ate 28 to 56 g of walnuts daily for 6 mo. Jenkins et al [82] reported that the weight gain associated with walnut consumption was considerably lower than the predicted level, whereas Almario et al. [19] observed no significant change in body weight and the percentage of body fat from walnut consumption. Sabate et al. [52] evaluated a blood cholesterol-lowering diet that provided 20% of energy from walnuts and 31% of energy from fat, of which 6% came from SFAs and 16% from PUFAs. The TC and LDL-C levels were decreased by 12 and 18%, respectively, in the normocholesterolemic subjects administered with walnut-containing diets.

Four of seven well-designed studies on walnuts (40–84 g/d) found a significant decrease in TC and LDL-C compared with the Step I [51], Mediterranean [37,38], and Japanese [39] diets. Two of the studies showed no significant change in the lipid profiles of hyperlipidemic subjects on a walnut intervention diet (64–78 g/d) compared with the low-fat and Step I diets [83,84], suggesting that the beneficial effects of nuts disappeared with high-fat intakes.

In a randomized, crossover, feeding trial, 25 normal to mildly hyperlipidemic adults consumed three isoenergetic diets for 4 wk each—a control diet (no nuts or fish), a walnut diet (42.5 g/ 10.1 mJ), or a fish diet (113 g of salmon, twice per week)—that were analyzed for serum lipids [85]. Serum TC and LDL-C concentrations in adults who followed the walnut diet were lower than in those who followed the control and fish diets. The ratios of TC to HDL-C and LDL-C to HDL-C were significantly lower in those who followed the walnut diet compared with those who followed the control and fish diets. Hence, the inclusion of walnuts in a healthy diet can decrease serum cholesterol concentrations [85].

Fifty-eight subjects were randomized into three treatment arms of different dietary advice: a conventional low-fat control diet, a low- but modified-fat diet higher in eicosapentaenoic and docosahexaenoic acids and PUFAs, and a low-fat plus a diet of walnuts 30 g/d high in α -linolenic acid [44]. The results indicated that body fat did not change during the walnut (30 g/d) intervention period of 6 mo compared with the baseline level (Fig. 5). Moreover, the plasma HDL-C/TC ratio and HDL-C were increased and plasma LDL-C was decreased by 10% in the walnut group compared with the other groups. The effect on lipids was attributed to changes in the PUFA/SFA ratio, which were largely caused by the walnut consumption.

Further, Banel and Hu [86] reviewed 13 studies involving 365 participants who were administered with walnut-containing diets for 4 to 24 wk. The results showed that the walnutcontaining diets produced significantly greater decreases in TC and LDL-C concentrations compared with the control diets. At

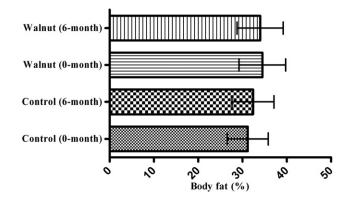


Fig. 5. Body fat levels at baseline and after a 6-mo intervention with walnuts (30 g/ d) in subjects with type 2 diabetes mellitus.

the same time, HDL-C and triacylglycerols were not significantly affected by the walnut diets compared with the control diets. Thus, they concluded that walnut consumption had no adverse effect on body weight. However, long-term trials are necessary to address the effect of walnut consumption on body weight gain.

Pistachios and body weight gain

Pistacia vera L. is a member of the Anacardiaceae family, native to the arid zones of Central and West Asia and distributed throughout the Mediterranean basin. The genus Pistacia contains only 11 species, among which pistachio, cultivated for its edible nuts, is by far the most important economically. In Turkey, the pistachio is grown mainly in Gaziantep [87]. The effect of pistachio consumption on the blood lipids of rats fed with a high-fat diet for 8 wk was analyzed by Alturfan et al. [88]. Pistachio consumption significantly decreased triacylglycerols in the hyperlipidemic group of rats. Hence, pistachio supplementation may improve blood lipids in experimental hyperlipidemia, which may have beneficial applications in the prevention or treatment of obesity. Kay et al. [89] evaluated the effect of two doses of pistachios on the oxidative status of 28 hypercholesterolemic subjects. The results showed that pistachios contributed to the decrease in serum oxidized LDL concentration through a cholesterol-lowering effect. Moreover, Honselman et al. [90] demonstrated that in-shell pistachio nuts decrease the caloric intake compared with shelled nuts.

Mixed nuts and body weight gain

In a review published by Griel and Kris-Etherton [91], 10 of 17 controlled feeding studies with nuts demonstrated a decrease in LDL-C. The predicted average decrease in LDL-C for these 17 studies was -0.23 mmol/L with an observed average decrease of -0.29 mmol/L among the tree nut-rich diets. Since this study, more than 25 clinical studies have been conducted to evaluate the effects of nut consumption on serum lipids and lipoproteins. Although the degree of dietary control has been variable, ranging from being tightly controlled to simply providing dietary advice, the results have been consistent in showing a cholesterollowering effect of regular nut consumption [90,91]. In agreement, Mukuddem-Petersen et al. [42] showed that the consumption of 50 to 100 g of nuts at least five times per week as a part of a heart-healthy diet with a total fat content of 35% in a randomized controlled intervention trial significantly decreased TC and LDL-C. This decrease was not solely from the

changes in fatty acid composition that resulted from the inclusion of the nuts in the diets, but also a result of the other components found in nuts.

Nut intake has been found to decrease the quintiles of BMI and waist circumference. Alcohol ingestion has been inversely related to BMI, whereas alcohol and meat intake has been directly associated with waist circumference. In fully adjusted multivariable models, independent dietary associations of the BMI and the intake of nuts have been inversely related and that of meat and meat products have been directly related. In regard to waist circumference, independent dietary associations with the intake of nuts and vegetables have been inversely related, whereas the intake of meat and meat products has been directly associated. The dietary determinants of adiposity in an elderly Mediterranean population with customarily high nut consumption were examined by Casas-Agustench et al. [92]. The BMI and waist circumference decreased by 0.78 kg/m² and 2.1 cm, respectively, for each 30-g serving of mixed nuts (15 g of walnuts, 7.5 g of almonds, and 7.5 g of hazelnuts) in men and women.

Some dietary intervention studies conducted on different types of nuts have provided substantial evidence that the shortterm consumption of moderate to larger amounts of nuts does not increase body weight [15,93]. Further, none of the well-controlled metabolic-type feeding trials have shown significant changes in body weight when the consumption of the nut diet and the non-nut control diet are compared [15,39,52,94, 95]. The controlled crossover feeding studies [51,95] conducted at Loma Linda University with walnuts, pecans, and almonds showed that the subjects consuming the nuts tended to be hungrier and required more energy intake to maintain their body weights than the nut-free control diets. Further, the inclusion of walnuts or cashew nuts into the diets of 64 human subjects with the metabolic syndrome for an intervention period of 8 wk did not show any body weight gain (Fig. 6) [49].

McManus et al. [27] reported that obese subjects on a prescription of a moderate-fat diet containing several nuts, peanut butter, and olive oil exhibited a more sustained weight loss. In a parallel feeding Prevención con Dieta Mediterránea (PREDIMED) study [96], a Mediterranean diet enriched with 30 g

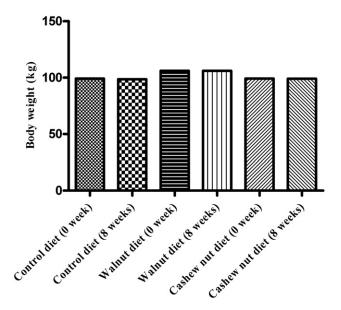


Fig. 6. Body weight level of human subjects with the metabolic syndrome during intervention studies with cashew nut and walnut diets for 8 wk [49].

of raw nuts (15 g of walnuts, 7.5 g of almonds, and 7.5 g of hazelnuts) given daily for 3 mo to older subjects at higher CVD risk resulted in a lower oxidized LDL level (-7.3 U/L) compared with a control diet of a similar SFA content (-2.9 U/L).

Mechanisms of body weight control

There are various mechanistic hypotheses that could explain the biological plausibility of the association between nut consumption and the lack of weight gain, despite a high total energy intake in frequent nut eaters. 1) Although nuts are high in fat, the fat is mostly unsaturated (Table 1). The combination of unsaturated fat and a high protein content found in nuts can lead to an increase in resting EE and diet-induced thermogenesis [98–102]. 2) Nuts may increase satiety, because they are energy dense and a good source of fiber and vegetable proteins, which are known to increase satiety ratings [103–106]. 3) Bes-Rastrollo et al [60] postulated that a high supply of fiber may be a mechanistic explanation of why nuts aid in the prevention of weight gain. 4) Wien et al. [64] showed that the substitution of nuts for carbohydrates improves insulin sensitivity, leading to weight loss. 5) The structure of lipid-storing granules in nuts and their various fiber components and incomplete mastication may cause a low level of fat absorption that could result in the loss of available energy [66,107,108]. 6) In addition, other mechanistic explanations may be related to the several bioactive compounds present in nuts [109].

Among the suggested reasons as to why nut consumption is not associated with an increased BMI in free-living individuals include reverse causation, a higher EE through physical activity or an increased resting metabolic rate, an increased satiety and a corresponding decreased intake of other foods, and an incomplete absorption of energy from the nuts. Reverse causation may explain to some extent the reported inverse relation between nut consumption and BMI found in consumer surveys and baseline data of cohort studies. Obese people may tend to avoid nuts because of their high fat and energy content, whereas lean individuals may have fewer reservations about nut consumption. Dietary compensation seems to be a major reason for the lack of the predicted weight gain in long-term nut-supplemented diets. In a 6-mo almond-supplemented study, 54% to 78% of the extra energy from almonds was displaced by decreases in other foods [67]. Similar observations have been reported in a peanut study of shorter duration [82].

Fecal fat loss because of an incomplete mastication of nuts has resulted in a loss of available energy. Previous work has shown that whole nuts are inefficiently absorbed [107]. Subjects fed

Table 1			
Fat com	osition	of	nuts

Nuts	Total fat (% weight)	SFAs (% total fat)	MUFAs (% total fat)	PUFAs (% total fat)	UFAs/ SFAs
Almond	52	10	68	22	9.0
Brazil nut	66	26	36	38	2.8
Cashew	46	20	62	18	3.9
Hazelnut	63	8	82	10	11.9
Macadamia nut	74	16	82	2	5.4
Peanut	49	15	51	34	5.7
Pecan	68	8	66	26	10.9
Pine nut	61	15	40	45	5.4
Pistachio	48	13	72	15	6.6
Walnut	62	10	24	66	9.0

MUFAs, monounsaturated fatty acids; PUFAs, polyunsaturated fatty acids; SFAs, saturated fatty acids; UFAs, unsaturated fatty acids From the USDARS (2001).⁹⁷ with whole peanuts excreted 17% of the dietary fat in the stool; only 4% to 7% of the dietary fat was excreted when the rats were fed peanut butter [107]. In a well-controlled feeding trial with pecans [95], there was an increased excretion of fats in the stools of subjects (25 g/d) compared with the control diet (6 g/d). This represented 8% and 3% of the dietary fat of the pecan and control diets, respectively [110]. An increased stool fat (4%) also has been noted with a high almond diet [111]. Nevertheless, the losses of fat in the stools of nut eaters combined with the observed food displacement would largely explain the lack of weight gain.

Nuts are rich in unsaturated fatty acids and generally contain substantial amounts of MUFAs (Table 1) [66]; walnuts are especially rich in linoleic acid, α -linolenic acid, and PUFAs. Healthy unsaturated fats in nuts contribute to the beneficial effects of frequent nut intakes observed in epidemiologic studies. In rats, a diet high in unsaturated fats has been shown to lead to a considerable low weight gain and more oxygen consumption than a high-fat diet [112,113]. In humans, a high PUFA/SFA ratio in the diet has been shown to increase resting EE and diet-induced thermogenesis [98,114]. Alper and Mattes [16] reported 11% greater resting EE in 15 subjects after peanut consumption for 19 wk. Peanuts have been shown to produce a strong suppression of hunger and to affect subsequent food intake in a preload study [115].

Nuts are complex food matrices and sources of various bioactive compounds such as tocopherols, phytosterols, and phenolic compounds [15]. Recently, our laboratory has reported that the cashew nut kernels possess appreciable levels of β -carotene (9.57 µg/100 g dry matter (DM)), lutein (30.29 µg/100 g DM), zeaxanthin (0.56 µg/100 g DM), α -tocopherol (0.29 mg/ 100 g DM), γ -tocopherol (1.10 mg/100 g DM), thiamine (1.08 mg/ 100 g DM), stearic acid (4.96 g/100 g DM), oleic acid (21.87 g/100 g DM), and linoleic acid (5.55 g/100 g DM) [116], which produce many potential health benefits in consumers.

Further, in recent years, various phenolic compounds have been identified in edible nuts, including almonds [117–119], Brazil nuts [120], chestnuts [121], hazelnuts [122], peanuts [123, 124], pecans [125], pistachios [126], and walnuts [127]. Moreover, Sang et al. [128] identified the presence of nine different phenolic compounds, including catechins, in the almond nut skins with very strong 2,2-diphenyl-1-picryl-hydrazyl (DPPH) free radical scavenging activity. In our previous work, we also demonstrated the presence of (+)-catechin and (–)-epicatechin with concentrations of 5.70 and 4.46 g/kg DM, respectively, in cashew nut testa [129].

Remarkably, most phenolic antioxidants are located in the testa and more than 50% of them are lost owing to the removal of the testa during processing [29]. This fact, which was rarely taken into consideration in previous feeding trials with nuts, should not be overlooked in future studies. Walnuts are an exception, because they are almost always consumed with skins.

Conclusion

Nuts have been showed to possess many health benefits including antioxidant, cardioprotective, antidiabetic, hypocholesterolemic, and anti-inflammatory properties; hence, frequent nut consumption is recommendable to improve the health status of human beings. However, misconceptions are common regarding the high-fat content of nuts and body weight gain, and tend to affect nut intake. In reality, several epidemiologic research studies and short-term feeding trials have shown that moderate nut consumption does not increase body weight. Although nuts have a high-fat content, most consist of unsaturated fats, which are poorly absorbed and actually induce energy expenditure by thermogenesis. Further, because of the high energy density and protein and fiber content, nuts increase satiety. In addition, the presence of certain bioactive compounds including polyphenols in nuts is assumed to have beneficial roles in body weight control, although this needs scientific validation. Hence, the incorporation of edible nuts, around 30 to 50 g/d, in the typical diet would be advisable to ensure various health benefits without the risk of body weight gain. Nevertheless, except for almonds, peanuts, pistachios, and walnuts, the impact of other nuts on body weight has not been well investigated, and long-term feeding trials in human beings are necessary to provide greater clarity the complexity of the association between nut consumption and body weight gain.

References

- Bes-Rastrollo M, Wedick NM, Martinez-Gonzalez MA, Li TY, Sampson L, Hu FB. Prospective study of nut consumption, long-term weight change, and obesity risk in women. Am J Clin Nutr 2009;89:1913–9.
- [2] Dreher ML, Maher CV, Kearney P. The traditional and emerging role of nuts in healthful diets. Nutr Rev 1996;54:241–5.
- [3] Willett WC, Sacks F, Trichopoulou A. Mediterranean diet pyramid: a cultural model for healthy eating. Am J Clin Nutr 1995;61:1402S–6S.
- [4] Trichopoulou A, Lagiou P, Kuper H, Trichopoulous D. Cancer and Mediterranean dietary traditions. Cancer Epidemiol Biomarkers 2000;9:869–73.
- [5] Trichopoulou A, Costacou T, Bamia C, Trichopoulos D. Adherence to a Mediterranean diet and survival in a Greek population. N Engl J Med 2003;348:2599–608.
- [6] De Lorgeril M, Salen P, Martin JL, Monjaud I, Delaye J, Mamelle N. Mediterranean diet, traditional risk factors, and the rate of cardiovascular complications after myocardial infarction: final report of the Lyon Diet Heart Study. Circulation 1999;99:779–85.
- [7] Martinez-Gonzalez MA, Fernandez-Jarne E, Serrano-Martinez M, Mart A, Martinez JA, Martin-Moreno JM. Mediterranean diet and reduction in the risk of a first acute myocardial infarction: an operational healthy dietary score. Eur J Nutr 2002;41:153–60.
- [8] Lasheras C, Fernandez S, Patterson AM. Mediterranean diet and age with respect to overall survival in institutionalized, non-smoking elderly people. Am J Clin Nutr 2000;71:987–92.
- [9] Knoops KY, de Groot LC, Kromhout D. Mediterranean diet, lifestyle factors, and 10-year mortality in elderly European men and women: the HALE project. JAMA 2004;292:1433–9.
- [10] Fortes C, Forastiere F, Farchi S. The protective effect of the Mediterranean diet on lung cancer. Nutr Cancer 2003;46:30–7.
- [11] Chrysohoou C, Panagiotakos DB, Pitsavos C, Das UN, Stefanadis C. Adherence to the Mediterranean diet attenuates inflammation and coagulation process in healthy adults. The ATTICA Study. J Am Coll Cardiol 2004;44:152–8.
- [12] Kris-Etherton PM, Zhao G, Binkoski AE, Coval SM, Etherton TD. The effects of nuts on coronary heart disease risk. Nutr Rev 2001;59:103–11.
- [13] Albert CM, Gaziano JM, Willett WC, Manson JE. Nut consumption and decreased risk of sudden cardiac death in the Physicians' Health Study. Arch Intern Med 2002;162:1382–7.
- [14] Fraser GE, Sabate J, Beeson WL, Strahan MA. Possible protective effect of nut consumption on risk of coronary heart disease. Arch Intern Med 1992;152:1416–24.
- [15] Kris-Etherton PM, Yu-Poth S, Sabate J, Ratliffe HE, Guixiang Z, Eherton TD. Nuts and their bioactive constituents: effects on serum lipids and other factors that affect disease risk. Am J Clin Nutr 1999;70:504S–11S.
- [16] Alper CM, Mattes RD. Effects of chronic peanut consumption on energy balance and hedonics. Int J Obes Relat Metab Disord 2002;26:1129–37.
- [17] Hu FB, Stampfer MJ, Manson JE. Frequent nut consumption and risk of coronary heart disease in women: prospective cohort study. BMJ 1998;317:1341–5.
- [18] O'Byrne DJ, Knauft DA, Shireman RB. Low fat-monounsaturated rich diets containing high-oleic peanuts improve the serum lipoprotein profiles. Lipids 1997;32:687–95.
- [19] Almario RU, Wonghavaravat V, Wong R, Kasim-Krakas SE. Effects of walnut consumption on plasma fatty acids and lipoproteins in combined hyperlipidemia. Am J Clin Nutr 2001;74:72–9.
- [20] York DA, Rossner S, Caterson I. Prevention Conference VII: Obesity, a worldwide epidemic related to heart disease and stroke: group I: worldwide demographics of obesity. Circulation 2004;110:463–70.
- [21] Martinez JA, Kearney JM, Kafatos A, Paquet S, Martinez-Gonzalez MA. Variables independently associated with self reported obesity in the European Union. Public Health Nutr 1999;2:125–33.

- [22] Fraser GE. Nut consumption, lipids, and risk of coronary event. Clin Cardiol 1999;22:11S–5S.
- [23] Willett WC. Is dietary fat a major determinant of body fat? Am J Clin Nutr 1998;67:556S–62S.
- [24] Bray GA, Popkin BM. Dietary fat intake does affect obesity! Am J Clin Nutr 1998;68:1157–73.
- [25] Nordmann AJ, Nordmann A, Briel M. Effects of low-carbohydrate vs. lowfat diets on weight loss and cardiovascular risk factors. Arch Intern Med 2006;166:285–93.
- [26] Howard BV, Manson JE, Stefanick ML. Low-fat dietary pattern and weight change over 7 years: The women's health initiative dietary modification trial. JAMA 2006;295:39–49.
- [27] McManus K, Antinoro L, Sacks F. A randomized controlled trial of a moderate-fat, low-energy diet compared with a low-fat, low-energy diet for weight loss in overweight adults. Int J Obesity Related Metab Disorders 2001;25:1503–11.
- [28] Pawlak R, Colby S, Herring J. Beliefs, benefits, barriers, attitude, intake and knowledge about peanuts and tree nuts among WIC participants in eastern North Carolina. Nutr Res Pract 2009;3:220–5.
- [29] Blomhoff R, Carlsen MH, Andersen LF, Jacobs DR. Health benefits of nuts: potential role of antioxidants. Br J Nutr 2006;96:52S–60S.
- [30] Reiter RJ, Manchester LC, Tan DX. Melatonin in walnuts: influence on levels of melatonin and total antioxidant capacity of blood. Nutrition 2005;21:920–4.
- [31] Davis L, Stonehouse W, Loots du T, Mukuddem-Petersen J, van der Westhuizen FH, Hanekom SM, et al. The effects of high walnut and cashew nut diets on the antioxidant status of subjects with metabolic syndrome. Eur J Nutr 2007;46:155–64.
- [32] Cominetti C, Bortoli MC, Purgatto E, Ong TP, Moreno FS, Garrido AB, et al. Associations between glutathione peroxidase-1 Pro198Leu polymorphism, selenium status, and DNA damage levels in obese women after consumption of Brazil nuts. Nutrition 2011;27:891–6.
- [33] Durak I, Koksal I, Kacxmaz M, Buyukkocxak S, Cximen BMY, Ozturk HS. Hazelnut supplementation enhances plasma antioxidant potential and lowers plasma cholesterol levels. Clin Chim Acta 1999;284:113–5.
- [34] Kocyigit A, Koylu AA, Keles H. Effects of pistachio nuts consumption on plasma lipid profile and oxidative status in healthy volunteers. Nutr Metab Cardiovasc 2006;16:202–9.
- [35] Garg ML, Blake RJ, Wills RBH, Clayton EH. Macadamia nut consumption modulates favorably risk factors for coronary artery disease in hypercholesterolemic subjects. Lipids 2007;42:583–7.
- [36] Hargrove RL, Etherton TD, Pearson A, Harrison EH, Kris-Etherton PM. Low fat and high monounsaturated fat diets decrease human low density lipoprotein oxidative susceptibility *in vitro*. J Nutr 2001;131: 1758–63.
- [37] Ros E, Nunez I, Perez-Heras A. A walnut diet improves endothelial function in hypercholesterolemic subjects: a randomized crossover trial. Circulation 2004;109:1609–14.
- [38] Zambon D, Sabate J, Munoz S. Substituting walnuts for monounsaturated fat improves the serum lipid profile of hypercholesterolemic men and women: a randomized crossover trial. Ann Intern Med 2000;132:538–46.
- [39] Iwamoto M, Imaizumi K, Sato M. Serum lipid profiles in Japanese women and men during consumption of walnuts. Eur J Clin Nutr 2002;56:629–37.
- [40] Berry EM, Eisenberg S, Friedlander Y, Harats D, Kaufmann NA, Norman Y, et al. Effects of diets rich in monounsaturated fatty acids on plasma lipoproteins: the Jerusalem Nutrition Study. II. Monounsaturated fatty acids vs. carbohydrates. Am J Clin Nutr 1992;56:394–403.
- [41] Foster-Powell K, Holt SH, Brand-Miller JC. International table of glycemic index and glycemic load values. Am J Clin Nutr 2002;76:5–56.
- [42] Mukuddem-Petersen J, Oosthuizen W, Jerling JCJ. A systematic review of the effects of nuts on blood lipid profiles in humans. J Nutr 2005;135:2082–9.
- [43] Natoli S, McCoy P. A review of the evidences: nuts and body weight. Asia Pac | Clin Nutr 2007;16:588–97.
- [44] Tapsell LC, Gillen LJ, Patch CS, Batterham M, Owen A, Bare M, et al. Including walnuts in a low-fat/modified-fat diet improves HDL cholesterol-to-total cholesterol ratios in patients with type 2 diabetes. Diabetes Care 2004;27:2777–83.
- [45] Zhao G, Etherton TD, Martin KR, West SG, Gillies PJ, Kris-Etherton PM. Dietary alpha-linolenic acid reduces inflammatory and lipid cardiovascular risk factors in hypercholesterolemic men and women. J Nutr 2004;134:2991–7.
- [46] Zibacenezhad MJ, Shamsnia SJ, Khorasani M. Walnut consumption in hyperlipidemic patients. Angio 2005;56:581–3.
- [47] Halvorsen BL, Holte K, Myhrstad MC. A systematic screening of total antioxidants in dietary plants. J Nutr 2002;132:461–71.
- [48] Nijveldt RJ, van Nood E, van Hoorn DE, Boelens PG, van Norren K, van Leeuwen PA. Flavonoids: a review of probable mechanisms of action and potential applications. Am J Clin Nutr 2001;74:418–25.
- [49] Mukuddem-Petersen J, Stonehouse W, Jerling JC, Hanekom SM, White Z. Effects of a high walnut and high cashew nut diet on selected markers of the metabolic syndrome: a controlled feeding trial. Br J Nutr 2007;97:1144–53.

- [50] Chisholm A, Auley KM, Mann J, Williams S, Skeaff M. Cholesterol lowering effects of nuts compared with a canola oil enriched cereal of similar fat composition. Nutr Metab Cardiovasc 2005;15:284–92.
- [51] Sabate J, Fraser GE. Nuts: a new protective food against coronary heart disease. Curr Opin Lipidol 1994;5:11–6.
- [52] Sabate J, Fraser GE, Burke K, Knutsen S, Bennett H, Lindseted KD. Effect of walnuts on serum lipid levels and blood pressure in normal men. N Engl J Med 1993;328:603–7.
- [53] Krauss RM, Eckel RH, Howard B. AHA Dietary Guidelines: revision 2000: a statement for healthcare professionals from the Nutrition Committee of the American Heart Association. Circulation 2000;102:2284–99.
- [54] Sabate J. Does nut consumption protect against ischaemic heart disease? Eur J Clin Nutr 1993;47:71S–5S.
- [55] Ferrara LA, Raimondi AS, D'Episcopo L, Guida L, Dello RA, Marotta T. Olive oil and reduced need for antihypertensive medications. Arch Intern Med 2000;160:837–42.
- [56] Hermansen K. Diet, blood pressure and hypertension. Br J Nutr 2000;83:113S–9S.
- [57] Hunter JE. N-3 fatty acids from vegetable oils. Am J Clin Nutr 1990;51:809–14.
- [58] Roche HM, Zampelas A, Knapper JM. Effect of long-term olive oil dietary intervention on postprandial triacylglycerol and factor VII metabolism. Am J Clin Nutr 1998;68:552–60.
- [59] Soriguer FJ, Gonzalez-Romero S, Esteva I. Does the intake of nuts and seeds alter the appearance of menarche? Acta Obstet Gynecol Scand 1995;74:455–61.
- [60] Bes-Rastrollo M, Sabate J, Gomez-Gracia E, Alonso A, Martinez JA, Martinez-Gonzalez MA. Nut consumption and weight gain in a Mediterranean cohort: the SUN Study. Obesity (Silver Spring) 2007;15:107–16.
- [61] Jiang R, Manson JE, Stampfer MJ, Liu S, Willett WC, Hu FB. Nut and peanut butter consumption and risk of type 2 diabetes in women. JAMA 2002;288:2554–60.
- [62] Mackenbach JP, Stirbu I, Roskam AJ, Schaap MM, Menvielle G, Leinsalu M, et al. Socioeconomic inequalities in health in 22 European countries. N Engl J Med 2008;358:2468–81.
- [63] Salas-Salvadó J, Fernández-Ballart J, Ros E, Martínez-González MA, Fitó M, Estruch R, et al. Effect of a Mediterranean diet supplemented with nuts on metabolic syndrome status: one-year results of the PREDIMED randomized trial. Arch Intern Med 2008;168:2449–58.
- [64] Wien MA, Sabate JM, Iklé DN, Cole SE, Kandeel FR. Almonds vs. complex carbohydrates in a weight reduction program. Int J Obes Relat Metab Disord 2003;27:1365–72.
- [65] Martınez-Gonzalez MA, Bes-Rastrollo M. Nut consumption, weight gain and obesity: epidemiological evidence. Nutr Metab Cardiovasc 2011;21:40S–5S.
- [66] Sabate J. Nut consumption and body weight. Am J Clin Nutr 2003;78:6475–50S.
- [67] Fraser GE, Bennett HW, Jaceldo KB, Sabate J. Effect on body weight of a free 76 kilojoule (320 calorie) daily supplement of almonds for six months. J Am Coll Nutr 2002;21:275–83.
- [68] Buzby JC, Pollack SL. Almonds lead increase in tree nut consumption. USDA's Economic Research Service. 2008. Available at: http://www.ers. usda.gov/amberwaves/june08/findings/almonds.htm. Accessed on February, 2012.
- [69] Chen CY, Lapsley K, Blumberg JB. A nutrition and health perspective on almonds. J Sci Food Agric 2006;86:2245–50.
- [70] Chen CY, Blumberg JB. Phytonutrient composition of nuts. Asia Pac J Clin Nutr 2008;17:329–32.
- [71] Jenkins DJ, Kendall CW, Josse AR, Salvatore S, Brighenti F, Augustin LS, et al. Almonds decrease postprandial glycemia, insulinemia, and oxidative damage in healthy individuals. J Nutr 2006;136:2987–92.
- [72] Lovejoy JC, Most MM, Lefevre M, Greenway FL, Rood JC. Effect of diets enriched in almonds on insulin action and serum lipids in adults with normal glucose tolerance or type 2 diabetes. Am J Clin Nutr 2002;76:1000–6.
- [73] Rajaram S, Sabate J. Nuts, body weight and insulin resistance. Br J Nutr 2006;96:S79–86.
- [74] Morgan WA, Clayshulte BJ. Pecans lower low-density lipoprotein cholesterol in people with normal lipid levels. J Am Diet Assoc 2000;100:312–8.
- [75] Hyson DA, Schneeman BO, Davis PA. Almonds and almond oil have similar effects on plasma lipids and LDL oxidation in healthy men and women. J Nutr 2002;132:703–7.
- [76] Spiller GA, Jenkins DA, Bosello O, Gates JE, Cragen LN, Bruce B. Nuts and plasma lipids: an almond-based diet lowers LDLC while preserving HDL-C. J Am Coll Nutr 1998;17:285–90.
- [77] Jenkins DJ, Kendall CW, Marchie A. Dose response of almonds on coronary heart disease risk factors: blood lipids, oxidized low-density lipoproteins, lipoprotein(a), homocysteine, and pulmonary nitric oxide: a randomized, controlled, crossover trial. Circulation 2002;106: 1327–32.
- [78] Sabate J, Haddad E, Tanzman JS, Jambazian P, Rajaram S. Serum lipid response to the graduated enrichment of a Step I diet with almonds: a randomized feeding trial. Am J Clin Nutr 2003;77:1379–84.

- [79] Li SC, Liu YH, Liu JF, Chang WH, Chen CM, Chen CYO. Almond consumption improved glycemic control and lipid profiles in patients with type 2 diabetes mellitus. Metab Clin Exp 2011;60:474–9.
- [80] Coelho SB, Sales RL, Iyer SS, Bressan J, Costa NMB, Lokko P, et al. Effects of peanut oil load on energy expenditure, body composition, lipid profile, and appetite in lean and overweight adults. Nutrition 2006;22:585–92.
- [81] Sabate J, MacIntyre C, Siapco G, Torabian S, Haddad E. Does regular walnut consumption lead to weight gain? Br J Nutr 2005;94:859–64.
- [82] Jenkins DA, Hu FB, Tapsell LC, Josse AR, Kendall CWC. Possible benefit of nuts in type 2 diabetes. J Nutr 2008;138:1752S–6S.
- [83] Chisholm A, Mann J, Skeaff M, Frampton C, Sutherland W, Duncan A, et al. A diet rich in walnuts favorably influences plasma fatty acid profile in moderately hyperlipidaemic subjects. Eur J Clin Nutr 1998;52:12–6.
- [84] Morgan JM, Horton K, Reese D, Carey C, Walker K, Capuzzi DM. Effects of walnut consumption as part of a low-fat, low-cholesterol diet on serum cardiovascular risk factors. Int J Vitam Nutr Res 2002;72:341–7.
- [85] Rajaram S, Haddad EH, Mejia A, Sabate J. Walnuts and fatty fish influence different serum lipid fractions in normal to mildly hyperlipidemic individuals: a randomized controlled study. Am J Clin Nutr 2009;89: 1657S–63S.
- [86] Banel DK, Hu FB. Effects of walnut consumption on blood lipids and other cardiovascular risk factors: a meta-analysis and systematic review. Am J Clin Nutr 2009;90:56–63.
- [87] Gentile C, Tesoriere L, Butera D, Fazzari M, Monastero M, Allegra M, et al. Antioxidant activity of Sicilian pistachio (*Pistacia vera L var. Bronte*) nut extract and its bioactive components. J Agric Food Chem 2007;55:643–8.
- [88] Alturfan AA, Emekli-Alturfan E, Uslu E. Consumption of pistachio nuts beneficially affected blood lipids and total antioxidant activity in rats fed a high-cholesterol diet. Folia Biologica 2009;55:132–6.
- [89] Kay CD, Gebauer SK, West SG, Kris-Etherton PM. Pistachios increase serum antioxidants and lower serum oxidized-LDL in hypercholesterolemic adults. J Nutr 2010;140:1093–8.
- [90] Honselman CS, Painter JE, Kennedy-Hagan KJ, Halvorson A, Rhodes K, Brooks TL, et al. In-shell pistachio nuts reduce caloric intake compared to shelled nuts. Appetite 2011;57:414–7.
- [91] Griel AE, Kris-Etherton PM. Tree nuts and the lipid profile: a review of clinical studies. Br J Nutr 2006;96:68S–78S.
- [92] Casas-Agustench P, Lopez-Uriarte P, Bullo M, Ros E, Cabre-Vila JJ, Salas-Salvado J. Effects of one serving of mixed nuts on serum lipids, insulin resistance and inflammatory markers in patients with the metabolic syndrome. Nutr Metab Cardiovasc 2011;21:126–35.
- [93] Sabate J, Radak T, Brown J. The role of nuts in cardiovascular disease prevention. In: Wildman REC, editor. Handbook of nutraceuticals and functional foods. Boca Raton, FL: CRC Press; 2001. p. 477–95.
- [94] Curb J, Wergowske G, Dobbs JC, Abbott RD, Huang B. Serum lipid effects of high-monounsaturated fat diet based on macadamia nuts. Arch Intern Med 2000;160:1154–8.
- [95] Rajaram S, Burke K, Connell B, Myint T, Sabate J. Monounsaturated fatty acid-rich pecan enriched diet favorably alters the serum lipid profile of healthy men and women. J Nutr 2001;131:2275–9.
- [96] Fito M, Guxens M, Corella D, Saez G, Estruch R, De la Torre R, et al. Effect of a traditional Mediterranean diet on lipoprotein oxidation. A randomized, controlled trial. Arch Intern Med 2007;167:1195–203.
- [97] US Department of Agriculture, Agricultural Research Service. 2001. USDA Nutrient Database for Standard Reference, Release 14. Available at: http:// www.nal.usda.gov/fnic. Accessed on February 2012.
- [98] Swaminathan R, King RF, Holmfield J, Siwek RA, Baker M, Wales JK. Thermic effect of feeding carbohydrate, fat, protein and mixed meal in lean and obese subjects. Am J Clin Nutr 1985;42:177–81.
- [99] Lichtenbelt WDM, Mensink RP, Westerterp KR. The effect of fat composition of the diet on energy metabolism. Z Ernahrungswiss 1997;36:303–5.
- [100] St-Onge MP, Bourque C, Jones PJ, Ross R, Parsons WE. Medium-versus long-chain triglycerides for 27 days increases fat oxidation and energy expenditure without resulting in changes in body composition in overweight women. Int J Obes Relat Metab Disord 2003;27:95–102.
- [101] St-Onge MP, Ross R, Parson WD, Jones PJ. Medium-chain triglycerides increase energy expenditure and decrease adiposity in overweight men. Obes Res 2003;11:395–402.
- [102] Bray GA, Lovejoy JC, Smith SR. The influence of different fats and fatty acids on obesity, insulin resistance and inflammation. J Nutr 2002;132:2488–91.
- [103] Burton-Freeman B. Dietary fiber and energy regulation. J Nutr 2000;130:2725–55.

- [104] Holt SH, Miller JC, Petocz P, Farmakalidis E. A satiety index of common foods. Eur J Clin Nutr 1995;49:675–90.
- [105] Astrup A. The satiating power of protein—a key to obesity prevention? Am J Clin Nutr 2005;82:1–2.
- [106] Hu FB. Protein, body weight, and cardiovascular health. Am J Clin Nutr 2005;82:242S-7S.
- [107] Levine AS, Silvis SE. Absorption of whole peanuts, peanut oil, and peanut butter. N Engl J Med 1980;303:917–8.
- [108] Garcia-Lorda S, Megias Rangil I, Salas-Salvado J. Nut consumption, body weight and insulin resistance. Eur J Clin Nutr 2003;57:8S–11S.
- [109] Maguire LS, O'Sullivan SM, Galvin K, O'Connor TP, O'Brien NM. Fatty acid profile, tocopherol, squalene and phytosterol content of walnuts, almonds, peanuts, hazelnuts and the macadamia nut. Int J Food Sci Nutr 2004;55:171–8.
- [110] Haddad E, Sabate J. Effect of pecan consumption on stool fat. FASEB J 2000;14:A294-6.
- [111] Zemaitis J, Sabate J. Effect of almond consumption on stool weight and stool fat. FASEB J 2001;15:A602–10.
- [112] Shimomura Y, Tamura T, Suzuki M. Less body fat accumulation in rats fed a safflower oil diet than in rats fed a beef tallow diet. J Nutr 1990;120:1291–6.
- [113] Loh MY, Flatt WP, Martin RJ, Hausman DB. Dietary fat type and level influence adiposity development in obese but not lean Zucker rats. Proc Soc Exp Biol Med 1998;218:38–44.
- [114] Jones PJH, Ridgen JE, Phang T, Birmingham CL. Influence of dietary fat polyunsaturated to saturated ratio on energy substrate utilization in obesity. Metabolism 1991;41:396–401.
- [115] Kirkmeyer SV, Mattes RD. Effects of food attributes on hunger and food intake. Int J Obes Relat Metab Disord 2000;24:1167–75.
- [116] Trox J, Vadivel V, Vetter W, Stuetz W, Scherbaum V, Gola U, et al. Bioactive compounds in cashew nut (*Anacardium occidentale* L.) kernels: effect of different shelling methods. J Agric Food Chem 2010;58:5341–6.
- [117] Milbury PE, Chen CY, Dolnikowski GG, Blumberg JB. Determination of flavonoids and phenolics and their distribution in almonds. J Agric Food Chem 2006;54:5027–33.
- [118] Chen CY, Milbury PE, Lapsley K, Blumberg JB. Flavonoids from almond skins are bioavailable and act synergistically with vitamins C and E to enhance hamster and human LDL resistance to oxidation. J Nutr 2005;135:1366–73.
- [119] Bartolomé B, Monagas M, Garrido I, Gómez-Cordovés C, Martín-Álvarez PJ, Lebrón-Aguilar R, et al. Almond (*Prunus dulcis* [Mill.] D.A. Webb) polyphenols: From chemical characterization to targeted analysis of phenolic metabolites in humans. Arch Biochem Biophys 2010;501:124–33.
- [120] John JA, Shahidi F. Phenolic compounds and antioxidant activity of Brazil nut (Bertholletia excelsa). J Funct Food 2010;2:196–209.
- [121] Gonçalves B, Borges O, Costa HS, Bennett R, Santos M, Silva AP. Metabolite composition of chestnut (*Castanea sativa* Mill.) upon cooking: proximate analysis, fibre, organic acids and phenolics. Food Chem 2010;122:154–60.
- [122] Jakopic J, Petkovsek MM, Likozar A, Solar A, Stampar F, Veberic R. HPLC-MS identification of phenols in hazelnut (*Corylus avellana* L.) kernels. Food Chem 2011;124:1100–6.
- [123] Lou H, Yuan H, Ma B, Ren D, Ji M, Oka S. Polyphenols from peanut skins and their free radical-scavenging effects. Phytochemistry 2004;65: 2391–9.
- [124] Francisco ML, Resurreccion AVA. Development of a reversed-phase high performance liquid chromatography (RP-HPLC) procedure for the simultaneous determination of phenolic compounds in peanut skin extracts. Food Chem 2009;117:356–63.
- [125] Villarreal-Lozoya JE, Lombardini L, Cisneros-Zevallos L. Phytochemical constituents and antioxidant capacity of different pecan (*Carya illinoinensis* [Wangenh.] K. Koch) cultivars. Food Chem 2007;102:1241–9.
- [126] Tomaino A, Martorana M, Arcoraci T, Monteleone D, Giovinazzo C, Saija A. Antioxidant activity and phenolic profile of pistachio (*Pistacia vera* L, variety Bronte) seeds and skins. Biochimie 2010;55:1–8.
- [127] Zhang Z, Liao L, Moore J, Wu T, Wang Z. Antioxidant phenolic compounds from walnut kernels (*Juglans regia* L.). Food Chem 2009;113:160–5.
- [128] Sang S, Lapsley K, Jeong WS, Lachance PA, Ho CT, Rosen RT. Antioxidative phenolic compounds isolated from almond skins (*Prunus amygdalus* Batsch). J Agric Food Chem 2002;50:2459–63.
- [129] Trox J, Vadivel V, Vetter W, Stuetz W, Kammerer DR, Carle R, et al. Catechin and epicatechin in testa and their association with bioactive compounds in kernels of cashew nut (*Anacardium occidentale* L.). Food Chem 2011;128:1094–9.